



**April, 2016** 

Assessment of Operate-Maintain-Transfer (OMT) and Toll Collection Market for Road Projects in India

# ÷.,

#### About CRISIL Limited

CRISIL is a global analytical company providing ratings, research, and risk and policy advisory services. We are India's leading ratings agency. We are also the foremost provider of high-end research to the world's largest banks and leading corporations.

#### About CRISIL Research

CRISIL Research is India's largest independent integrated research house. We provide insights, opinion and analysis on the Indian economy, industry, capital markets and companies. We also conduct training programs to financial sector professionals on a wide array of technical issues. We are India's most credible provider of economy and industry research. Our industry research covers 86 sectors and is known for its rich insights and perspectives. Our analysis is supported by inputs from our network of more than 5,000 primary sources, including industry experts, industry associations and trade channels. We play a key role in India's fixed income markets. We are the largest provider of valuation of fixed income securities to the mutual fund, insurance and banking industries in the country. We are also the sole provider of debt and hybrid indices to India's mutual fund and life insurance industries. We pioneered independent equity research in India, and are today the country's largest independent equity research house. Our defining trait is the ability to convert information and data into expert judgements and forecasts with complete objectivity. We leverage our deep understanding of the macro-economy and our extensive sector coverage to provide unique insights on micro-macro and cross-sectoral linkages. Our talent pool comprises economists, sector experts, company analysts and information management specialists.

#### **CRISIL Privacy**

CRISIL respects your privacy. We use your contact information, such as your name, address, and email id, to fulfil your request and service your account and to provide you with additional information from CRISIL and other parts of McGraw Hill Financial you may find of interest.

For further information, or to let us know your preferences with respect to receiving marketing materials, please visit www.crisil.com/privacy. You can view McGraw Hill Financial's Customer Privacy Policy at http://www.mhfi.com/privacy.

#### Last updated: August, 2014

#### Disclaimer

CRISIL Research, a division of CRISIL Limited (CRISIL), has taken due care and caution in preparing this Report based on the information obtained by CRISIL from sources which it considers reliable (Data). However, CRISIL does not guarantee the accuracy, adequacy or completeness of the Data / Report and is not responsible for any errors or omissions or for the results obtained from the use of Data / Report. This Report is not a recommendation to invest / disinvest in any company covered in the Report. CRISIL especially states that it has no financial liability whatsoever to the subscribers / users / transmitters / distributors of this Report. CRISIL Research operates independently of, and does not have access to information obtained by CRISIL's Ratings Division / CRISIL Risk and Infrastructure Solutions Limited (CRIS), which may, in their regular operations, obtain information of a confidential nature. The views expressed in this Report are that of CRISIL Research and not of CRISIL's Ratings Division / CRIS. No part of this Report may be published / reproduced in any form without CRISIL's prior written approval.



# CONTENTS

1.	. OVERVIEW- MACRO ECONOMY AND INFRASTRUCTURE IN INDIA	1
	A) Review of GDP growth in India	1
	B) Review of industrial production/ manufacturing growth	4
	C) Review of population and consumption growth in last decade	5
	D) Overview of infrastructure sector in India	6
	E) Key snippets	9
2	. REVIEW OF ROAD INFRASTRUCTURE IN INDIA	10
	A) Overview of India's road sector	
	B) Review of National Highways in India	
	C) Current status and overview of NHDP	
	D) Outlook on investments in national highways	
	E) Overview of national highways funding	
	F) Review and outlook of state roads in India	
	G) Review and outlook of rural roads in India	
	H) Key snippets	33
2	. INSTITUTIONAL AND POLICY FRAMEWORK FOR ROADS AND HIGHWAYS IN INDIA	31
5.	A) Institutional framework for roads at central and state levels	
	B) Policy framework – Central level	
	C) Overview of private-public partnership framework and models in operation	
	D) Key parameters of new MCA and bidding process	
	E) Overview of new Tolling Policy (2011)	
	F) Financial incentives for road developers	
	G) Key snippets	
	. KEY TRENDS IN OMT BUSINESS MODEL	50
4.	A) Overview of OMT business model	
	<ul><li>A) Overview of OMT business model and list of key projects bid for</li></ul>	
	C) Outlook for OMT Model for NHAI and key states	
_		
5.	. KEY TRENDS IN TOLL BUSINESS MODEL	
	A) Overview of Tolling Business Model	
	B) Key trends in toll business model	
	C) List of key toll projects by NHAI, state highways/ road development corporations	
	D) Outlook for toll collection model for NHAI and key states	94
6.	. COMPETITIVE ASSESSMENT	
	A) Key players in the OMT market	97



B) Key players in Tolling market	108
C) Comparative assessment summary	119
D) Qualitative assessment of competitive landscape in OMT and toll market	121
7. OUTLOOK ON OMT / TOLL MARKET	123
A) Overall OMT / Toll Market	123
8. OUTLOOK ON OMT / TOLL MARKET FROM NHAI	127
A) Review and outlook of NHDP phases relevant for toll and OMT projects	127
B) Outlook of toll and OMT market	129
9. OUTLOOK ON OMT / TOLL MARKET FROM STATE HIGHWAYS	
A) Outlook of OMT market opportunity from key states	
B) Outlook of Toll Market Opportunity from key states	138
10. OUTLOOK ON OMT / TOLL MARKET FROM BOT OPERATORS FOR NATIONAL H (INDIRECT)	
A) Drivers for indirect OMT/ Toll market from BOT (toll)	
B) Market for OMT/Toll players	
GLOSSARY OF AUTHORITY NAMES	151



# 1. OVERVIEW - MACRO ECONOMY AND INFRASTRUCTURE IN INDIA

# A) Review of GDP growth in India

Old series (2004-05 prices)

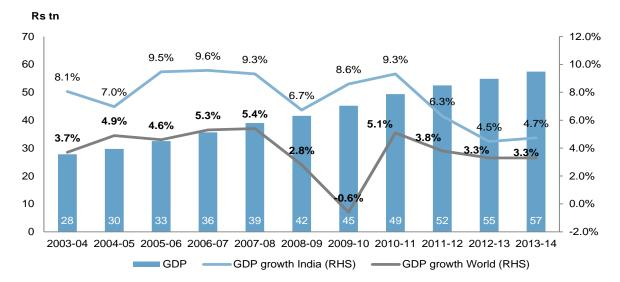
### Moderate economic growth till 2013-14

GDP is an important economic variable that is used to gauge the health of a country's economy. From 2003-04 to 2013-14, real GDP of India increased at a CAGR of 7.5% to Rs 57 trillion in 2013-14 from Rs 28 trillion in 2003-04. The services sector continued to be the largest contributor to the country's GDP at 60% in 2013-14, while the share of agriculture & allied services and industry was 14% and 26%, respectively.

The economy exhibited a muted GDP growth in 2008-09 primarily because of the global economic slowdown. However, the economic growth revived in 2010-11 backed by strong growth in primary as well as secondary sectors.

India's GDP growth hit a decadal low in 2012-13, at 4.5% on account of poor performance of manufacturing, agriculture and services sectors. The performance stabilized at those levels in 2013-14 with a miniscule uptick to clock 4.7%.

- The agriculture sector grew at a faster rate of about 4.0% in 2013-14 compared to 1.4% in the previous year due to better monsoons.
- Services sector continued its stable performance with 6.5% growth in 2013-14 as against 6.2% in the previous fiscal.



#### **Real GDP growth in India**

Note: World GDP growth calculation is based on calendar year while that of India is on the basis of financial year **Source: Central Statistical Organisation, CRISIL Research** 

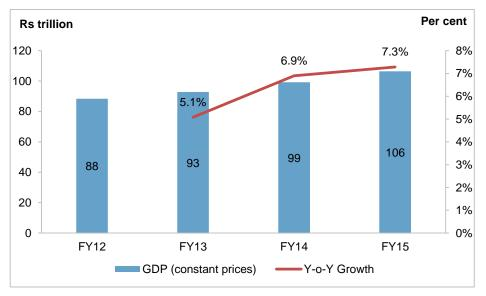


World GDP growth averaged 3.5% for the past five years and increased by about 3.3% in 2013-14. The growth was largely led by emerging markets and developing economies, which grew at 4.7% in 2013. India's GDP growth has outpaced the growth of world GDP primarily driven by strong domestic demand and better investment climate.

### New series (2011-12 prices)

# Upward trend observed in 2014-15

The Indian government adopted a new base price (2011-12 prices) for calculating GDP. Based on the new base price, India's total GDP shot up from Rs 88 trillion in 2011-12 to Rs 106 trillion in 2014-15 showing a CAGR of 6.4%. In 2014-15, India's GDP grew by 7.3% which was significantly higher than the world average of 3.3%.



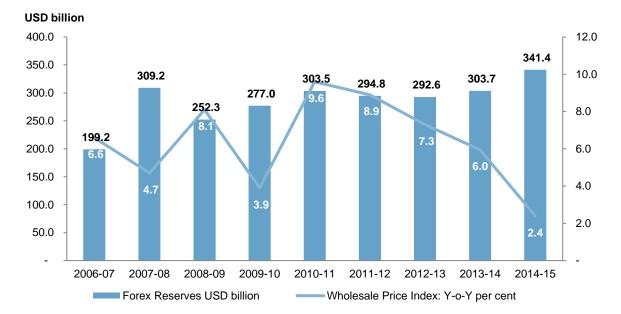
India's GDP (based on 2011-12 prices)



Growth has picked up pace in the first half of FY16, on the back of green shoots in manufacturing, modest recovery in consumption and support from government spending. GDP growth at 7.4% year-on-year in Q2 FY16 was higher than 7.0% in Q1 FY16. Investment growth picked up by 200 basis points while private consumption growth moderated to 6.8% as rural demand remained muted. Net-exports (exports minus imports) continued to be a drag on growth in the second quarter, albeit both exports and imports declined at a slower pace. On the supply side, as expected, agriculture growth was below trend at 2.2% while the non-agriculture sector's growth rose by 8.1%.

The Indian economy is expected to grow at 8.1% in fiscal 2017, if supported by a normal monsoon. CRISIL Research expects agriculture to grow at an above-trend 4% and non-agriculture growth to pick up by 40 basis points (bps) over the previous fiscal. Among emerging markets, India will remain in a sweet spot as the number of factors favourable for growth mount.





#### Forex Reserves and WPI in India

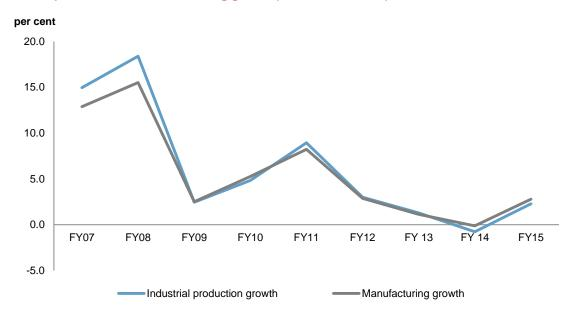
Source: RBI, Ministry of Commerce and Industry, CRISIL Research

India's forex reserves expanded to USD 341.4 billion in 2014-15 from USD 199.2 billion in 2006-07, registering a CAGR of about 7.0%. WPI inflation, after remaining persistently high during 2010-11 and 2011-12, has shown signs of moderation since December 2011 and stands at 2.4% for 2014-15. Inflation cooled down significantly in 2014-15 aided by depressed commodity prices and low crude prices.

# B) Review of industrial production/ manufacturing growth

#### Industrial production growth remained tepid in the past five years

Industrial production and manufacturing growth have fluctuated over the past five years. Industrial production and manufacturing growth increased in FY11 but subsequently declined; in FY14, it actually contracted over the previous year. Growth in industrial production in 2006-07 was backed by healthy growth in the capital goods (around 18%), consumer goods (around 18%) and manufacturing sectors (around 15%) in the same year. However, growth declined significantly in 2008-09 to just about 2.5% primarily due to slower growth in the mining and manufacturing sectors and in non-durable consumer goods, which showed a decline of about 5%. Industrial production turned negative in 2013-14 majorly due to de-growth in mining and quarrying. Also, manufacturing growth slowed down drastically on account of unfavourable economic conditions and weak external demand. Industrial production and manufacturing growth registered in 2013-14 was negative 0.11%. Industrial growth recovered in FY15 to reach 2.8%.



#### Industrial production and manufacturing growth (2006-07 to 2014-15)

Source: MoSPI, CRISIL Research

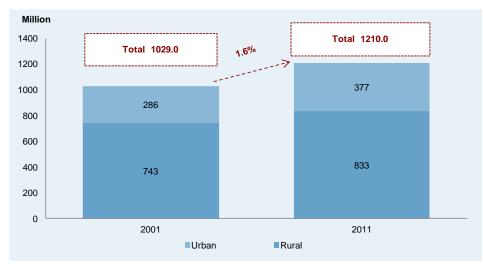


# C) Review of population and consumption growth in last decade

# Population on the rise; urbanisation has increased to 31%

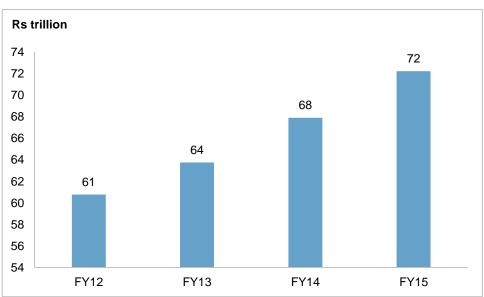
The population of India as of 2011 is 1.2 billion. The population registered an annual growth of 1.6% from 2001 to 2011 and decadal growth of about 18%. Urban population as of 2011 was 377 million marking an annual growth of 2.8%; rural population stood at 833 million, growing annually at 1.1% rate. Urbanisation levels have risen from 28% in 2001 to about 31% in 2011.

**Decadal population growth** 



Source: Census, CRISIL Research

Consumption expenditure in India (based on 2011-12 prices) grew to Rs 72 trillion in 2014-15 from Rs 64 trillion in 2012-13, registering a compounded annual growth rate of about 4.0%.



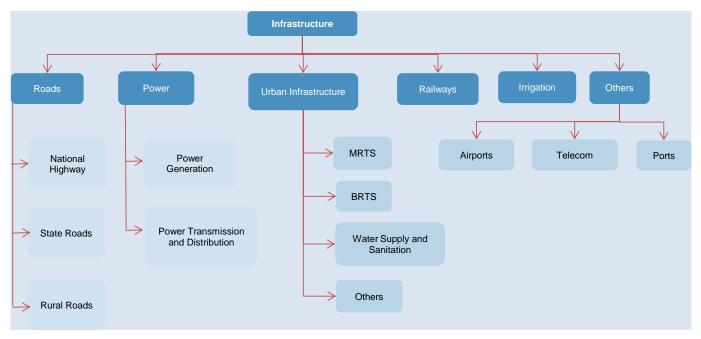
Consumption expenditure growth (new series)

Source: CSO, CRISIL Research

# D) Overview of infrastructure sector in India

# Infrastructure investments in 12<sup>th</sup> five year plan (2012-17) increased to Rs ~31 trillion

Major infrastructure development requires substantial capital investment. The policies of the Indian government seek to encourage investments in domestic infrastructure from both local and foreign private players. FDI inflows in construction (infrastructure) activities from April 2000 to September 2015 stood at USD 4,423.46 million according to the Department of Industrial Policy and Promotion (DIPP). The Indian Government has introduced significant policy reforms to augment FDI inflows, to further boost investments and enhance infrastructure. The infrastructure industry includes roads, power, railways, urban infrastructure, irrigation and others. Power and road sectors are the key contributors to overall investments in the infrastructure industry.

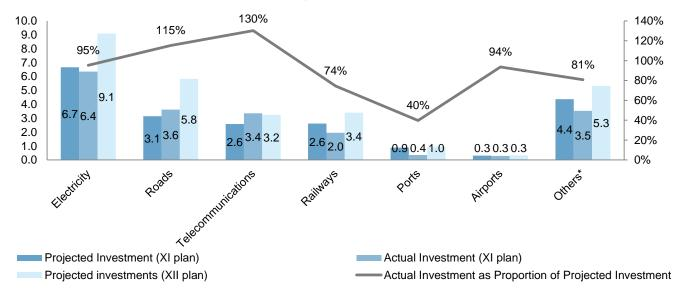


Source: CRISIL Research

In the Eleventh Five-Year Plan (i.e.,2007-08 to 2011-12), actual investments in the infrastructure sector reached Rs 19.5 trillion as against budgeted investment of Rs 20.6 trillion (95% achievement level). The key drivers were increased focus of central government on improving infrastructure; several programmes were undertaken by the government with this view.

According to the second report of the High Level Committee on Financing Infrastructure, the construction spend on infrastructure projects is expected to amount to Rs 30.93 trillion over 2012-17 from Rs 10.3 trillion (likely investments till 2013-14), with 39% contribution by the private sector and 61% by the central and state governments. Within infrastructure, power and roads are estimated to be the largest contributors, followed by railways, telecommunication and irrigation.





#### Construction spends (Rs trillion) in infrastructure segment (Eleventh and Twelfth Five-Year Plans)

\*Others include irrigation, water supply and sanitation, storage, oil and gas pipelines

#### Source: High-level Committee on Financing Infrastructure (Second Report, June 2014), CRISIL Research

<u>Electricity</u>: Electricity investments in the Eleventh Five-Year Plan were Rs 6.4 trillion (95% of the budget estimates), lower than the budgeted estimate of Rs 6.7 trillion. The growth in investments was led by huge latent demand for power in the country and significant capacity additions by both private and public sector entities. Electricity investments are the highest among overall investments and stood at about 32% of the total investments. In the Twelfth Five-Year Plan, investments are expected to increase to Rs 9.1 trillion as against Rs 6.4 trillion (43% increase).

<u>Roads:</u> Investments in roads in the Eleventh Five-Year Plan were Rs 3.6 trillion (115% of the budget estimates) as against the envisaged investment of Rs 3.1 trillion. Roads investment accounted for about 19% of overall infrastructure investments in the same period. It was largely driven by the government's thrust on the sector – encouragement of PPP, speedy implementation of NHDP and recent changes in the policy environment. The continued thrust on improving rural and state road network by the various state governments has supported this growth. Investments in roads is expected to increase to Rs 5.8 trillion in the Twelfthe Five-Year Plan as against Rs 3.1 trillion (actual) in the Eleventh Five-Year Plan (61% increase).

<u>Railways:</u> Investments in railways in the Eleventh Five-Year Plan amounted to Rs 2.0 trillion (74% of the budget estimates), well below the budgeted estimate of Rs 2.6 trillion, accounting for about 10% of overall investments. The investments were led by the government's effort to implement its rail connectivity expansion plans and also due to increased momentum in Mass Rapid Transit System(MRTS) projects. Railway investments were about 12% of overall investments. In the Twelfth Five-Year Plan, the investments are expected to increase to Rs 3.4 trillion as against Rs 2.0 trillion in the Eleventh Plan (~75% increase).



<u>Telecommunications</u>: Investments in telecommunications in the past five years were Rs 3.4 trillion (130% of the budget estimates) as against the envisaged investment of about Rs 2.6 trillion and accounted for about 17% of the overall infrastructure investments. Significant investments have been undertaken in passive infrastructure. Going forward, the investments are expected to decline to Rs 3.2 trillion in the next five years as against Rs 3.4 trillion in the Eleventh Five-Year Plan (4% decrease).

<u>Ports:</u> The ports sector has achieved an investment of Rs 0.4 trillion (40% of the budget estimate) while the budgeted investment was Rs 0.9 trillion and accounted for about 9% of the overall investment in the past five years. The sector has witnessed a multi-fold increase in investment led by significant private sector investment in non-major port expansion. The investment in the sector is expected to increase over the next five years to Rs 1.0 trillion in comparison to Rs 0.4 trillion in the past five years (173% increase, however, on a small base).

<u>Others:</u> Other sectors include irrigation, water supply and sanitation, oil and gas pipelines, which achieved an investment of about Rs 3.5 trillion (81% of the budget estimates). The irrigation sector is largely dependent on government initiatives and being a social sector has limited private sector participation. However, the need to improve water supply and sanitation facilities in urban and rural areas will drive investments in this space led by various government initiatives. Investments in oil and gas were largely led by the sustained efforts of the government to encourage upstream investments through its New Exploration Licensing Policy (NELP). Moreover, the increasing need for natural gas infrastructure, including the development of gas grid and expansion of the coverage of city gas distribution has resulted in significant investments. In the next five years, investments are expected to increase to Rs 5.3 trillion from the current level of Rs 3.5 trillion in these sectors (51% increase).

The infrastructure sector is driven primarily by the government's initiatives for creation of essential facilities. In lieu of this, the government has undertaken some programmes for integrated development, improvement, maintenance and growth of infrastructure in urban and rural areas. These include the following.

Sector	Programmes
Roads and Highways	National Highway Development Programme (NHDP)
Roads and Highways	Pradhan Mantri Gram Sadak Yojana (PMGSY)
Power	Accelerated Power Development and Reform Program (APDRP)
Power	Ultra Mega Power Plants (UMPP)
Power	Ultra Mega Power Transmission Project (UMTP)
Oil and Gas	New Exploration and licensing policy (NELP)
Urban Infrastructure	Jawaharlal Nehru National Urban Renewal Mission (JNNURM)
Ports	National Maritime Development Programme (NMDP)
Water supply and sanitation	Command Area Development and Water Management Programme (CADWM)
Irrigation	Accelerated Irrigation Benefit Programme (AIBP)

#### Government programmes that drive infrastructure investments

Source: CRISIL Research



# E) Key snippets

- India's GDP (based on 2004-05 prices) witnessed a healthy growth of about 7.6% in the last decade and increased to Rs 57 trillion in 2013-14. The growth was primarily driven by the services sector, which grew at 9.1% in this period.
- Overall GDP growth (based on 2004-05 prices) fell to a decadal low of 4.5% in 2012-13, mainly attributable to weakening industrial growth, tight monetary policy through most of 2011-12, and continued uncertainty in the global economy.
- India's total GDP (based on 2011-12 prices) shot up from Rs 88 trillion in 2011-12 to Rs 106 trillion in 2014-15 showing a CAGR of 6.4%. In 2014-15, India's GDP grew by 7.3% which was significantly higher than the world average of 3.3%.
- Growth has picked up pace in the first half of FY16, on the back of green shoots in manufacturing, modest recovery in consumption and support from government spending. GDP growth at 7.4% year-on-year in Q2 FY16 was higher than 7.0% in Q1 FY16.
- Investment growth also picked up by 200 basis points while private consumption growth moderated to 6.8% as rural demand remained muted.
- The Indian economy is expected to grow at 8.1% in fiscal 2017, if supported by a normal monsoon. CRISIL Research expects agriculture to grow at an above-trend 4% and non-agriculture growth to pick up by 40 basis points (bps) over the previous fiscal.
- Envisaged infrastructure investments in the Twelfth Five-Year Plan have increased by ~50% over the past five-year plan with investments chiefly in electricity, roads, and railways, the key growth sectors. Also in the Eleventh Five-Year Plan, an achievement level of 95% was attained (with roads and telecommunication investments exceeding the target).

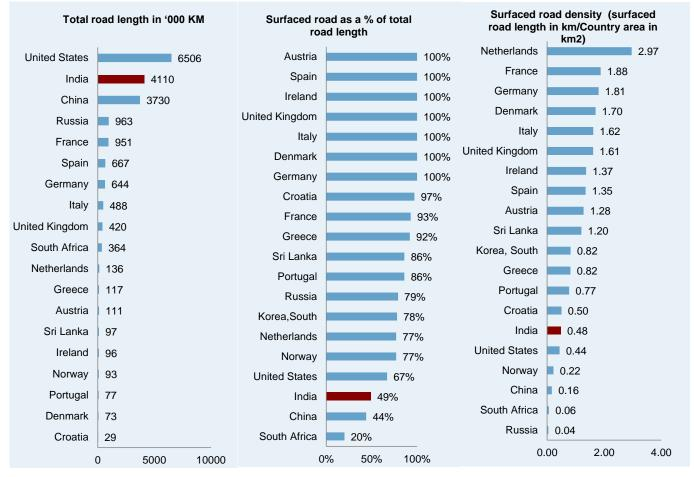


# 2. REVIEW OF ROAD INFRASTRUCTURE IN INDIA

#### A) Overview of India's road sector

#### Second-largest road network in the world

India has the second-largest road network in the world, aggregating 5.2 million km as of November 2015; however, the quality of roads is subpar with only half of India's road network being surfaced.



#### **Global comparison of road infrastructure**

Source: World Road Statistics (2008), CRISIL Research

Roads constitute the most common mode of transportation and account for about 85% of passenger traffic and around 60% of freight traffic in the country.

In India, the national highways, with a length of around 1,00,000 km, constitute a mere 2% of the road network but carry about 40% of total road traffic. State roads and major district roads, which form the secondary road system, carry 60% of traffic and account for 98% of road length.



In decreasing order of volume of traffic movement, the road network in India can be divided into three: National highways, state highways, and other roads.

Road network	Length (km)	Percentage Length	of total Traffic	Coordinating agency	Connectivity to
National highway	100,475	2	40.0	MoRTH, BRO	Union capital, state capitals, major ports, foreign highways
State highway	148,256	3		State PWDs	Major centres within the states, national highways
Other roads	4,983,579	95	60.0	State PWDs & MoRD	Major and other district roads, Rural Roads - Production Centres, Markets, Highways, Railway stations
Total	5,232,310	100.0	100.0		

#### Road network in India as of November 2015

Source: CRISIL Research

# **B)** Review of National Highways in India

#### Investments in National Highways increased at 4.6% CAGR over the past four years

#### Summary: Review of national highways

	2010-11	2011-12	2012-13	2013-14	2014-15
Year-wise estimated investment (Rs billion)	160	211	294	209	191
Year-wise break-up of total length awarded (KM) by NHAI and MoRTH	5,032	2,662	2,198	2,164	7,038
Total length constructed/ upgraded (KM) by NHAI	1,784	2,207	2,481	1,628	1,576

\*Note: numbers do not include terminated projects

Source: CRISIL Research

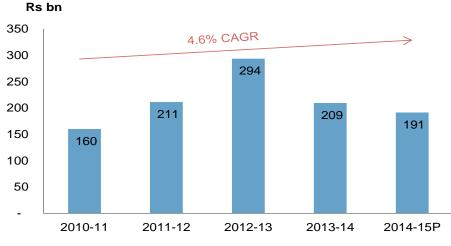
The overall length of highways completed under the National Highway Development Programme (NHDP) has increased from around 500 km in 2001-02 to 23,327 km (as of January 31, 2016). However, overall implementation levels have fallen from 1,784 km in 2010-11 to 1,576 km in 2014-15.

#### **Investment review: National Highways**

Investments in national highways have registered a CAGR of about 4.6% and increased to Rs 191 billion in 2014-15 from Rs 160 billion in 2010-11. Investment peaked in 2012-13 to Rs 294 billion and then declined in the next two fiscals.

# ÷.

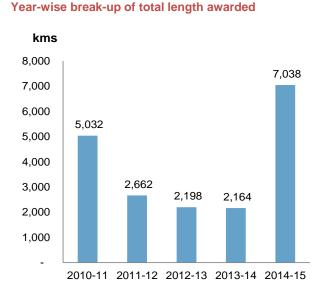
#### Year-wise investments in national highways



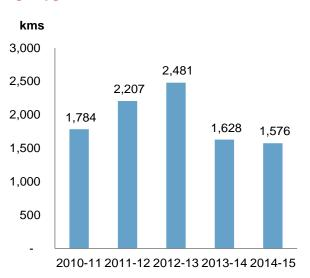
Source: CRISIL Research

# Review of length awarded and upgraded/ constructed: National Highways

Awarding of national highway projects slowed significantly from 5,032 km in 2010-11 to about 1,115 km in 2012-13, impacted by the weak financial position of players, delays in project clearances and low estimated traffic density for many stretches on offer. The pace of projects picked up in 2012-13, as the total length awarded grew from 1,115 km in that fiscal to 3,091 km in 2014-15, recording a CAGR of 66%. The length constructed/ upgraded decreased to 1,576 km in 2014-15 from 1,784 km in 2010-11, a CAGR of 3%.



#### Length upgraded/ constructed



Source: CRISIL Research



# Investment growth driven by multitude of factors

Economic growth, increasing government thrust, preference of road in freight traffic, spurt in private participation and surge in passenger traffic and vehicle density are key growth drivers in road sector investments.

#### Economic growth

Freight traffic growth is a function of economic activity which further necessitates road development. Freight traffic has grown at 9.0% CAGR from 2008-09 to 2013-14 – faster than economic growth at 7.5% CAGR during the same period. Freight traffic (in BTKM) is set to surge at 7-8% in 2015-16, up from the 6% increase seen in 2014-15, due to higher growth in industrial and agricultural GDP. Industrial GDP is expected to rise at 6.2% in 2015-16, as against an estimated growth of 5.9% in 2014-15, aided by the resumption of stalled infrastructure projects, recovery in mining activities and improvement in export demand.

Roads continue to dominate freight traffic with their share in overall freight movement rising steadily to 63.2% in 2014-15 from 58.2% in 2009-10 due to healthy growth in non-bulk traffic and capacity constraints in railways.



#### Moderate growth in freight demand (in BTKM)

Source: CRISIL Research

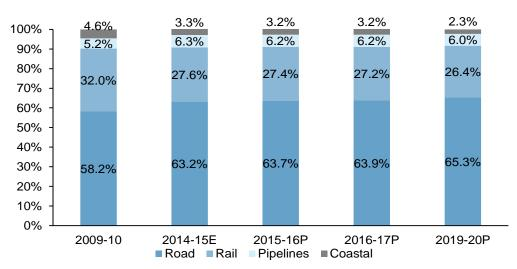
Note: Estimates (no updated data released on this)

#### Road freight traffic gaining preference

Capacity constraints of the railways has led to the share of roads in the primary freight pie increasing from an estimated 58.2% (in BTKM) in 2009-10 to around 63.2% in 2014-15. Road freight transport grew at 11% CAGR during 2008-09 to 2013-14 as against a 9.0% CAGR in overall primary freight traffic. During 2014-15 to 2019-20, road freight traffic is expected to post a CAGR of 8-9%, which is faster than the growth in overall primary freight



demand. Growth in road freight traffic will be largely driven by increased non-bulk traffic and development of road infrastructure. Roads remain the preferred mode of transport for non-bulk traffic. We expect the share of non-bulk commodity in total road primary BTKM to step up to 80.6% by 2018-19. Currently, non-bulk commodities account for 78.7% of total road freight traffic.



Share of roads in total freight movement (BTKM terms)

E:Estimates P:Projected

Source: CRISIL Research

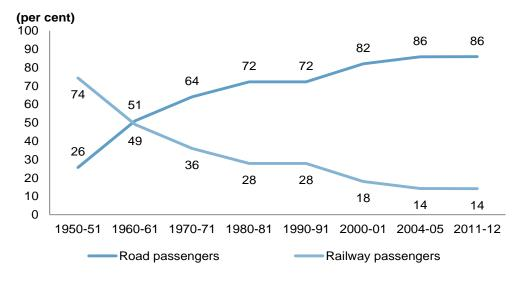
# Increasing vehicular and passenger traffic

In the past, growth in vehicular and passenger traffic has outpaced the increase in the total road network. While the number of vehicles rose at around 10.3% between 2001 and 2008, the number of passengers travelling by road increased at 6.4% CAGR. On the other hand, the total road network expanded at just 2.6% in the same period. This increase in vehicular and passenger traffic is expected to put pressure on the existing road network and necessitate road development.

Passenger traffic share for railways has come down from 74% in 1950-51 to 14% in 2011-12 while passenger traffic share for roads has consistently grown from 26% to 86% in the same period.



#### Passenger traffic: Roads vs railways

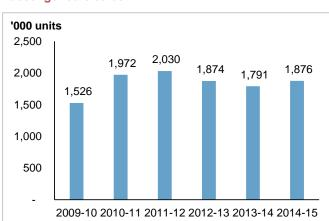


Source: MoSPI, CRISIL Research

#### Vehicular growth robust till 2011-12 but tapers in past three years

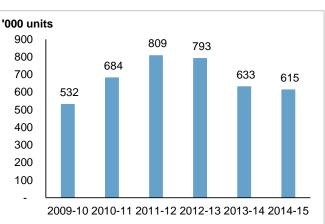
Domestic passenger car sales increased from 1.53 million units in 2009-10 to 1.88 million units in 2014-15 at a CAGR of 4.2%. From 1.53 million units in 2009-10, domestic passenger car sales shot up at a CAGR of 15.3% to 2 million in 2011-12. However, from 2011-12 to 2013-14, domestic passenger car sales shrank at 2.6% CAGR, primarily due to heightened macroeconomic uncertainty, weak consumer sentiments, lower disposable incomes owing to high inflation, rigidity in auto lending rates and high petrol prices. However, domestic passenger car sales grew by 4.8% in 2014-15 due to improvement in macroeconomic conditions.

Commercial vehicles showed robust growth at a CAGR of 23.4%, from 532,000 units in 2009-10 to 809,000 units in 2011-12. However, commercial vehicle sales shrank from 2011-12 to 2014-15.



#### Passenger cars sales

#### **Commercial vehicle sales**



#### Source: SIAM, CRISIL Research

Note: Commercial vehicles include goods vehicle and passenger but excludes three wheeler

### Increased private participation

Amendments to the MCA governing private participation in road sector in August 2009 made investment in roads favourable for the private sector; consequently, the private sector's share increased to about 26% of the overall funding pie.

# Several new trends seen in roads sector

- Slowing progress in road construction: The length of road constructed has decreased at a CAGR of 3%, from 1,784 km in 2010-11 to 1,576 km in 2014-15 (from around 500 km under NHDP in 2001).
- Increasing participation of private equity funds: Private equity has contributed to road projects in the past.
   Going ahead, private equity investment can further pick up, following the recent announcements of exit policy for debt-stressed operators for toll roads.
- Re-emergence of EPC contracts: Given the current financial crunch being faced by BOT players, over the next five years, CRISIL Research expects the share of engineering, procurement, construction (EPC)/ cash contract projects to widen, especially in low-traffic-volume projects under NHDP-Phase IV.
- Other sector-favourable policies: 100% exit policy for stressed BOT players, providing for 'secured' status for PPP projects while lending, proposal to scrap slow moving highway projects (under consideration) etc.

# A number of policy / initiatives have been undertaken by the government

The government has in the past undertaken several initiatives for developing the national highways. Conception of the NHDP programme, provision for viability gap funding, introduction of PPP model, etc. are a few of the major initiatives.

- NHDP: NHDP was launched by the central government to develop national highways in the country during 2005-2015 with an investment of Rs 2,356.9 billion. NHDP encompasses building, upgradation, rehabilitation and broadening of the existing national highways. The programme is executed by the National Highways Authority of India (NHAI) in coordination with the Public Works Department (PWD) of the various states. NHAI also collaborates with the Border Roads Organisation (BRO) for development of certain stretches.
- PPP: PPP is expected to be the preferred mode for execution of future phases of NHDP. The government has devised appropriate policy mechanisms to encourage private sector participation in roads.
- Viability gap funding (VGF): The government will provide grants or viability gap funding in the case of BOTtoll projects that are not financially viable. Viability gap funding of up to 40% is available on a case-to-case basis. Also, tax benefits are offered to contractors by providing 100% tax exemption for five years and 30% relief for the next five years, which may be availed of in 20 years besides proving concession period up to 30 years.



- Diversification of funding by introduction of Central Road Fund (CRF): The Central Road Fund is a dedicated fund created by the central government from collection of cess on petrol and diesel. A sum of Rs 196 billion has been earmarked under CRF for 2013-14.
- PMGSY, a 100% centrally-sponsored scheme was floated to provide all-weather access to unconnected habitations. It is aimed at providing connectivity to 172,000 habitations with 365,279 km of new roads and developing 368,000 km of existing roads, ensuring full farm-to-market connectivity.
- The Finance Ministry has suggested to banks to consider granting disbursements for even projects where at least 80% of the land has been acquired, instead of the current 100% land acquisiton requirement.
- Secured status of PPP loans As per an RBI directive in May 2013, loans for PPP projects can be considered as 'secured' subject to fulfilment of certain conditions like escrow for toll, right of substitution for lenders, compulsory buyout by project authority in case of termination of loans by lenders, etc.
- As per the Environment Ministry's notification issued in August 2013, highway development projects involving widening of roads of up to 100 km, do not require environment clearance.
- New exit policy As per the new exit policy passed in May 2015, concessionaires for projects awarded before as well as after 2009 can exit a project completely, following two years of project completion. The new policy allows developers of existing and future projects to sell or transfer their complete (100%) stake in the special purpose vehicle (SPV) formed for the project, without having to create a new SPV.
- The Ministry of Roads and Highways (MoRTH) has given a huge thrust to the national highways sector through amendments to the Model Concession Agreement (MCA) for awarding national highway projects on build-transfer-operate (BOT) basis. This move will help reduce delays in the sector. Moreover, as the revised MCA will fix responsibility, ensure proper maintenance, bring in transparency and provide more comfort to lenders, it is expected to speed up execution of projects in future.

# C) Current status and overview of NHDP

NHDP encompasses building, upgradation, rehabilitation and broadening of existing national highways. The programme is executed by NHAI in coordination with PWDs of various states. NHAI also collaborates with BRO for development of certain stretches.

NHDP is being implemented in seven phases:



Phases	Description	Implementing Agency
I	Golden Quadrilateral (Connecting Delhi-Kolkata Chennai-Mumbai) Port connectivity (Connectivity for 10 major ports)	NHAI NHAI
II	North-South & East-West (NSEW) corridor (Srinagar to Kanyakumari- (North South) and Silchar to Porbander-(East-West))	NHAI
Ш	Connecting state capitals and places of economic and tourist importance	NHAI
IV	Improve 2-lane standards with paved shoulders	MORTH
V	6-laning of existing national highways (Phase involves 5,600 km stretch under GQ)	NHAI
VI	Expressways	NHAI
VII	Ring Roads, by pass and flyovers	NHAI

Source: CRISIL Research

As of January 31, 2016, around 51% of 46,200 km roads under NHDP has been completed. The total cost incurred amounted to Rs 2,245 billion (as on October 31, 2014). About 20% of the total length is under construction/upgradation and the rest is yet to be awarded.

#### NHDP status (as on January 31, 2016)

	Unit	GQ	NS&EW Phase I &II	Phase III	Phase IV	Phase V	Phase VI	Phase VII	Total
Total length	km	5,846	7,142	11,809	13,203	6,500	1,000	700	46,200
Completed till date	km	5,846	6,424	6,791	1,905	2,339	-	22	23,327
Completion rate as % of total	%	100.0	89.9	57.5	14.4	36.0	-	3.1	50.5
Completion from April 1, 2015- January 31, 2016	km	0	49	309	789	243	-	0	1,390
Under implementation (UI)	km	0	461	3,129	4,685	781	30	19	9,105
UI as a % of total	%	0.0	6.5	26.5	35.5	12.0	0.0	2.7	19.7
Balance length for award (BFA)	km	0	257	1,889	6,613	3,380	970	659	13,768
BFA as a % of total	%	0.0	3.6	16.0	50.1	52.0	97.0	94.1	29.8
Cost incurred so far *	Rs billion	321	652	850	97	307	1	17	2,245

\* Cost as on Oct 31, 2014

#### Source: NHAI, CRISIL Research

Note: 1) Data is available till January 31, 2016 on the NHAI website.

2) For our analysis, the entire length of the North-South & East-West (NSEW) corridor has been considered under Phase II, while the entire length for port connectivity and other national highways along with the Golden Quadrilateral have been considered under Phase I.



# Phase I: Awarding completed, Execution almost complete

Phase I was approved by the Cabinet Committee on Economic Affairs (CCEA) in December 2000. This comprises of the Golden Quadrilateral (GQ) project that connects the four metros- Delhi, Mumbai, Chennai and Kolkata, the port connectivity projects-Haldia, Paradip, Visakhapatnam, Chennai and Ennore, Tuticorin, Kochi, New Mangalore, Marmugao, Jawaharlal Nehru Port Trust and Kandla - from the east coast to the west coast & to the GQ and other stretches. Most projects in Phase I have been awarded on a cash-contract basis. The execution of NHDP phase I is almost complete.

#### Phase II: Awarding of road projects almost complete

Phase II comprises the North-South and East-West corridors (NSEW) covering 6,647 km. In Phase II as well, most of the projects have been executed on a cash-contract basis. CRISIL Research expects the balance length of projects, out of the total length of 6,647 km in Phase II, to entail an investment of around Rs 80 billion over the next 5 years (2015-16 to 2019-20).

# Phase III: Awarding and implementation in full swing

This phase involves four-laning of two-laned roads connecting state capitals and important places to Phase I and II of NHDP. The criteria for identification of the stretches under this phase are:

- High-density traffic corridors not included in phases I and II,
- Connectivity of state capitals with NHDP (phases I and II), and
- Connecting centres of tourism and places of economic importance

The government plans to implement most projects under this phase through the BOT-toll model. Less viable projects will be awarded under the BOT-annuity model, while the least viable stretches will be awarded as cash contracts. However almost all projects since 2014-15 under this phase have been awarded as cash contracts.Currently, a few projects are also being tendered out in HAM mode. CRISIL Research estimates that implementing this phase is expected to require an investment of Rs 660 billion over the next 5 years (2015-16 to 2019-20).

#### Phase IV - Awarding of road projects gains traction

This phase would entail the construction of paved shoulders on two-lane national highways and four-laning of some stretches. The total length of this phase is 20,000 km. However under NHAI total length is 13,203 km. Under this phase, most projects are expected to be awarded on an EPC and HAM basis, as traffic volumes are lower, and thus, are less attractive than Phase III and V projects. Therefore, if these projects are bid out on the BOT model, developer interest would be lower. However, BOT participation has been higher in the first quarter of this fiscal (2015-16) as NHAI is awarding these projects on grants. Currently, many projects in this phase are being tendered



in the Hybrid Annuity Mode. Implementation of this phase is expected to require an investment of around Rs 730 billion as per CRISIL Research's estimates for the next 5 years (2015-16 to 2019-20).

# Phase V - Attractive stretches with high traffic density

This phase involves conversion of existing four-lane national highways, comprising the GQ and other high-density stretches, into six lanes. The total length of this phase is 6,500 km. The government aims to implement all projects under this phase via the BOT-toll model, as traffic volumes on these stretches are attractive for private players. Moreover, the concessionaire will be allowed to collect toll on the existing four-lane highways from the date of financial closure, which will result in cash inflows even before construction of the additional two lanes commences. Implementation of this phase is estimated to require a total investment of Rs 530 billion over the next 5 years (2015-16 to 2019-20).

# Phase VI - Awarding finally underway

About 1,000 km of expressway projects have been planned for development via the BOT and HAM mode on a greenfield basis. NHAI has awarded about 30 kms of this phase through the hybrid annuity mode in December 2015. The Delhi Meerut is the first expressway under this project while the Mumbai Vadodara is expected to be the second. We expect that the implementation of this phase would require an investment of around Rs 280 billion over the next 5 years (2015-16 to 2019-20).

# Phase VII: Delay expected to continue

This phase includes the construction of ring roads, flyovers and bypasses on selected stretches of national highways. Of the total 700 km under this phase, only 41 km has been awarded so far.

# **NHDP: Key challenges and mitigants**

Player interest in bidding for BOT road projects dwindled in 2012-13, with some stretches having no bidders. Even during 2013-14, player interest in BOT projects remained tepid. Execution of NHAI projects declined for the second consecutive year in 2014-15 by 11 per cent to 1,691 km. This was because the project pipeline fell to a 5-year low of about 10,181 km (as of October 2014), as the NHAI terminated at least 32 projects of 4,190 km. Limited financial flexibility of players, difficulty in achieving financial closure and delay in clearances have been the key reasons for waning developer interest. These factors are elaborated below.

- Limited financial flexibility: Players have limited financial flexibility to bag more BOT projects. The gearing level of many players is high due to a sizeable portfolio of BOT projects and some company-specific investments in real estate, etc. For major players, the average gearing in roads-BOT is 2.5 times as of 2014-15.
- Problems with bank funding: Banks are being more cautious while lending to road projects as they are approaching the sectoral exposure limit for the roads sector. Moreover, they are trying to ensure land



acquisition does not hinder a project's progress and are, hence, demanding that 80-100% of the land is available with the developer at the time of awarding itself.

- Delay in clearances: Many projects faced delays in getting environmental and forest clearances, which discouraged players from bidding for new projects. GMR and GVK filed for termination of two large BOT projects (awarded in 2011-12) as they faced delays in allotment of land from NHAI. Many projects are currently stalled due to forest and environmental clearance issues. We have observed an average delay of around nine months in the case of BOT projects currently under implementation.
- Low traffic density: Relatively less attractive road projects were offered by NHAI in 2012-13, with low traffic density and thus low potential to reap good returns. This factor also contributed to the poor turnout of players for bidding. As a majority of the projects to be offered in 2014-15 are expected to be from NHDP Phase-IV, private developers' interest in BOT projects is expected to continue to remain subdued.
- Land acquisition: Inordinate delay in the acquisition of land in some states, mainly due to procedural formalities, court cases and lack of adequate co-operation from state governments poses a major risk to any road project. The majority of road projects in states such as Jharkhand, Assam, Bihar, Odisha and Uttar Pradesh have been delayed due to these reasons. However, as per the new MCA, 80% of the land required for a project should be acquired before awarding the letter of award. This will potentially reduce delays on account of land acquisition.



# D) Outlook on investments in national highways

# National highway investments to increase at 30% CAGR over next five years

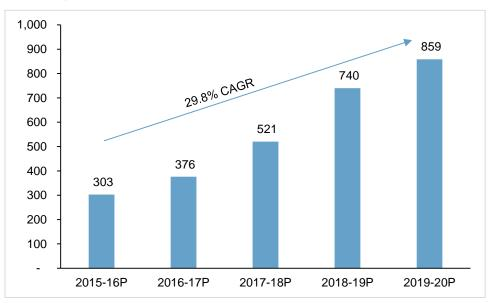
#### Summary: Outlook on national highways

	2015-16P	2016-17P	2017-18P	2018-19P	2019-20P
Year-wise estimated investment (Rs billion)	303	376	521	740	859
Year-wise break-up of total length awarded (KM) by NHA	6,908	6,664	6,723	7,118	7,597
Total length constructed/ upgraded (KM) by NHAI	2,346	3,031	4,222	5,429	5,576

P: Projected

Source: CRISIL Research

Between 2015-16 and 2019-20, CRISIL Research expects an average of 11.3 km per day of roads to be constructed/upgraded at an estimated cost of Rs 2,798 billion. Further, national highway investments are expected to almost triple over the next five years, from Rs 303 billion in 2015-16 to Rs 859 billion in 2019-20.





P: Projected

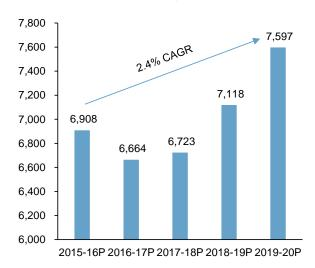
Source: CRISIL Research

Execution of national highway projects is expected to pick up in 2015-16, aided by policy reforms, after having slowed down in the previous two fiscals. Higher budgetary support to fund engineering, procurement & construction (EPC) projects, will also drive investments in national highways, which has recently seen a significant drop in private interest. CRISIL Research expects the length of roads upgraded/ constructed to rise at 24.2% CAGR between 2015-16 and 2019-20.

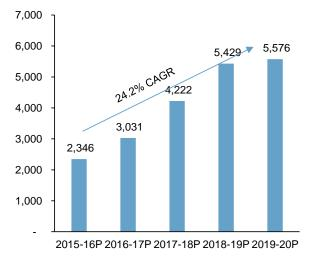


Awarding of national highway projects has been severely hampered over the past few years by several issues: delays in land acquisition and environmental clearances, offer of more stretches with low traffic density, and players' weak financials. To clear the logjam, NHAI terminated 32 stalled projects (awarded in 2010-11 and 2011-12) covering 4,190 km. Another project covering 1,900 km was terminated in the first quarter of this year. To put execution back on track, the agency has also re-awarded about 1,000 km of the terminated projects. Moreover, in the past year and a half, the government announced a host of policy changes to reduce delays in project execution. Consequently, CRISIL Research expects the total length awarded to rise at a CAGR of ~4% over the next five years.

Year-wise break-up of total length awarded (KM)



Length upgraded/ constructed (KM)



#### Source: CRISIL Research

# E) Overview of national highways funding

Road projects in India have largely been financed through public funds. State and rural roads are mainly funded by the government, while there is significant private sector participation in National Highways projects.

NHDP is funded by the National Highway Authority of India (NHAI) through:

- Government budgetary support
- Dedicated accruals under the Central Road Fund
- Multilateral agency borrowings or lending by international institutions: World Bank, Asian Development Bank (ADB), Japanese Bank of International Cooperation (JBIC)
- Private financing under PPP
- Market borrowings in the form of NHAI bonds
- National Investment and Infrastructure Fund (NIIF)
- Others: Toll revenue and premium

# Government budgetary support

Government support to NHAI primarily takes the form of yearly budgetary allocations by GoI. The government has created a non-lapsable dedicated fund for NHDP, by levying a cess on high-speed diesel and petrol at the rate of Rs 2.00 per litre, under the Central Road Funds Act, 2000. In Union Budget 2015-16, the cess on every litre of petrol and high-speed diesel sold was hiked to Rs 6. The allocation framework of the new road cess has not been released by the government. The previous guidelines for allocation of road cess are as follows:

Out of the Rs 2 per litre collected on petrol and diesel each, Rs 1.50 is allocated in the following manner:

- 50% of the cess on high-speed diesel (HSD) oil Re1 per litre for development of rural roads
- 50% of cess on HSD and the entire cess collected on petrol Rs 2.5 per litre are thereafter allocated as follows:
  - o 57.5% towards the development and maintenance of the National Highways;
  - 12.5% for construction of road under or over bridges and safety works at unmanned railway crossings;and
  - 30% on development and maintenance of state roads. Of this amount, 10% is kept as reserve by the central government for allocation to states, for implementation of state road schemes of interstate connectivity (ISC) and economic importance (EI).
- Remaining cess of Rs. 0.50 per litre (levied from 2005-06 onwards) is entirely allocated for the development and maintenance of national highways.

#### Dedicated accruals under CRF

Over the last 10 years, cess funds have been the major sources of finance for NHAI, meeting around 50% of its requirement. In Union Budget 2015-16, the road cess on petrol and diesel was tripled to Rs 6 per litre each. Hence, based on the new allocation, we expect the cess to contribute more (57% to NHAI's needs) in the next five years, aiding the execution of recently-awarded EPC projects. NHAI receives its portion of cess funds from the Ministry of Road Transport & Highways (MoRTH). Cess funds are mainly used to fund NHAI's programmes and repay debt borrowed by NHAI.

# Multilateral agency borrowings

Funds from multilateral agencies have been a key constituent of the funding structure of various road projects. Various agencies such as the World Bank, ADB and JBIC have sanctioned nearly Rs 150 billion worth of grants and loans, over the last 10 years, for NHDP.



# Private financing through PPP

PPP is going to be the preferred mode of delivery for future phases of NHDP. The common forms of PPP in India that have been used for development of the national highways are:

- Build, operate and transfer (toll) model,
- Build, operate and transfer (annuity) model, and
- Operate, maintain and transfer (OMT) model.

The government has put in place appropriate policy, institutional and regulatory mechanisms including a set of fiscal and financial incentives to encourage increased private sector participation in roads. To further augment flow of funds to the sector and encourage private sector participation in the road sector, several initiatives have been taken by the government, including:

- Declaration of the road sector as an industry
- Provision of capital grants subsidy up to 40% of project cost to enhance viability of the projects on case-tocase basis
- Allowing duty-free import of certain identified high-quality construction plants and equipment
- Providing 100% tax exemption in any consecutive 10 years within a period of 15 years after completion of construction, provided the project involves addition of new lanes
- Provision of encumbrance-free site for work, i.e., the government shall meet all expenses relating to land and other pre-construction activities
- Foreign direct investment up to 100% cent in the road sector
- Amendments to MCA

# Market borrowings: Generated primarily through NHAI bonds

In the past, market borrowings for national highway projects mainly took the form of capital gain bonds raised by NHAI. In Union Budget 2011-12, however, NHAI was also allowed to issue Rs 100 billion of tax-free bonds, which were introduced in the market in December 2011, and were fully subscribed. For 2013-14, NHAI obtained the finance ministry's approval to raise Rs 50 billion tax-free bonds. In the Union Budget 2015-16, NHAI has been allowed to issue another set of tax-free bonds amounting to Rs 240 billion and capital gains bonds of Rs 40 billion, respectively.

# Toll revenues: Vital source of funding

The central and state governments levy fees/tolls on bridges and bypasses, national highways and state roads. Increasingly, toll revenue is becoming a vital source for funding road projects. Toll revenues for NHAI have risen by a significant 25% over the last five years with the completion of several annuity and cash projects.

# Premium: Inflows take a hit due to large number of terminated projects

A premium is a fixed amount paid by a developer annually to NHAI as revenue share in a BOT-toll project. It increases by 5% per annum till the end of the concession period. The share of projects awarded on premium basis had increased to 68% in 2011-12 from 22% in 2008-09. However, such projects also formed nearly 60% of stalled



projects as well as projects terminated by NHAI. Moreover, the government has approved 'premium rescheduling' for projects where toll collections are insufficient to meet cash outflows. Hence, we expect the aggregate premium collected by NHAI to remain subdued over the next five years.



# F) Review and outlook of state roads in India

# **Summary of Key State Level Parameters**

#### Summary: Macro economic parameters

Real GDP (2011-12)	GDP growth (2004-05 to 2011-12)	Population (million)		2004-05 to Population population (million) growth (2001		population growth (2001-	Per capita income (2011- 12)
(Rs trillion)	(per cent)	2001	2011	(per cent)	Rs		
52.4	8.5	1,028.7	1,210.2	1.6	42,630		
4.1	8.9	75.7	84.7	1.1	47,640		
1.5	10.0	82.9	103.8	2.3	14,306		
1.5	8.6	20.8	25.5	2.1	56,900		
0.2	8.9	1.4	1.5	0.7	157,571		
3.7	10.3	50.7	60.4	1.8	60,496		
1.8	9.4	21.1	25.4	1.8	69,520		
0.4	8.3	6.1	6.9	1.2	60,568		
0.4	6.0	10.2	12.6	2.1	31,961		
0.9	6.3	26.9	33.0	2.0	27,178		
2.9	8.3	52.9	61.2	1.5	47,022		
2.1	8.3	31.9	33.4	0.5	62,143		
2.0	8.7	60.3	72.6	1.9	32,377		
8.1	9.9	96.9	112.4	1.5	70,584		
1.4	8.5	36.8	41.9	1.3	32,377		
1.6	7.1	24.2	27.6	1.3	55,761		
2.2	7.8	56.5	68.6	2.0	30,794		
4.2	9.6	62.4	72.2	1.5	56,912		
4.2	7.0	166.2	199.6	1.8	20,663		
0.6	13.7	8.5	10.2	1.8	59,149		
3.3	6.9	80.2	91.3	1.3	36,045		
	(2011-12) (Rs trillion) 52.4 4.1 1.5 0.2 3.7 1.8 0.4 0.4 0.4 0.9 2.9 2.1 2.0 8.1 1.4 1.6 2.2 4.2 4.2 0.6	Real GDP (2011-12)(2004-05 to 2011-12)(Rs trillion)(per cent) <b>52.48.5</b> 4.18.91.510.01.58.60.28.93.710.31.89.40.48.30.46.00.96.32.98.32.18.32.08.78.19.91.48.51.67.12.27.84.29.64.27.00.613.7	Real GDP (2011-12)(2004-05 to 2011-12)Popu (mill(Rs trillion)(per cent)200152.48.51,028.74.18.975.71.510.082.91.58.620.80.28.91.43.710.350.71.89.421.10.46.010.20.96.326.92.98.352.92.18.331.92.08.760.38.19.996.91.48.536.81.67.124.22.27.856.54.29.662.44.27.0166.20.613.78.5	Real GDP (2011-12)(2004-05 to 2011-12)Population (million)(Rs trillion)(per cent)2001201152.48.51,028.71,210.24.18.975.784.71.510.082.9103.81.58.620.825.50.28.91.41.53.710.350.760.41.89.421.125.40.46.010.212.60.96.326.933.02.98.352.961.22.18.331.933.42.08.760.372.68.19.996.9112.41.48.536.841.91.67.124.227.62.27.856.568.64.29.662.472.24.27.0166.2199.60.613.78.510.2	Real GDP (2011-12)GDP growth (2004-05 to 2011-12)Population (million)population growth (2001- 11)(Rs trillion)(per cent)20012011(per cent)52.48.51,028.71,210.21.64.18.975.784.71.11.510.082.9103.82.31.58.620.825.52.10.28.91.41.50.73.710.350.760.41.81.89.421.125.41.80.48.36.16.91.20.46.010.212.62.10.96.326.933.02.02.98.352.961.21.52.18.331.933.40.52.08.760.372.61.98.19.996.9112.41.51.48.536.841.91.31.67.124.227.61.32.27.856.568.62.04.29.662.472.21.54.27.0166.2199.61.80.613.78.510.21.8		

#### Source: MoSPI, CRISIL Research

Of the aforementioned states, Gujarat, Bihar and Maharashtra have exhibited higher economic growth of 10.3%, 10.0% and 9.9%, respectively (against the country's growth of 8.5%).



# State roads : Government capital expenditure (Rs billion)

(Rs billion)	2008-09 (Accounts)	2009-10 Accounts	2010-11 Accounts	2011-12 Accounts	2012-13 (Budget	2012-13 (Revised	2013-14 (Budget	2014-15 (Budget	2015-16 (Budget
	(,				estimates)			estimates)	
Andhra Pradesh	8	12	10	12	28	27	34	13.16*	17.4*
Arunachal Pradesh	6	3	6	7	2	7	2	n.a	n.a
Assam	5	6	4	6	12	12	12	n.a	n.a
Bihar	25	31	41	41	38	41	42	n.a	n.a
Chhattisgarh	10	6	8	7	27	19	25	36	52
Goa	2	2	3	3	3	3	3	n.a	n.a
Gujarat	9	13	14	18	21	25	21	21	24
Haryana	7	12	9	9	12	14	15	n.a	n.a
Himachal Pradesh	5	5	4	7	7	7	8	n.a	n.a
J & K	-	-	10	11	2	2	1	n.a	n.a
Jharkhand	-	-	8	8	16	16	18	n.a	n.a
Karnataka	20	24	29	39	30	36	36	41	39
Kerala	6	8	14	17	27	34	11	n.a	n.a
Madhya Pradesh	16	20	20	17	23	19	25	n.a	n.a
Maharashtra	20	31	24	28	31	29	28	24	
Manipur	2	3	3	3	2	2	2	n.a	n.a
Meghalaya	2	2	2	3	3	3	6	n.a	n.a
Mizoram	0	1	1	1	3	4	1	n.a	n.a
Nagaland	1	2	3	3	3	6	2	n.a	n.a
Orissa	10	9	13	12	17	14	19	n.a	n.a
Punjab	3	5	6	4	4	3	5	n.a	n.a
Rajasthan	3	4	6	11	14	14	19	n.a	n.a
Sikkim	1	1	1	1	3	4	4	n.a	n.a
Tamil Nadu	27	27	30	34	40	40	45	59	n.a
Tripura	3	3	2	2	2	3	3	n.a	n.a
Uttarakhand	7	8	9	8	8	9	9	n.a	n.a
Uttar Pradesh	49	41	46	46	50	56	62	n.a	n.a
West Bengal	3	6	6	7	13	16	14	n.a	n.a
NCR	11	19	14	9	15	15	17	n.a	n.a
Puducherry	0	1	1	1	1	1	1	n.a	n.a
Total	263	307	346	374	456	480	487		

Note: 2014-15 and 2015-16 state budget estimates not available for all states.

\* Indicates data does not include newly formed Telangana state

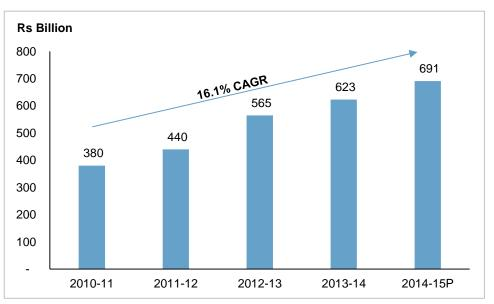
Source: RBI, CRISIL Research



### **Review of investments: State highways**

State roads include highways, major district roads and rural roads (that do not come under the purview of the Pradhan Mantri Gram Sadak Yojana). These constitute more than 20% of the total road network and handle about 40% of road traffic. State roads play a significantly important role in economic development of mid-sized towns and rural areas and aid industrial development by enabling movement of raw materials and products to and from the hinterlands.

During 2010-11 to 2014-15, overall investments increased at a CAGR of 16.1% to Rs 691 billion in 2014-15 from Rs 380 billion in 2010-11.



#### State roads : Overall investments

Note: State road includes state highways and other district roads.

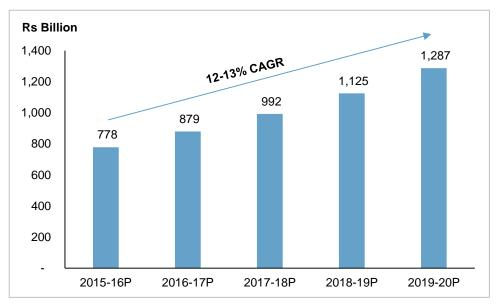
Source: CRISIL Research

#### **Outlook on investments on state highways**

In recent years, state governments have allocated a significant portion of the budgets for developing roads. Between 2015-16 and 2019-20, the length of state roads upgraded/ constructed is expected to record a 7-8% CAGR. Total investments in state roads, during this period, are expected to grow at an average of 12-13%.

# ×.

#### State roads: Year wise investments



P: Projected

Source: CRISIL Research

# G) Review and outlook of rural roads in India

#### Summary :Review of rural roads

	2010-11	2011-12	2012-13	2013-14	2014-15P
Rural roads: Year-wise investments (Rs billion)	149	109	84	131	121
Rural roads - Year-wise length constructed upgraded (KM)	45,100	30,995	24,161	25,316	30,647

P: Projected

Source: National Rural Roads Development Agency, CRISIL Research

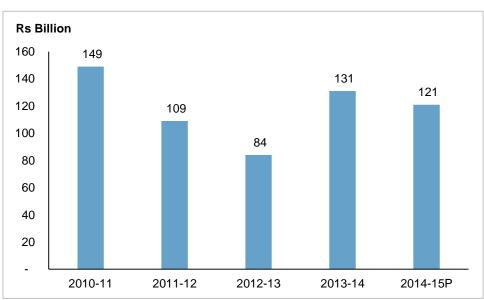
# **Review of investments in rural roads**

Implementation of projects under the Pradhan Mantri Gramin Sadak Yojana (PMGSY) was growing at a steady pace from 2005-06 to 2009-10. However, constraints in funding (because of the repayment of the National Bank for Agriculture and Rural Development (NABARD) loans) slowed down the pace of execution of projects in 2010-11 and 2012-13. Due to paucity of funds, the following measures were taken to prioritise development work and, thus, manage funds for PMGSY:

- There was more focus on new connectivity projects rather than upgradation works.
- Projects in left-wing extremism (LWE)-affected areas and those funded by ADB, the World Bank, and Bharat Nirman were implemented.



Budgetary allocations for rural roads have also been slashed for the past three years (meaning 2013-14 to 2014-15), falling by 34% in 2014-15. The latest budget further reduced allocations by 1%.



**Rural roads: Year-wise investments** 

P: Projected

Source: National Rural Roads Development Agency, CRISIL Research

#### Review of length constructed/upgraded in rural roads

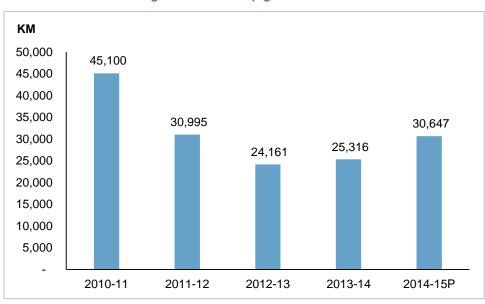
Connectivity of rural roads is a key driver of rural development as it promotes access to economic and social services, thereby increasing income levels and employment opportunities in India. Consequently, it is also a key ingredient in ensuring sustainable poverty reduction. However, despite efforts at the central and state levels through various programmes, about 40% of the country's population are still not connected by all-weather roads. Even in places that are connected, the quality of roads remains inferior due to poor construction and lack of maintenance.

To address this lack of connectivity, the government launched the Pradhan Mantri Gram Sadak Yojana (PMGSY) in December 2000 to build all-weather roads in remote areas. PMGSY is a centrally-sponsored scheme, to be implemented by the respective state governments. The programme was re-phased to achieve targets of rural connectivity under the Bharat Nirman scheme, initiated in 2005-06.

Execution of rural road projects picked up pace between 2013-14 and 2014-15, as more projects were sanctioned. It takes three-four months for construction to commence once a sanction is granted, which has led to an increase in the number of projects under implementation in the past two years. New projects that were sanctioned in 2013-14 saw some implementation but were not completed by the year-end. Hence, project execution was spread out between 2013-14 and 2014-15.

# ×.

Thus, execution improved to 30,647 km in 2014-15 after increasing to 25,316 km in the preceding year, led by Madhya Pradesh, Odisha, West Bengal and Uttar Pradesh, with Maharashtra, Andhra Pradesh, and Haryana having executed at least 80% of stretches under PMGSY-1.



#### Rural roads: Year-wise length constructed/up-graded

**P:Projections** 

Source: National Rural Roads Development Agency, CRISIL Research

# **Outlook on investments on rural roads**

#### Summary :Outlook on rural roads

	2015-16P	2016-17P	2017-18P	2018-19P	2019-20P
Rural roads: Year-wise investments (Rs billion)	131	147	159	171	185
Rural roads - Year-wise length constructed upgraded (KM)	31,566	33,776	34,789	35,833	36,908

**P:Projections** 

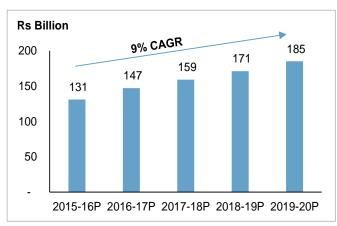
Source: CRISIL Research

As all projects sanctioned in 2013-14 were not completed in that year, the committed investments (which shot up by 56%) were also not fully utilised in the year; it is estimated that a portion of these was utilised in 2014-15. As a result, we peg investments at Rs 121 billion in 2014-15 compared to 131 billion in 2013-14, or at a 30% CAGR.

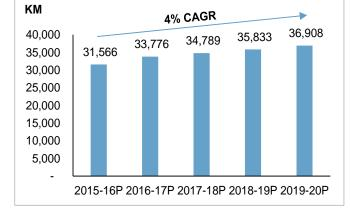
In 2015-16, we believe that funding constraints will continue to drag implementation. However, with the NABARD loans getting fully repaid, execution will pick up slightly in 2016-17. We expect about 31,000-35,000 km to be constructed/upgraded annually between 2015-16 and 2019-20. This is slightly higher than the execution achieved in the last two-three years, but roughly only half of that achieved in 2009-10. Overall investments will add up to Rs



793 billion over the next five years, slightly higher compared to the past five years. Investments will be led by Bihar, Madhya Pradesh, Uttar Pradesh, Uttarkhand, West Bengal and Arunachal Pradesh.



#### Rural roads: Year-wise investment



#### Rural roads: Year-wise length implemented

#### H) Key snippets

- With 5.2 million km of total road network, India has the second-largest road network in the world. However, only half of this road network is surfaced and the road quality has not been at par with global benchmarks.
- Road investments have grown at a CAGR of about 6.5% in the past five years, driven primarily by economic growth, increasing government thrust, preference of road in freight traffic, increased private participation and surge in passenger traffic and vehicle density.
- Government initiatives like NHDP, PMGSY, Central Road Fund Act (2000), viability gap funding and tax benefits have driven road investments in the past.
- Investments in national highways have registered a CAGR of about 4.6% and increased to Rs 191 billion in 2014-15 from Rs 160 billion in 2010-11. Investment peaked in 2012-13 to Rs 294 billion and then declined for the next two fiscals. Awarding of national highway projects slowed significantly from about 5,032 km in 2010-11 to about 1,115 km in 2012-13, impacted by the weak financial position of players, delays in project clearances and low estimated traffic density for many stretches on offer. The pace picked up again as the total length awarded grew from 1,115 km in 2012-13 to 3,091 km in 2014-15, marking a CAGR of 66%. The length constructed/upgraded has plunged to 1,576 km in 2014-15 from 1,784 km in 2010-11, decreasing at a CAGR of 3%.
- CRISIL Research expects an average of 11.3 km per day of roads, to be constructed/ upgraded at an estimated cost of Rs 2,798 billion, from 2015-16 to 2019-20.

Source: CRISIL Research



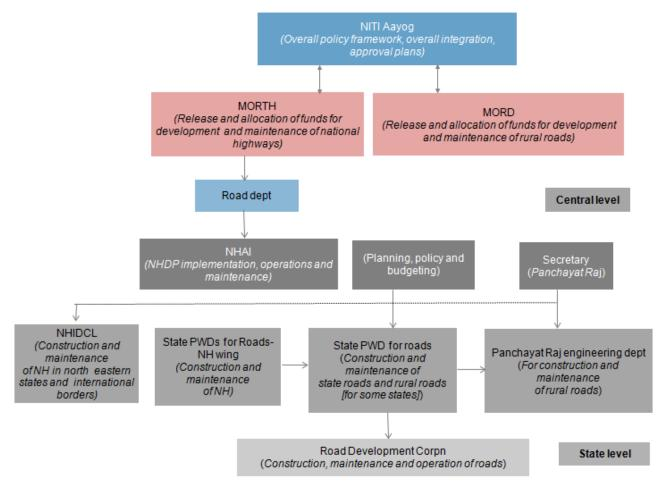
# 3. INSTITUTIONAL AND POLICY FRAMEWORK FOR ROADS AND HIGHWAYS IN INDIA

#### A) Institutional framework for roads at central and state levels

#### Niti Aayog – Apex body for formulating policies

In January 2015, the government replaced the Planning Commission with the National Institution for Transforming India (NITI) Aayog. NITI Aayog, a multi-tiered structure, will provide strategic and technical advice to the central and state governments. At the central government level, several line ministries will handle transport planning, coordination and policy-setting along with overall coordination by NITI Aayog.

#### Road sector: Institutional arrangement at the central and state level



#### Source: CRISIL Research

At the **central level**, NITI Aayog in consultation with the Ministry of Road Transport and Highways (MoRTH) and the Ministry of Rural Development (MoRD), will be in charge of overall policy-framing, programme development and resource planning. MoRTH's duties relate to policies on road transport and development and maintenance of national highways.



NHAI is the implementing agency for implementation, operation and maintenance of the national highways. NHAI was constituted and operationalised in February 1995; it was given the status of an autonomous corporate body under the control of MoRTH. However, the central government can divest NHAI of its responsibilities in the national interest.

At the **state level**, the overall policy, programme development and resource planning is the responsibility of the state planning cell; the cell has to discharge this responsibility in consultation with the central-level planning commission and the state ministry of roads.

National Highways and Infrastructure Development Corporation (NHIDCL) was incorporated in July 2014. NHIDCL is a fully-owned company of MoRTH. Its mandate is to design, build, operate and maintain the national highways and roads in the north-eastern region and other parts of the country that share international boundaries with neighbouring countries.

State PWDs and road development corporations are in charge of implementing, operating and maintaining the state highways, major district roads and rural roads in a few states.

MoRD is responsible for policy development as well as for monitoring and coordination of rural roads. Apart from state PWDs, the panchayati raj also implements the construction and maintenance of rural roads.

The ministries allocate and release funds for the development of roads, to the respective implementing agencies.

#### **B)** Policy framework – Central level

The B.K. Chaturvedi Committee's recommendations regarding various clauses of the MCA and bidding process have been accepted. It involves changes in grant disbursement, concession fee, termination clause, financial closure, conflict of interest, exit policy, technical capacity, etc. A few changes are proposed in the request for qualification (RFQ) pertaining to financial capacity and shortlisting of bidders.

#### Key policy measures for private participation

To encourage and facilitate private sector investment and participation in the roads sector, the central government has undertaken certain policy measures and provided certain incentives within the sector. These are listed below:

- 100% FDI has been allowed in road sector projects.
- Dispute resolution will be in line with the Arbitration and Conciliation Act 1996, based on the United Nations Commission on International Trade Law (UNCITRAL) provisions.
- Higher concession period (up to 30 years) has been granted.
- There is provision for capital subsidy of up to 40% of the project cost to make projects commercially viable.
- Provision has been made for encumbrance-free site for work, i.e., the government shall meet all expenses relating to land and other pre-construction activities.



- As per a recent RBI directive, loans for PPP projects can be considered as 'secured' subject to certain conditions.
- CCEA approved the proposal to facilitate harmonious substitution of the concessionaire in ongoing and completed National Highway projects. This will expedite implementation of road infrastructure in the country and insulate NHAI from heavy financial claims and unnecessary disputes.

#### C) Overview of private-public partnership framework and models in operation

A public-private partnership (PPP) is an arrangement between a government / statutory entity / government-owned entity and a private sector entity for the provision of public assets and/or public services, through investments being made and/or management being undertaken by the private sector entity, for a specified period of time. There is a well-defined allocation of risk between the private sector and the public entity in this arrangement; the private entity receives performance-linked payments that conform (or are benchmarked) to specified and pre-determined performance standards, measurable by the public entity or its representative.

For broad-based and sustainable growth, the government recognises the need to engage with the private sector through a PPP framework, to achieve the following objectives:

- Harness private sector efficiencies in asset creation, maintenance and service delivery.
- Focus on life-cycle approach for development of a project, involving asset creation and maintenance over its life-cycle.
- Create opportunities to bring in innovation and technological improvements.
- Enable affordable and improved services to users in a responsible and sustainable manner.

While the preferred form of PPP model is the one in which the ownership of the underlying asset remains with the private entity during the contract period and the project gets transferred back to the public entity on contract termination, the final decision on the form of PPP is taken using the value-for-money analysis.

A few operational models:

- i. Build-operate-transfer (BOT)
- ii. Engineering, procurement and construction (EPC)
- iii. Toll collection
- iv. Operate, maintain and transfer (OMT)
- v. Toll, operate and transfer (TOT)

\*Please note that toll collection and OMT are indirect forms of the PPP model as these involve partnerships between a public and private entity. The TOT model is still under consideration by NHAI.

Electronic toll collection is a strategic focus area for regulatory and administrative bodies involved in the process of toll collection. Electronic toll collection presents several advantages such as limiting toll leakages, reducing waiting time for vehicles and improving overall traffic flow at toll plazas. In future, this may result in significant changes in toll collection operating procedures, followed in each of the above PPP models.



#### **Types of PPP projects**

Type of Project	Description	Development Risk	Financing Risk	Traffic risk and accrual of toll fee collection	Net cash outflow for the government	Revenue for private party	Concession Period	Award criteria
BOT (Toll)	Private Party builds road, undertakes O&M and collects toll	Concessionaire	Concessionaire	Concessionaire	No	Toll	Around 20-25 years for NHAI	Highest revenue sharing bid
BOT (Annuity)	Private Party builds road, undertakes O&M and collects annuity from the granting authority	Concessionaire	Concessionaire	Authority	Yes, net payment to be made is the difference betw een the toll collection and the annuity payable	Annuity Payments	Around 20-25 years for NHAI	Low est Annuity
BOT (Hybrid Annuity)	Private Party builds road, undertakes O&M and collects annuity from the granting authority	Concessionaire	Concessionaire (60%) Authority (40%)	Authority	Yes, net payment to be made is the difference betw een the toll collection and the annuity payable	Annuity Payments (for O&Malso)	Around 15 years for NHAI	Low est project cost and O&M payments annually
EPC	Private Party builds road, money is spent by the government	Concessionaire	Authority	Authority	Yes	Contract Amount	Not required	Low est Tariff requested
OMT	Private Party collects toll and undertakes O&M	No development except in case of paved shoulders	Concessionaire	Concessionaire	No	Toll	Around 9 years for NHAI projects	Highest % of toll revenues or highest premium per year
Tolling	Private party pays the estimated toll upfront to the authority and collects the toll during concession period	No development	Concessionaire	Concessionaire	No	Toll	Around 1 year for NHAI projects	Highest revenue sharing bid
TOT (Proposed)	Private party pays the estimated toll upfront to the authority, undertakes O&M and collects the toll during concession period	No development	Concessionaire		nder consideration by NHAI	Toll	Long term (typically more than 25 years as observed globally)	The model is still under consideration by NHA1

Note: Development risk refers to construction risk in developing a road project; the final terms and key parameters of TOT model such as scope of work, duration of the project, upfront payment conditions, etc. are yet to finalised

Source: CRISIL Research, NHAI

#### i. Build-operate-transfer (BOT)

These contracts are typically public-private partnership (PPP) agreements, whereby a government agency provides a private player the rights to build, operate and maintain a facility on public land for a fixed period, after which assets are transferred back to the public authority. Funding for the project is arranged by the concessionaire, through a mix of equity and debt from banks and other financial institutions. The concessionaire charges a user fee from the users of the project/ facility. The concessionaire may either transfer the entire user fee collected to the authority or may retain the entire amount as revenue. BOT contracts are therefore classified into the following types:

**BOT annuity-based contract:** Under this contract, the concessionaire is responsible for construction and maintenance of the project during the concession period. The concessionaire collects the user fee and transfers it to the public authority. Variability in the user fee gives rise to revenue risk, which is borne by the concessioning authority. However, the concessionaire generates revenue through fixed annuity payments received from the



authority, over the concession period. Since this annuity payment is a cost to the authority, the contract is awarded to the lowest bidder. Toll charged under these contracts are generally regulated by a policy or a public agency. For example, the NHAI toll policy regulates toll charged in road projects, while Tariff Authority for Major Ports (TAMP) regulates port charges.

**BOT toll-based:** Under this model too, the concessionaire is responsible for construction and maintenance of the project, after which the ownership of the project is transferred to the public authority. However, the toll collected is retained by the concessionaire and not transferred to the authority. Therefore, the concessionaire bears the revenue risk during the concession period. Like in BOT annuity-based projects, toll charged under these contracts is generally regulated by a policy or a public agency. For example, the NHAI toll policy regulates toll charged in road projects while TAMP regulates port charges.

**BOT Hybrid Annuity Model:** The Hybrid Annuity Model (HAM) is a mix of engineering, procurement and construction (EPC) and BOT (annuity) model. In this model, the total project cost is shared between the concessioning authority and the concessionaire in the ratio of 40:60. This model aims to lessen the financial burden on the concessionaire during project implementation phase. Compared to EPC projects, the shift to HAM would also ease cash flow pressure on the NHAI. It will lower the project risk for developers because NHAI will bear the risk of traffic volumes. It will also help developers participate in more projects given that equity contribution per project will be lower now. This will also encourage banks to lend to road projects because of NHAI's involvement. HAM was approved by the Cabinet Committee on Economic Affairs on January 27, 2016.

#### Variations of BOT contracts

**Build-own-operate-transfer (BOOT):** Under a simple BOT contract, revision of the user fee is decided by the government agency (client). Therefore, the operator does not have incentive to further invest in the project post construction. However, under the BOOT model, ownership of the project is transferred to the developer for the concession period. The transfer of ownership provides the developer flexibility to revise user fees when required and therefore maintain th project's viability. This encourages the developer to invest more capital in the project, if required, to enhance revenues.

This type of model is used in power projects where the developer is allowed to retain the ownership and operations of the project for the concession period, after which the project is transferred to the government. The BOOT model can also be implemented in port projects as the operator may need to expand the capacity of the port, based on traffic requirements, which in turn would improve its revenue from port fees.

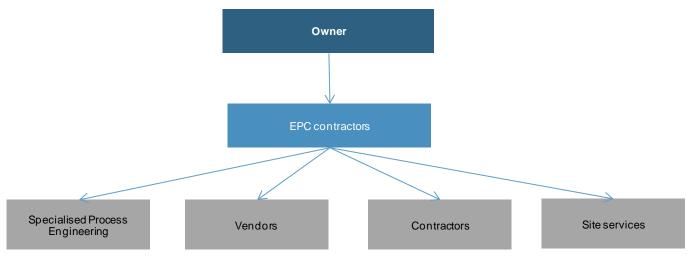
**Build-transfer-lease-operate (BTLO):** Under this model, once the project construction is over, the developer is granted the lease to operate the project, for a fixed lease payment to the authority. Lease payment terms are specified in the BTLO contract at initiation and generally take the form of annual payments. The developer operates and manages the project during the lease period and earns returns via user fees, which may be shared with the public authority, based on the terms of the contract. This approach is common in highway and airport projects, where the structure is leased back to the developer, for a stipulated time period.



**Build-operate-own (BOO):** BOO contracts are being increasingly adopted, to attract private sector investments in projects in sectors such as water and waste water, transportation, engineering and power transmission. BOO contracts are similar to BOT/BOOT contracts, except that the asset remains with the bidder for an indefinite period, rather than being transferred back to the client at a pre-defined date.

#### ii. Engineering, procurement and construction (EPC)

EPC contracts are fixed price contracts whereby the client provides conceptual information about the project. Technical parameters, based on the desired output, are specified in the contract. The contractor undertakes the responsibility of designing the project, either through an in-house design team or by appointing consultants. Unlike item rate and Lump Sum Turnkey (LSTK) contracts, the contractor is allowed to innovate on the design of the project. Based on these designs, the contractor draws up cost estimates and accordingly bids for the project. **EPC contracts** 



Source: CRISIL Research

#### iii. Toll collection

Toll collection as a separate business model evolved in 2009. Under this model, the authority invites bids from private players for collection of toll on roads constructed under EPC and BOT (annuity). It is used in the case of short-duration projects, typically those lasting 12 months. The private player with the highest bid is awarded the project. The user fee is pre-determined by the contracting authority. The right to collect user fees during the concession period lies with the private player; a contract of this category involves negligible to minimal road construction and maintenance.

Along with NHAI, state authorities and municipal bodies, developers are also outsourcing toll collection to private players, to recognise revenues upfront. Toll management companies recover their investments and make profits from toll receipts. A typical bidding process adopted by NHAI and state authorities has been highlighted below.

#### **Bidding process of NHAI**

- A two-stage process has been adopted by NHAI for selection of a bidder for the award of work. The technical bid consists of the bid documents along with the company profile indicating its capability and experience, while the financial bid specifies the amount quoted by the bidder.
- 2) The bidder may be a:
  - Company registered under the Indian Companies Act, 1956
  - Partnership firm registered under the Indian Partnership Act, 1932
  - Partnership firm registered under the Limited Liability Partnership Act, 2008
  - Cooperative society/ex-servicemen society registered under any Cooperative Societies Act
  - Proprietary firm
  - Individual



3) Technical criteria: NHAI does not specify requirement of minimum experience in the tolling business.

- 4) Financial criteria: A bidder must have:
  - Minimum net worth of 20% (10% in case of e-quotation) of annual potential collection (APC) at the close of the preceding financial year
  - Positive net cash accruals during any two financial years out of the last three financial years
- Note: Net worth = (subscribed and paid-up equity + reserves) (revaluation reserves + miscellaneous expenditure not written off + accrued liabilities not accounted for) Net cash accruals shall mean profit after tax + depreciation.
- 5) Apart from the bidding documents and tender processing fees (both non-refundable), a bidder is required to deposit a demand draft (refundable) of a certain sum (generally 1 or 2 percentage of project cost) towards bid security. The tender processing fee typically ranges from Rs 10,000 to Rs 15,000 along with the bid document fee, which is typically Rs 5,00,000 (for bidders interested in more than 2 toll plazas).
- 6) Performance security: The successful bidder has to furnish a demand draft of an amount that is equal to one month's agreed remittance, within seven or fifteen days from the date of issuance of a letter of acceptance (LOA). A bank guarantee of an amount equal to one month's agreed remittance is also needed at this time.



#### **Bidding process of state authorities**

Like NHAI, state authorities follow a two-stage bidding process for inviting and evaluating bids. However, at the state level, the requirement of minimum net worth and annual turnover differ.

Based on a sample of tenders floated by Maharashtra State Roads Development Corporation (MSRDC), for a tender value of Rs 2000-2500 million, a net worth requirement of Rs 400-600 million in any one of the previous three years and annual turnover requirement was Rs 1000-1500 million in any one of the previous three years (unlike prescribed 25% of annual potential collection by NHAI).

#### Also, state authorities specify a minimum tolling experience for the bidder; this is generally one year in MSRDC's case.

#### iv. Operate, maintain and transfer (OMT)

The operate, maintain and transfer concept was introduced to assure road users of adequate quality and safety. An OMT project entails a contract for the right to collect toll besides a contract for operation and maintenance of the stretch.

#### Scope of work for OMT contracts under MCA includes the following:

- Operation and maintenance of the stretch/ section of highway
- Tolling of the section
- Construction of project facilities such as toll plazas, street lighting, medical aid posts, traffic aid posts and bus shelters
- Any major maintenance work (necessary in long term contracts, not mandatory in short term contracts)

This model provides consistent revenues (in terms of concession fee by private parties) to NHAI on the one hand and just-in-time (JIT) maintenance of the project on the other hand. It includes performance-based maintenance, periodic maintenance, routine maintenance (minor repairs, cleaning of carriageways, shoulders, cross drainage structures etc.), road property management and incident management. In this type of arrangement, toll collection rights are given to the private operator.

Road development agencies are looking forward to generating revenues by awarding OMT contracts. Such revenue is planned to be used to upgrade other roads, and/or for maintenance of roads with low-volume traffic. OMT projects provide opportunity for firms from the private sector who are not willing to take up construction risk and cannot bring in large investments, but can take traffic risk.

From a developer's perspective, OMT projects offer an opportunity to synergise existing projects by taking up OMT contracts on the same corridor. From an investor's perspective, such projects are equivalent to design, build, finance, operate and transfer (DBFOT) toll-based concessions in terms of traffic risk but without construction risk. Investments in such projects would carry benefits similar to investments in DBFOT (toll) projects during the operations period. However, OMT projects have financial liabilities, principally towards road development agencies, unlike capital-intensive DBFOT (toll) projects, where financial liabilities of the project are borne by the road



development agencies as well as by lenders. On the other hand, the ticket size of OMT projects is smaller, so a pool of such projects is required to attract larger investors. The creation of such a pool of projects has other advantages such as the hedging of traffic risk. The medium concession period in OMT projects (5 to 10 years) is another factor that might attract private equity funds to such schemes.

The typical bidding process for an OMT project has been highlighted below:

#### Bidding process of NHAI

NHAI introduced the OMT model for roads in India and since then has awarded the maximum number of OMT projects. We have provided below the bidding process specified by NHAI for awarding OMT projects.

NHAI awards OMT projects under a two-stage process - qualification stage and bid stage.

#### 1) Qualification stage :

- NHAI solicits applicants' qualifications through the request for qualification (RFQ) document, for a prefixed number of OMT projects and road length, to ease the process at the bid stage.
- The aim of the qualification stage is to evaluate the technical and financial capability of the applicants and decide their eligibility for various categories of OMT projects based on estimated project cost. Estimated project cost is specified by NHAI for all OMT projects and includes all costs expected to be incurred during the project such as cost of major / minor maintenance works, construction of toll plazas, manpower cost, and incident management costs.
- At the time of applying for qualification, the applicant is expected to indicate the estimated project cost for which he wishes to be qualified, which should be more than Rs 200 million.
- At the end of the qualification stage, NHAI gives out a list of qualified applicants along with specific estimated project costs which qualifies them for participation in the bidding stage. The qualification is typically valid for 12 months.
- To be eligible for qualification and short listing, an applicant is expected to fulfil certain minimum technical and financial criteria:
  - Technical capacity The applicant should have experience of five financial years, prior to the date of application, of paying or receiving payments for construction or paying for development or collection and appropriation of revenues of PPP projects in the highways\* or core sectors\* (with capital cost of more than Rs 50 million).
  - **Financial capacity** In the financial year preceding immediately, the applicant is required to have minimum net worth of the following amounts:
    - For an estimated project cost of less than Rs 20 billion 25% of the estimated project cost
    - For an estimated project cost between Rs 20 and 30 billion Rs 5 billion plus 50% of the amount by which the estimated project cost value exceeds Rs 20 billion



 For an estimated project cost value of more than Rs 30 billion – Rs 10 billion plus 100% of the amount by which the estimated project cost value exceeds Rs 30 billion

In the case of a consortium, the combined technical and financial capacity of the members is evaluated.

- The concessionaire is required to engage an experienced O&M contractor or hire qualified and trained personnel to undertake operation and maintenance activities.
- No separate applications are needed for qualification for OMT projects, which are part of RFQ.
- A pre-application conference is also convened by NHAI, wherein applicants can seek clarifications as well as make suggestions for consideration by the authority.

\* - As per the RFQ recently published by NHAI authorities, the highways sector includes highways, expressways, bridges, tunnels and airfields; the core sector includes power, telecom, ports, airports, railways, metro rail, industrial parks/estates, logistic parks, pipelines, irrigation, water supply, sewerage and real estate development.

#### 2) Bidding stage:

- Unlike the qualification stage, where qualification is evaluated for multiple OMT projects at one go through RFQ, bidding is carried out separately for each OMT project.
- A request for proposal (RFP) is floated for every OMT project, post which the bidders (applicants qualified at the qualification stage) will be asked to submit their financial bids for the projects after detailed analysis of the project's value.
- Site detail report as well as concession agreements are also given out in this stage for perusal by the qualified bidders.
- The project is awarded to the bidder which quotes the maximum first year concession fee to be paid to NHAI or lowest O&M support required (in case toll revenues from the project are lower than operation expenditures). Till date, all awarded projects have resulted in significant concession fees being paid by concessionaires to NHAI.

#### Bidding process of state authorities:

Like NHAI, the Bihar State Road Development Corporation (BSRDC) and the Madhya Pradesh Road Development Corporation (MPRDC) follow a two-stage bidding process (qualification stage followed by bidding stage). In the first stage, the authorities qualify applicants through a request for qualification (RFQ) process, based on their technical and financial strength. However, unlike NHAI, which undertakes qualification of a number of OMT projects in one single process (through an RFQ stage), qualification for every single OMT project of MPRDC and BSRDC is typically carried out separately. In the second stage (the bidding stage), which mirrors the NHAI process, bids are invited from qualified applicants and the project is awarded to the bidder which quotes the maximum concession fee or minimum O&M support from the authority.



The Karnataka Road Development Corporation (KRDC), on the other hand, follows a single-stage bidding process wherein qualification and evaluation of financial bids are undertaken.

#### v. Toll, operate and transfer (TOT)\*

The TOT model is a new PPP model under consideration by NHAI to spur private participation in the roads sector. In this model, globally, the concessionaire pays a one-time concession fee upfront (lump sum) in the operations and tolling phase. The TOT concessionaire will then be allowed to operate and toll the project stretch for the concession period. Any capital improvement required may be taken up by the concessionaire as a part of the agreement in the TOT model. However, in the Indian context, these elements may be modified by NHAI.

The key differences between the tolling and TOT models can be summarised as below:

- In the tolling model, the concession period is typically of a shorter duration (around one year for NHAI projects) whereas in the TOT model, concession periods are of longer duration (in excess of 25 years as observed globally).
- In the TOT model, the concessionaire has the responsibility to operate the project stretch which is not the case in the tolling model.

As of September 2015, NHAI is still considering the merits and demerits of the model before implementation.

\*Note: The TOT model is still under consideration by NHAI and all information mentioned here is based on the information present on NHAI website.

#### D) Key parameters of new MCA and bidding process

#### **Concession structure- NHAI projects**

The new MCA for BOT-toll based projects, which identifies risks and specifies terms and conditions for risk-sharing between the private players and the government, has been prepared.

#### **Awarding of contracts**

As per the recommendations of the B K Chaturvedi Committee Report, future road projects would be awarded on BOT-toll, BOT-annuity and cash contracts concurrently, and not subsequently.

#### Bidding variable to be the grant expected from NHAI

The selection of the concessionaire, under the new MCA, is based on open competitive bidding. All project parameters such as the concession period, toll rates, price indexation and technical parameters are clearly stated upfront. Pre-qualified bidders are required to specify only the amount of grant sought by them. The bidder who seeks the lowest grant wins the contract. In some cases, instead of seeking a positive grant, a bidder may offer a negative grant or offer to share project revenues with NHAI. In that case, the bidder offering the "highest negative grant"/ revenue share wins the contract. (*Note: a grant is paid by the authority to the concessionaire; by extension, a negative grant is paid by concessionaire to the authority*).



#### Grant

The maximum grant provided will be equal to 20% of the project cost. In case the grant is inadequate for making a project commercially viable, an additional grant up to a maximum of 20% of the project cost may be provided to the concessionaire. As per the recommendations of the B.K Chaturvedi Committee Report, the entire grant would be disbursed to the concessionaire during the construction period.

#### Concession fee (premium)

As per the recommendations of the B K Chaturvedi Committee Report, the concession fee is the amount the concessionaire agrees to share with NHAI out of the revenues of the road project on the date of commercial operations (COD). The premium would increase by 5% in each year of the concession period.

#### Concession period

The concession period is generally expected to be 20 years, but may vary depending on the volume of existing and projected traffic for specific projects.

Partial traffic risk mitigation provisions

The provisions provide for an increase in the concession period by 1.5% (subject to a maximum of 20%) for every 1% of shortfall in traffic. The provision that provides for reduction in the concession period with increase in traffic has been removed in the interest of road players and bankers.

• Modification in the termination clause

As per the recommendations of the B K Chaturvedi Committee Report, if the average daily traffic in any accounting year exceeds the designed capacity of the project highway, a detailed project report (DPR) would be prepared to augment the capacity of the stretch, yielding an assured post-tax return on equity (equity IRR) of 16% to the concessionaire. Also, a maximum extension in the concession period to the extent of five years would be allowed to the concessionaire. The authority may then issue a notice to the concessionaire to undertake capacity augmentation within six months of the notice. If the concessionaire refuses to augment capacity, the authority may thereafter issue a termination notice.

#### Construction period

The time required for construction (typically 24-30 months) is included in the concession period. A concessionaire starts earning revenues from COD, and this gives the concessionaire an incentive for early completion of construction.

#### Financial closure

A time limit of 180 days is set for achieving financial closure by the concessionaire. In the event of failure, the bid security is forfeited.



NHAI has introduced an additional condition for bidding road projects. For a project with cost less than Rs 30 billion, developers would be barred from bidding if financial closure on their other projects is pending in three or more NHAI BOT projects as on bidding date. For a project cost equal to or more than Rs 30 billion, a bidder will not be eligible if financial closure is pending in two projects. However, if a bidder convinces NHAI about the surety of arrangement of funds for the project, it can bid for more projects.

#### Conflict of interest

As per the recommendations of the B K Chaturvedi Committee Report, common shareholding or other ownership interest in companies has been increased from 5 to 25% of paid-up and subscribed share capital.

#### **Obligations of NHAI**

As per the recommendations of the B K Chaturvedi Committee Report, the obligations of NHAI are as follows: (i) acquire and hand over possession of 80% of the land required for the project, till the issuance of the letter of award; the balance 20% is to be handed over within 90 days of the award of the project, (ii) obtain all environmental clearances for the project before financial closure is achieved, and (iii) ensure that no competing road is constructed where NHDP is being implemented. NHAI will have to compensate the concessionaire if this is breached.

#### Exit policy

As per the new policy passed in May 2015, concessionaires for projects awarded pre as well as post 2009 can exit a project completely post two years of project completion. The new policy allows developers of existing and future projects to sell or transfer their complete 100% stake in the special purpose vehicle (SPV) formed for the project, without having to create a new SPV. The exit by the developer, however, can be effected only in consent with the lenders and NHAI.

This is in contrast to the earlier policy whereby developers were required to hold at least 51% equity during construction and 26% equity stake up to two years after the commercial operations date. Additionally, pre-2009 concessionaires could exit only 74% of their stake in any project after two years of the commercial operations date.

#### Substitution

In June 2013, CCEA approved the proposal to facilitate substitution of concessioners in ongoing and completed National Highways projects. As per the proposal, the existing concessioners are permitted to divest their equity in totality in ongoing or completed projects. However, subsequent to the substitution, the leading substituting entity will be required to maintain at least 51% equity holding in the project SPV. The decision to permit substitution will be taken by lenders in consent with NHAI.



#### Technical capacity

As per the recommendations of the B K Chaturvedi Committee Report, the technical capacity of a developer should be equivalent to the project cost of a particular road project.

#### Financial capacity

Currently, the bidder/consortium is required to have net worth equivalent to at least 25% of the project cost. As per the latest amendment, for projects up to Rs 20 billion, the consortium will need to have net worth of 25% of the capital cost of the project; for projects worth between Rs 20 billion and Rs 30 billion, net worth requirement will be 50% of the capital cost of the project plus Rs 5 billion. The company implementing projects beyond Rs 30 billion will need to have net worth equivalent to the project cost plus Rs 10 billion.

#### Amendments to MCA as on September 8, 2015

The amendments released on September 8, 2015, address the issues of delays in execution by bringing in clarity by fixing a clear timeline for project execution. For instance, if a project does not take off within a year, then it will be deemed to have terminated and if the concessionaire is at fault, then 1% of the total project cost (tpc) will be encashed from his security deposit. This is a step in the positive direction in terms of preventing past experience of huge stalled projects. However, the MCA remains silent on any penalty to be levied on an authority for causing such default.

Secondly, lenders will now have more comfort in lending for national highway projects. The MCA will now allow for back-ending of premium payments, so premium payments will start from the fourth year post completion date (COD). This brings significant relief to both developers and lenders as most projects have debt-service coverage ratios of less than one for the initial three to four years of a project. The debt service coverage ratio (DSCR) can jump significantly for projects with high premium payments. In addition, the authority will provide revenue shortfall loans in cases where the project revenue is impacted by specific events triggered off by judicial pronouncements. All this is set to change the script for projects that would be awarded post the MCA amendments.

Users' interests have also been protected by ensuring that the developer does not increase toll rates prior to the official notification, and by a sum more than what is specified in the notification. Further, in case of higher traffic, the developers will have to spend on maintenance to augment the vehicle-carrying capacity of the road, failing which the developer will have to pay a penalty.



#### Important changes to the MCA (September 2015) and their impact

Ammendment	Previous clause	Current clause	Impact
Premium payments	To begin from Year One of the completion date (COD)	To begin from Year four of COD and increase by 3% till the 10th year, and 8% per year until the end of the concession period	Will help developers and lenders reduce cash flow mismatches
Equity contribution by authority	Equity support should not be more than the equity of the developer nor can it exceed 20% of the project cost	Equity support (including O&M) by authority shall not be more than two times the promoter's equity, and cannot exceed 40% of the project cost	Facilitates higher equity support by authority, especially since most BOT projects awarded in Q1 of current fiscal are on grant
Revenue shortfall Ioan	Revenue shortfall loan available for political events, default impacting cash flows	Revenue shortfall loan available additionally for judicial pronouncements impacting cash flows	Will improve the scope to avail of revenue shortfall Ioan
Termination of projects	No provision for deemed termination	There will be deemed termination if the appointed date is not within one year of the agreement date	Will reduce the number of projects stuck due to of lack of progress in work
Maintenance obligations	No provision for higher traffic beyond the capability designed. If maintenance obligations are not met, a penalty of 0.5% of the average daily toll, and 0.1% of the cost of repair for the balance concession period (whichever is higher), will be levied.	Added obligations if traffic is higher than designed capacity. If the concessionaire fails to repair or rectify defects then the authority will levy penalty for each day of delay at 5% of the average daily toll and 1% of the cost of repair, whichever is higher, for the balance concession period.	Will fix responsibilities for maintenance on developer
Toll fee notifications	If the toll collected or displayed is in excess of notified fees, the surplus needs to be deposited along with penalty equal to 25% of the excess amount	If the toll collected or displayed is in excess of notified fees, the excess amount, along with penalty equal to 200% of such excess amount, will have to be deposited	Will prevent misuse of toll collection rights
Data on toll and traffic collection	Not present	Install appropriate mechanism to ensure real -time traffic data count and corresponding revenue collection	
Refinancing obligations	Not present	NHAI shall permit and enable concessionaire to secure refinancing in whole or in part	Will enhance lender comfort

Source: MoRTH, CRISIL Research



#### E) Overview of new Tolling Policy (2011)

#### Toll Act

The central government is authorised to levy a fee (toll) under Section 7 of the National Highways Act, 1956 for public-funded projects and under Section 8-A of the said Act, for private investment projects. The government can levy fees on all sections of National Highways (irrespective of four or two lanes), tunnels, bypasses and bridges with specific cost criteria.

#### Fee structure

Toll charges are based on rates notified by the government. The fee for use of a section of the national highways of four or more lanes for the base year 2007-2008 shall be the product of the length of such a section multiplied by the rates specified hereunder.

#### Toll rates for 4-lane national highways

Vehicle category	Rs/km
Cars, Jeep, Van, Light Motor vehicle	0.65
Light Commercial Vehicle	1.05
Bus or Truck	2.20
3-axle commercial vehicle	2.40
Heavy construction machinery, multi axle vehicles (MAV) 4 to 6 axles	3.45
Oversized vehicles 7 or more	4.20

#### Source: PIB, CRISIL Research

The rates will be revised every year, effective from 1<sup>st</sup> April as per the following rules:

- Increase of 3% without compounding (on base rates of 2007-08)
- 40% of the increase in wholesale price index (WPI) over the previous year

Other features of the new tolling policy include the following:

- Uniform rates for public and private-funded projects
- Fee for a permanent bridge, bypass or tunnel costing Rs 0.1<sup>1</sup> billion or more will be determined separately and that of NH length will be calculated separately.

In 2013, 2014 and 2015, some amendments were made to the National Highway Fee (determination of rates and collection) Rules 2008. These are:

<sup>&</sup>lt;sup>1</sup> Separate toll rates may be prescribed for standalone bridges, ROBs, RUBs, bypasses, tunnels not forming part of corridor as also ring roads, expressways and port connectivity or such special projects. The threshold level for levy of user fee of standalone structures shall be Rs 0.1 billion.

For structures like bridges, ROBs, RUBs, bypasses, tunnels etc, forming part of corridor, the threshold level for levy of user fee shall be Rs 0.5 billion. The fee rates of such sections shall be determined by deducting the length of such structures and adding the fee rates of the structures



- In the case of a section of a four-lane highway which has been taken up for upgradation to six-laning, the increase in rate of fee shall be limited to 75% of the fee specified as revised as per applicable rules calculated on and from the date of commencement of the work relating to upgradation, till the date of completion of the project according to the agreement entered into with the concessionaire without any annual revision. No user fee shall be levied for the delayed period between the date of completion as per the agreement entered into with the concessionaire and the date of actual completion of the project. For the purposes of this rule, any provisional completion of the project shall not be treated as completion of the project.
- The rate of fee for use of an expressway shall be 1.25 times the rate specified in the applicable rule.
- In the case of private investment projects, the rate of fee shall be as specified under the applicable rule or such lower rates as the concessionaire may determine by giving public notice to the users, specifying in all or any category of vehicles.
- The rate of fee for use of a standalone structure as well as a structure forming part of a linear highway/expressway shall be calculated by converting the length of structure into an equivalent length of highway/expressway, by multiplying by a factor of ten, provided that structure of 60 meters of length or less, on a linear highway/expressway will be considered as a part of normal length of highway/expressway for calculation of fee.
- In the amendments of December 2013, NHAI empowered the concessionaire to collect 10 times the applicable fee from overloaded vehicles. The December 2015 amendments further allowed concessionaire to stop the vehicles plying on the section of National Highway without payment of fee due. Any vehicle loaded in excess of its maximum permissible gross vehicle weight (GVW) is not permitted to use the national highway or cross the toll plaza till the excess load is removed or a fee of 10 times the applicable amount is paid. Moreover, the concessionaire can detain the vehicle till all dues are cleared.



#### F) Financial incentives for road developers

- Under section 80 IA of the Income Tax Act, profits and gains derived by an undertaking are subject to 100% deduction for 10 consecutive assessment years out of 20 years beginning from the year in which the undertaking begins to operate the business provided such profits and gains are derived from the business of: 1) developing, 2) operating and maintaining or 3) developing, operating and maintaining a road including, toll road, a bridge; a highway project including housing or other activities being an integral part of the highway project
- Deduction up to 40% of the income from financing of the infrastructure projects is available provided the amount is kept in a special reserve.
- On certain identified high-quality construction plants and equipment, the import duty has been completely exempted for public-funded needs.
- Import of bitumen is now permitted under the Open General License.
- External commercial borrowings are permitted up to 35% of the project cost.

#### G) Key snippets

In terms of institutional framework, the NITI Aayog (which replaced the Planning Commission) is the apex body for formulating policies, programmes, and development and resource planning for the roads sector.

- Duties related to the development and maintenance of National Highways and rural roads are the responsibility of the MoRTH and MoRD, respectively.
- Implementing agencies for national highways, state roads and rural roads are NHAI, state PWDs and road development corporations and panchayats, respectively.

To encourage and facilitate private sector investment and participation in the roads sector, the central government has undertaken certain policy measures and provided certain fiscal incentives within the sector such as:

- 100% FDI in road sector projects
- Higher concession period (up to 30 years)
- Provision for capital subsidy of up to 40% of the project cost to make projects commercially viable
- Permission to divest stake in ongoing and completed national highway projects awarded under the PPP model at any time after securing the bid
- Permitting loans for PPP projects to be considered as 'secured' subject to certain conditions
- Amendments to the Model Concession Agreement released in September 2015 to address issues of delays in project execution as well as to spur private participation through simplification of the exit policy and back-ending of premium payments. Allowing greater contribution by the authority is also another positive step. Further, stringent penalties on non-compliance of maintenance contracts and collection of real-time traffic data would lend clarity and fix responsibility appropriately. These changes will improve the confidence of both developers and lenders in investing in the sector.

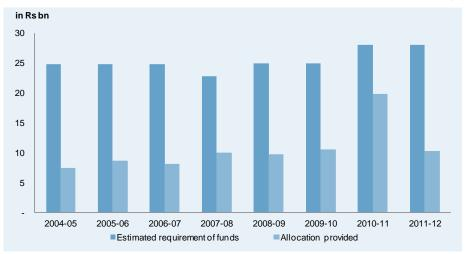


### 4. KEY TRENDS IN OMT BUSINESS MODEL

#### A) Overview of OMT business model

In the past, both state and National Highways have attracted significant investments for their development. Stretches that were developed under public private (PPP) model are currently being maintained to the desired performance standards by the concessionaire. However, stretches that were developed by the utilisation of public funds need to be maintained at adequate service levels by the respective national or state authority.

Repair and maintenance work on these public funded stretches is being carried out annually as per availability of funds, extent of damage etc., to keep these highways suitable for public use. However, in the past, repair and maintenance of roads has not received the attention it requires, primarily due to the lack of funds, which has been made available for Operation & Maintenance (O&M) activities. For National Highways, over 2004-05 to 2011-12, the actual allocation of funds for repair and maintenance was less than 50% of the estimated requirement. This has resulted in available funds being allocated over a large number of National Highway projects as well as insufficient allocation of funds to the state for repair and maintenance of state highways.



Details of estimated fund requirements for maintenance & repair of National Highways & actual allocation

Note: Information available only up to 2011-12

#### Source: Press Information Bureau- Gol, MoRTH

Taking cognizance of the dearth of budgetary outlays for maintenance of roads (highways) as well as the growing traffic in the country, a new concept was introduced to tap the private sector's efficiencies in operation, tolling and maintenance as the service life of road infrastructure depends primarily on timely maintenance. The new concept - OMT (Operate, Maintain and Transfer) model was introduced by NHAI in 2009 for select existing and near completion four-lane National Highways. Earlier, the tasks of user fee (toll) collection and maintenance of highways were entrusted with tolling agents / operators and sub-contractors, respectively. These tasks were integrated under the OMT concessions; *an OMT contract hence is a fusion of two contracts – a tolling contract and a contract for O&M.* 



#### Key features of the OMT Model

#### Scope of an OMT contract

Under the OMT on PPP basis, the primary objective is to outsource the operation and maintenance of the road to a private entity for a definite concession period. The basic principles of OMT are similar to Build, Operate and Transfer Toll model (BOT-Toll) with construction, operation & maintenance and tolling of highway reduced to merely operation & maintenance and tolling of highway.

A concession agreement is signed between the OMT concessionaire and the government authority (NHAI / state road development corporations etc.) which includes, just like BOT (Toll) contracts, periodic and performance based maintenance, toll collection, construction of additional project facilities (such as toll plazas, bus shelters etc.), road property management and incident management for the project section handed over to the concessionaire under OMT contract.

Therefore, scope of work for an OMT project includes the following:

- Operation and maintenance of the project section.
- Toll collection.
- Construction of project facilities such as toll plaza, street lighting etc.
- Any major maintenance works (as may be necessary in some cases).

#### **Concession period**

The concession period is identified on project specific basis but typically, for NHAI projects, it is 9 years (although a few 6-year contracts have also been awarded), after which the concessionaire has to transfer the project stretch back to the government authority. The concession period is linked to periodic maintenance cycle of the project highway and is almost equal to the life of renewal work i.e. concession period is chosen such that an OMT contract ends before the necessity to upgrade the project stretch from 2 lane to 4 lane or 4 lane to 6 lane etc. arises.

#### Revenue model of an OMT project

#### Revenue stream for OMT concessionaire

The concessionaire is authorised through Government Gazette notification to levy, collect and retain user fee from road users, which forms the revenue stream for the concessionaire. User fee to be collected on the given stretch is fixed by the authority and is increased in the successive year as per the changes in Wholesale Price Index (WPI).

As per the New Tolling Policy in 2011, the methodology for revision of toll rates is as below:

Fixed 3 per cent + 40 per cent of change in WPI

#### Revenue stream for government authority

The selection of the concessionaire is based on competitive bidding where selected bidders specify the concession fee offered by them to the authority or in some cases O&M support required - in case their operational expenditures



exceed the toll revenues expected. Typically, we have seen that all OMT projects that have been awarded till date have resulted in the government authority receiving concession fee.

#### Risk sharing under OMT contract

The commercial and technical risks associated with operation and maintenance such as traffic risk, toll collection risk and financing risk are typically allocated to the concessionaire whereas political risk is allocated to the government authority, as it can handle it better. Construction risk is relatively lower for OMT projects when compared to BOT / EPC projects.

#### **Risk sharing mechanism under OMT contracts**

Type of Risk	Allocation	Details
Traffic Risk	Concessionaire	Entire traffic risk is to be bore by the private concessionaire
Toll Collection Risk	Concessionaire	Entire toll collection risk is to be bore by the private concessionaire
Financing Risk	Concessionaire	-
Political Risk	Government Authority	All direct and indirect risk are allocated to the government authority

Source: CRISIL Research

OMT projects have financial liabilities, principally towards road development agencies, unlike capital-intensive DBFOT (toll) projects, where financial liabilities of the project are towards both road development agencies and lenders.

#### Prerequisite to an OMT contract

Under the Model Concession Agreement (MCA) for OMT, it is envisaged that before the start of the concession period of an OMT contract, the project stretch being awarded should be amenable to tolling and all major construction works should have been completed. However, the project stretch may require construction of facilities such as toll plazas, truck by-lanes, truck shelters, weigh scales etc., which typically should not hold up tolling.

#### Supervision by authority

The government authority undertakes the supervision and monitoring of the O&M work by appointing an independent engineer (a qualified firm), which is selected through a separate bidding process.

#### Key drivers of the OMT Model

The OMT Model, apart from bridging the significant gap of lack of funds available for operation and maintenance of roads (highways) in India, also provides certain other advantages, which have been listed below:

- 1) Under OMT contracts, the efficiency of the private sector in toll collection and O&M is leveraged. This typically leads to a decrease in costs as well as increase in revenues owing to a reduction in leakage of toll.
- 2) Under an OMT contract, a concessionaire is awarded O&M and tolling of a project stretch, for a typical duration of 9 years. This significantly reduces the administrative efforts of the awarding agency, as earlier the authorities (NHAI, state agencies etc.) used to hire two separate agencies every year, one for tolling and the



other for O&M of a project stretch. (standalone tolling or O&M contracts are typically for a smaller contract period of around 1 year).

3) All OMT projects that have been awarded till date have resulted in the premium (concession fee) being shared by the concessionaire with the awarding authority (NHAI / state authority). Revenue generated through premium sharing can be used for development of other road corridors.

#### B) Key trends in OMT business model and list of key projects bid for

**Prior to 2009**, NHAI used to invite bids for tolling and O&M of National Highways separately. Contracts were awarded, typically for a year, to two separate agencies, one for undertaking O&M activities and the other for undertaking tolling, and hence required significant administrative efforts.

**In 2009**, primarily owing to a dearth of funds available for maintenance of highways and tapping the gains of PPP model, NHAI introduced OMT concept for National Highways, which were constructed through public funding - predominantly stretches developed in the Golden Quadrilateral (GQ) and North-South–East-West (NSEW) corridor (under NHDP Phase I & II).

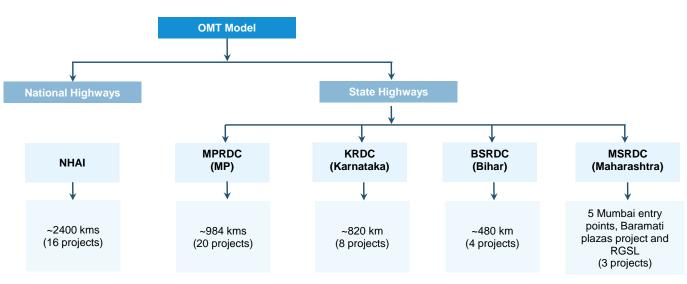
Between 2009-10 and 2014-15, NHAI has awarded a total of around 2,400 km of National Highways (around 12 projects) to be maintained on OMT basis.

Apart from NHAI, OMT models have also been adopted by a few large Indian states, where state road development authorities have invited bids / awarded state highway stretches to be operated and maintained on OMT basis. Key state authorities that have adopted OMT concept in India are Maharashtra State Road Development Corporation (MSRDC), Madhya Pradesh State Road Development Corporation (MPRDC), Karnataka Road Development Corporation (KRDC) and Bihar State Road Development Corporation (BSRDC).

- In 2009-10, MSRDC invited bids for (and awarded) securitization of 5 entry points for Mumbai toll plazas (Airoli, Mulund, Vashi, LBS Marg and Dahisar) and maintenance of 27 major flyovers on OMT basis. Further, in 2010-11, MSRDC invited bids for (and awarded) OMT of 5 toll plazas in Baramati. In 2013-14, MSRDC invited bids for (and awarded) O&M of Rajiv Gandhi Sea link (RGSL) on OMT basis. There are no publicly announced projects of MSRDC in 2014-15 and 2015-16 (till 30<sup>th</sup> November 2015).
- In 2012-13, MPRDC invited bids for around 940 km of state highways (under 11 projects) to be maintained on OMT basis while in 2013-14 bids for around 550 km of state highways (under 11 projects) were invited of which 238 km were repeats from the previously invited bids. In 2014-15, MPRDC has invited bids for 434 km (9 projects). Moreover, in 2015-16 (till 30<sup>th</sup> November 2015), MPRDC has invited bids for 865 km (16 projects).
- In 2013-14, KRDC and BSRDC have invited bids for around 820 km (fewer than 8 projects) and around 480 km (under 4 projects) of state highways stretches, respectively. There are no publicly announced projects of KRDC and BSRDC for 2014-15 and 2015-16 (till 30<sup>th</sup> November 2015).



#### Adoption of OMT model at national and state level



NHAI: National Highways Authority of India

MPRDC: Madhya Pradesh State Road Development Corporation

KRDC: Karnataka Road Development Corporation Limited

BSRDC: Bihar State Road & Bridges Development Corporation

MSRDC : Maharashtra State Road Development Corporation

RGSL : Rajiv Gandhi sea link

Note : Length of projects of NHAI and state authority lengths are based on projects for which bids have been invited

Source: NHAI, respective state RDC website, CRISIL Research

# Adoption of OMT Model by NHAI: Around 2,400 km of National Highway length is currently tolled, operated and maintained (as of 2014-15)

#### Summary of OMT projects bid out by NHAI till 2014-15

	Length o	n of projects (in km)		No of projects			Estimated project cost (in Rs. Billion)		
Authority Name	2009-10 & 2010-11	2011-12 to 2014-15	Total	2009-10 & 2010-11	2011-12 to 2014-15	Total	2009-10 & 2010-11	2011-12 to 2014-15	Total
National Highways Authority of India (NHAI)	960	1,440	2,400	6	10	16	3.7	8.3	12.0

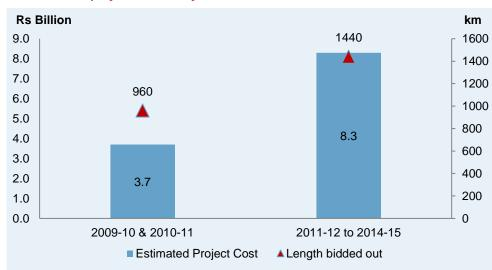
Note: All details are on awarded basis.

#### Source: CRISIL Research

In the first phase, year 2009-10 and 2010-11, NHAI bid out a total length of around 960 km (under 6 projects) of National Highways to be maintained on OMT basis. Approximately 50% of the length was bid out for a concession period of 6 years, whereas the other 50% was bid out for a concession period of 9 years. Under phase 1, the total



concession fee that was received by NHAI was around Rs 2.6 billion whereas the estimated project cost of the OMT projects was around Rs 3.7 billion.



#### Details of OMT projects bid out by NHAI

#### Source: CRISIL Research

#### List of OMT projects awarded by NHAI during Phase 1 (2009-10 and 2010-11)

Name of OMT Package	State	Concession Period	Length (Km)	Estimated Project Cost (Rs. Million)
O&M of Palanpur-Radhanpur Section of NH-14 and Radhanpur-Samakhiyali Section of NH- 15 under OMT basis under OMT basis	Gujarat	9 years	260	1,840
O&M of Porbandar-Bhiladi-Jetpur Section of NH-8B under OMT basis	Gujarat	9 years	116	770
O&M of Chittorgarh-Kota section of NH-76 under OMT basis	Rajasthan	6 years	161	230
O&M of Swaroop-Pindwada Section of NH-14 and Pindwada-Udaipur Section of NH-76 under OMT basis	Rajasthan	6 years	120	160
O&M of Kota to Baran Section of NH-76 under OMT basis	Rajasthan	9 years	104	540
O&M of Baran-Shivpuri section of NH-76 and Shivpuri-Jhansi section of NH-25 under OMT basis	Rajasthan, Madhya Pradesh and Uttar Pradesh	6 years	196	190
Total			960	3,700

#### Source: NHAI, CRISIL Research

In phase 2, during the last three years i.e., 2011-12 to 2014-15, total length bid under OMT model by NHAI, jumped from 960 km (under phase 1) to around 1,440 km. A total of 10 projects were awarded on OMT basis during phase 2, compared to 6 projects awarded under Phase 1.

Further, under this phase, the estimated project cost increased from around Rs 3.7 billion (under phase 1) to around Rs 8.3 billion. Concession period of all OMT contracts bid out during the last two years is 9 years. A sharper rise in concession fee and project cost between the two phases when compared to the increase in length on OMT can be attributed to factors like inflation, increase in average years on which the stretches were given out on OMT (from 6-9 years in Phase 1 to 9 years in Phase 2), better traffic on phase 2 stretches etc.

#### List of OMT projects awarded by NHAI during Phase 2 (2011-12 to 2014-15)

Name of OMT Package	State	Concession Period	Length (Km)
O&M of Madurai-Tirunelveli- Panagudi –Kanniyakumari Section of NH-7 on OMT basis	Tamil Nadu	9 years	243
O&M of Chennai by- pass on OMT basis	Tamil Nadu	9 years	33
O&M of Trichy Bypass to Tovaramkurchi- Madurai section of NH-45B on OMT Basis	Tamil Nadu	9 years	125
O&M of Kanpur-Lucknow section of NH-25 and Lucknow Bypass stretch of NH-56A & 56B and Lucknow-Ayodhya Section stretch of NH-28 on OMT Basis	Uttar Pradesh	9 years	217
O&M of Ayodhya – Gorakhpur Section of NH-28 on OMT Basis.	Uttar Pradesh	9 years	118
O&M of Kolaghat- Haldiya section of NH-41 on OMT basis	West Bengal	9 years	52
O&M of Hyderabad-Bangalore section of NH-7 on OMT basis	AP & Karnataka	9 years	251
O&M of Lalitpur-Sagar-Lakhnadone section of NH-26 on OMT basis	Uttar Pradesh and Madhya Pradesh	9 years	325
O&M of Guwahati Daboka section on OMT Basis	Assam	9 years	205
O&M Borkhedi-Jam-Wadenar of NH7 on OMT basis	Maharashtra	9 years	57
O&M of Agra-Gwalior section on OMT basis	UP, Rajasthan and Madhya Pradesh	9 years	95
O&M of Allahabad Bypass of NH-2 on OMT basis	Uttar Pradesh	9 years	85
O&M of Four Lane of Section of NH-1A starting from km 4.230 (Jalandhar) to km 117.750/ 4.000, km 4.000 to km 97.200/0.000 and km 0.000 to km 15.000 i.e. end of Jammu Bypass on OMT Basis	Punjab, Himachal Pradesh and Jammu & Kashmir	9 years	222
Total			2,028

Note: The above list also includes the projects that have been awarded but cancelled

#### Source: NHAI, CRISIL Research

# Adoption of OMT Model by state highways: Around 2300 km of state highway length is currently tolled, operated and maintained (as of 2014-15)

As of 2013-14, four states in India, viz, Maharashtra, Madhya Pradesh, Bihar and Karnataka, have adopted the OMT model.

#### Summary of OMT projects for MSRDC for which bids were invited

Authority Name	Project Name	Project Description
MSRDC	5 Mumbai entry points	<ul> <li>Securitization of 5 entry points for Mumbai toll plazas and maintenance of around 27 major flyovers on OMT basis, for a concession period of 16 years.</li> <li>Payment to MSRDC for this project was valued at Rs 21 billion</li> </ul>
MSRDC	Rajiv Gandhi Sealink (RGSL)	<ul> <li>Operation &amp; Maintenance of Rajiv Gandhi Sea Link (~ 5 km) and toll plaza</li> <li>&amp; collection of toll for a contract period of 3 years (156 weeks).</li> <li>Payment to MSRDC for this project was valued at Rs 2.65 billion</li> </ul>
MSRDC	5 toll points at Baramati	- Operation & Maintenance of 5 toll points at Baramati for a concession period of 19 years

MSRDC : Maharashtra State Road Development Corporation

Source: MSRDC, CRISIL Research



Authority Name	Length of projects (in km)			No of projects			Estimated project cost (in Rs billion)		
Authority Name	2013-14	2014-15	Total	2013-14	2014-15	Total	2013-14	2014-15	Total
MPRDC	550	434	984	11	9	20	n.a	n.a	n.a
KRDC	820	0	820	8	0	8	5	-	5
BSRDC	480	0	480	4	0	4	4	-	4
Total	1850	434	2284	23	9	32	9	0	9

#### Summary of OMT projects (except MSRDC) for key State authorities for which bids were invited

\*Estimated costs for projects invited for bids in February 2014 is not available.

MPRDC: Madhya Pradesh State Road Development Corporation

KRDC: Karnataka Road Development Corporation Limited

BSRDC: Bihar State Road & Bridges Development Corporation

Note: No bids were invited by KRDC and BSRDC in 2014-15

Source: State Authorities, CRISIL Research

Based on information available to CRISIL Research from the secondary public domain, below is the state-wise activity in relation to OMT projects

- In 2009-10, Maharashtra was the first state to invite bids for securitization of 5 entry points for Mumbai toll plazas (Airoli, Mulund, Vashi, LBS Marg and Dahisar) and maintenance of 27 major flyovers on OMT basis. The project was awarded in November 2010 for a concession period of 16 years. The payment to MSRDC for this project was valued at Rs 21 billion. Further, in 2010-11, MSRDC awarded OMT of 5 toll plazas in Baramati (around 22 km) for a concession period of 19 years. Also, in 2013-14, MSRDC had invited bids (and awarded) for OMT of Rajiv Gandhi Sea link (RGSL) for a concession period of 156 weeks i.e. around 3 years. The estimated cost of this project is around Rs 2.65 billion.
- In 2012-13, MPRDC invited bids for around 940 km (fewer than 11 OMT projects) of state highways to be operated and maintained on OMT basis for a concession period of 9 years. The estimated cost of these projects, as mentioned in the Request for Proposal (RFP) documents was around Rs 3.8 billion. In 2013-14, the state had successfully awarded around 200 km (of the total 940 km) of state highways on OMT basis. In 2013-14, MPRDC invited prequalification bids for around 550 km (fewer than 11 OMT projects) of state highways to be operated and maintained on OMT basis for a concession period of 9 years. Of the 550 km invited for bidding in 2013-14, 238 km were repeats from the previously invited bids.
- In 2014-15, MPRDC invited prequalification bids for around 434 km (9 OMT projects) of state highways to be operated and maintained on OMT basis for a concession period of 9 years. Of the 9 projects invited for bidding in 2014-15, all projects, except Budhni-Rehti-Nasrullaganj-Khategaon, were repeats from the previously invited bids. In 2015-16, till 30<sup>th</sup> November 2015, MPRDC invited prequalification bids for around 865 km (16 OMT projects) of state highways to be operated and maintained on OMT basis for a concession period of 9 years. Of the 865 km invited for bidding so far, 486 km were repeats from the previously invited bids.



#### List of OMT projects invited for bidding by MPRDC in 2013-14

Name of Project	State Authority	State	Length (Km)
OMT of Bhopal-Vidisha Road of SH-18	MPRDC	Madhya Pradesh	36
OMT of Vidisha-Kurwai Road of SH-19	MPRDC	Madhya Pradesh	75
OMT of Pachor-Shujalpur-Ashta-Kannod Road of SH-41 & 51	MPRDC	Madhya Pradesh	127
OMT of Nasrullagunj-Kosmi Road of SH-53	MPRDC	Madhya Pradesh	20
OMT of Gansore-Mandla Road of SH-49	MPRDC	Madhya Pradesh	51
OMT of Khalghat-Manawar Road of SH-38	MPRDC	Madhya Pradesh	43
OMT of Susner-Khilchipur Road of SH-14	MPRDC	Madhya Pradesh	51
OMT of Agar-Sarangpur Road of SH-41	MPRDC	Madhya Pradesh	51
OMT of Udaypura-Gadarwara Road of SH-44	MPRDC	Madhya Pradesh	33
OMT of Bareli-Piparia Road of SH-19	MPRDC	Madhya Pradesh	39
OMT of Bargawan-Bedhan (MDR)	MPRDC	Madhya Pradesh	28
Total for MPRDC			550

MPRDC: Madhya Pradesh State Road Development Corporation Source: State Authority, CRISIL Research



#### List of OMT projects invited for bidding by MPRDC in 2014-15

Name of Project	State Authority	State	Length (Km)
OMT of Pachor-Shujalpur Road of SH-41	MPRDC	Madhya Pradesh	82
OMT of Nasrullagunj-Kosmi Road of SH-53	MPRDC	Madhya Pradesh	20
OMT of Khalghat-Manawar Road of SH-38	MPRDC	Madhya Pradesh	43
OMT of Susner-Khilchipur Road of SH-14	MPRDC	Madhya Pradesh	51
OMT of Agar-Sarangpur Road of SH-41	MPRDC	Madhya Pradesh	51
OMT of Udaypura-Gadarwara Road of SH-44	MPRDC	Madhya Pradesh	33
OMT of Bareli-Piparia Road of SH-19	MPRDC	Madhya Pradesh	39
OMT of Bargawan-Bedhan (MDR)	MPRDC	Madhya Pradesh	27
OMT of Budhni-Rehti-Nasrullaganj-Khategaon	MPRDC	Madhya Pradesh	88
Total for MPRDC			434

MPRDC: Madhya Pradesh State Road Development Corporation Source: State Authority, CRISIL Research

#### List of OMT projects invited for bidding by MPRDC in 2015-16 (Till 30 November 2015)

Name of Project	State Authority	State	Length (Km)
OMT of Bargawan-Bedhan Road (MDR)	MPRDC	Madhya Pradesh	27
OMT of Porsa-Mehgaon-Seondha Road (SH-19)	MPRDC	Madhya Pradesh	77
OMT of Pachore-Shujalpur-Ashta Road (SH-51 & SH-41)	MPRDC	Madhya Pradesh	80
OMT of Agar-Sarangpur Road (SH-41)	MPRDC	Madhya Pradesh	51
OMT of Susner-Khilchipur Road (SH-41)	MPRDC	Madhya Pradesh	51
OMT of Datiya-Dinara Road (SH-9)	MPRDC	Madhya Pradesh	27
OMT of Deshgaon-Khargone Road (SH-26)	MPRDC	Madhya Pradesh	64
OMT of Khargone-Barwani Road (SH-26)	MPRDC	Madhya Pradesh	85
OMT of Mandleshwar-Kasrawad-Khargon Road (SH-1)	MPRDC	Madhya Pradesh	45
OMT of Khalghat-Manwar Road (SH-38)	MPRDC	Madhya Pradesh	43
OMT of Udayapura-Silwani Road (SH-44)	MPRDC	Madhya Pradesh	29
OMT of Badi-Baktara-Shahganj-Budhni Road (SH-15)	MPRDC	Madhya Pradesh	59
OMT of Betul-Paratwada Road (SH-14)	MPRDC	Madhya Pradesh	69
OMT of Biaora-Maksudangarh-Sironj Road (SH-14)	MPRDC	Madhya Pradesh	88
OMT of Bareli-Piparia Road (SH-19)	MPRDC	Madhya Pradesh	39
OMT of Udaypura-Gadarwara Road (SH-44)	MPRDC	Madhya Pradesh	33
Total for MPRDC			865

MPRDC: Madhya Pradesh State Road Development Corporation Source: State Authority, CRISIL Research

Also, in 2013-14, KRDC and BSRDC invited bids for around 820 km (under 8 projects) and around 480 km (under 4 projects) respectively of state highways stretches, respectively, to be awarded on OMT basis. The total estimated project cost for bids invited by KRDC is around Rs 4.9 billion, whereas the same for BSRDC OMT projects is around Rs 4.1 billion. The concession period for KRDC projects is 9.5 years, whereas the same for BSRDC projects is 9 years.



 However, in 2014-15 and 2015-16 (till 30<sup>th</sup> November 2015 there are no publicly announced projects of MSRDC, KRDC and BSRDC for this period.

#### List of OMT projects of KRDC, BSRDC and MSRDC for which bids have been invited till 2014-15

Name of Project	State Authority	State	Length (Km)	Estimated project cost (Rs million)
OMT of road from Hungund to Belgaum via Bagalkot-Lokapur of SH-20	KRDC	Karnataka	175	1170
OMT of road from Hiriyur to Bellary of SH-19	KRDC	Karnataka	142	1160
OMT of road from Kalmala to Sindhanur of SH-23	KRDC	Karnataka	77	640
OMT of road from Krishna Bridge Lokapur of SH- 34	KRDC	Karnataka	55	490
OMT of road from Bilikere to Belur via Hassan of SH-57	KRDC	Karnataka	127	450
OMT of road from Hattigudur to Khadapur Jn and from Humanabad to Bidar of SH-19 &105	KRDC	Karnataka	76	430
OMT of road from Sankeshwar to Yeragatti via Gokak of SH-44 & 45	KRDC	Karnataka	75	380
OMT of road from AP Border (Medak) to Shahapur via Yadgir of SH-16	KRDC	Karnataka	93	190
Total for KRDC			820	4910
OMT of Gaya-Fatehpur-Rajauli section of SH-70 & Jehanabad-Rajgir- Parwatipur section of SH-71	BSRDC	Bihar	143	860
OMT of Sitalpur-Amnour-Siwan section of SH-73 & Vaishali-Sahebganj-Areraj section of SH-74	BSRDC	Bihar	187	1920
OMT of Darbhanga-Kamtaul-BaisathaMadhopur section of SH-75	BSRDC	Bihar	48	310
OMT of Kursela-Raniganj-Forbesganj section of SH-77	BSRDC	Bihar	103	1040
Total for BSRDC			480	4130
Securitization of 5 entry points for Mumbai toll plazas & maintenance of around 27 major flyovers on OMT basis	MSRDC	Maharashtra	~25	- *
Operation & Maintenance of Rajiv Gandhi Sea Link and toll plaza & collection of toll	MSRDC	Maharashtra	~5	_ **
OMT of 5 toll plazas at Baramati city	MSRDC	Maharashtra	-	-
Total for MSRDC			~30	-

\* - The lumpsum payment to MSRDC for the project was valued at Rs 21 billion (concession period of 16 years)

\*\* - The payment to MSRDC for the project was valued at Rs 2.6 billion (concession period of 3 years)

MSRDC: Maharashtra State Road Development Corporation

MPRDC: Madhya Pradesh State Road Development Corporation

KRDC: Karnataka Road Development Corporation Limited

BSRDC: Bihar State Road & Bridges Development Corporation

Source: State Authority, CRISIL Research



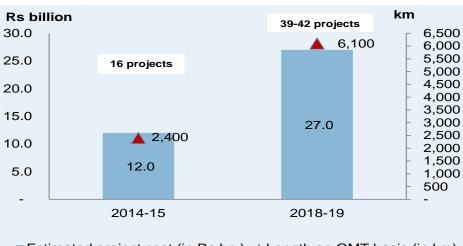
#### C) Outlook for OMT Model for NHAI and key states

#### Outlook from NHAI Projects: NHAI OMT stretch to more than double over next four years

NHAI initiated the process of awarding projects under OMT basis towards the end of 2009-10 and has awarded around 2,400 km on OMT till 2014-15. Based past trends as well as inputs from NHAI, we expect 3,700-3,750 km to be further added on OMT basis over the next four years (i.e. during 2015-16 to 2018-19). This would result in the total stretch under OMT model to more than double (~2.5 times) from the current 2,400 km to around 6,100 km by 2018-19. The total projects on OMT are expected to increase from the current 16 projects to 39-42 projects (assuming an average length of 145-155 km for an NHAI OMT project).

In terms of the market opportunity in value terms, we expect the OMT market to increase 2.3 times from the current Rs 12 billion to Rs 27 billion by 2018-19. Market in value terms indicates the estimated project cost.

#### For a detailed outlook on OMT market from NHAI please refer Chapter 8.



**OMT Market Opportunity from NHAI** 

#### Estimated project cost (in Rs bn.) A Length on OMT basis (in km)

Note: All figures of 2014-15 are based on CRISIL Research estimates

Market in value terms has been presented in terms of estimated project cost of the projects. We have assumed a 5% increase in project cost per year. Once the final terms and key parameters of TOT model such as scope of work, duration of the project, upfront payment conditions, etc. get finalised, the emerging market of TOT model is expected to gain some share from the forecasted market for OMT and/ Tolling.

#### Source: CRISIL Research Estimates

#### Outlook on state highway projects: State highway OMT stretch to increase by 1.7 times over next four years

In 2012-13, only Madhya Pradesh had invited bids for a total length of around 1,175 km (under 14 projects) of state highways to be operated and maintained on OMT basis. Of these around 240 km were recalled. In 2013-14 Madhya Pradesh, Karnataka and Bihar together had invited bids for a total length of around 1,850 km (under ~23



projects). In 2014-15, only MPRDC has invited bids for 434 km (9 projects). MSRDC, KRDC and BSRDC did not invite any bids during this period. Thus by end of 2014-15, bids for around 3,200 km of state highways to be operated and maintained on OMT basis had been invited. The estimated project cost for these OMT projects is around Rs 14 billion.

We expect the total stretch under OMT model (for which bids will be invited) to increase 1.7 times from around 3,200 km in 2014-15 to around 5,500 km by 2018-19. The total number of OMT projects (on bids invited basis) are expected to increase from around 30-35 projects in 2014-15 to 55-60 projects in 2018-19 (assuming an average length of 90-100 km for state authority OMT project).

In terms of the market opportunity in value terms, we expect the estimated project cost covered by OMT market to increase around 1.7 times from around Rs 14 billion in 2014-15 to around Rs 24 billion by 2018-19. Market opportunity in value terms indicates the estimated project cost.

#### For a detailed outlook on OMT market from state authorities please refer Chapter 9.



#### OMT Market Opportunity from key states

Estimated project cost (in Rs bn.) A Length on OMT basis (in km)

1. Length & market potential of OMT for 2014-15 and 2018-19 is based on the projects for which bids were/ are expected to be invited by the key state authorities.

2. For calculating the estimated project cost (EPC) for a state authority project, past average EPC per km for that authority has been used.

3. Market opportunity in value terms has been presented in terms of estimated project cost as provided by the authority at the bidding stage. We have assumed a 5% increase in estimated project cost per year.

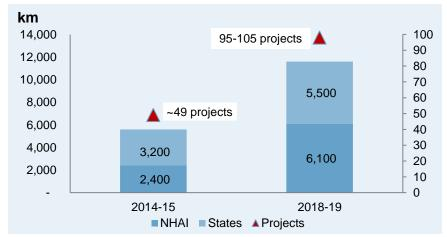
4. OMT opportunity for 2018-19 includes opportunity from states of Karnataka, Madhya Pradesh and Bihar.

Source: CRISIL Research Estimates

#### **Overall outlook: Overall OMT stretch to double over next four years**

CRISIL Research expects the total stretch under OMT model for NHAI and key states (combined) to double from around 5,600 km in 2014-15 to around 11,600 km by 2018-19. The total number of OMT projects is expected to increase from around 35 in 2014-15 to 95-105 in 2018-19.





#### OMT Market Opportunity from NHAI and key states (combined)

1. Length of OMT for key states for 2014-15 and 2018-19 is based on the projects for which bids were / are expected to be invited by the key state authorities.

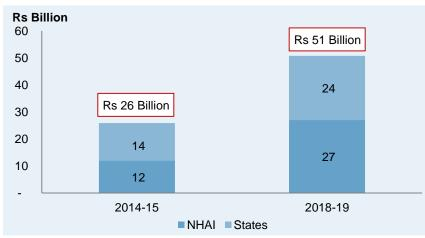
2. NHAI details are based on awarded data

3. Market opportunity in value terms has been presented in terms of estimated project cost as provided by the authority at the bidding stage. We have assumed a 5% increase in estimated project cost per year.

#### Source: CRISIL Research Estimates

In terms of market opportunity in value terms, we expect the OMT market from NHAI and state highways (combined) to almost double from the current Rs 26 billion to Rs 51 billion by 2018-19. Market opportunity in value terms indicates the estimated project cost.

#### OMT Market Opportunity from NHAI and key states (combined)



1. Market potential of OMT for key states for 2014-15 and 2018-19 is based on the projects for which bids were / are expected to be invited by the key state authorities.

2. NHAI details are based on awarded data

3. Market opportunity in value terms has been presented in terms of estimated project cost as provided by the authority at the bidding stage. We have assumed a 5% increase in estimated project cost per year.

#### Source: CRISIL Research Estimates



### 5. KEY TRENDS IN TOLL BUSINESS MODEL

#### A) Overview of Tolling Business Model

The construction/up gradation of national and state highways in India happens through two modes- Build Operate Transfer (BOT) and Engineering Procurement and Construction (EPC).

Build Operate Transfer – Toll (BOT Toll) and BOT (Annuity) are the two variants of the BOT model through which capital from private sector is invested in road development projects. In BOT (Toll) model, the concessionaire is required to meet the construction and operational costs along with periodic maintenance cost. The concessionaire recovers the investment along with interest and return on investment out of future toll collection. In BOT (Annuity) model, the concessionaire is required to meet the upfront cost of construction and expenditure on annual maintenance. Under this model, the concessionaire recovers the entire investment out of the annuities payable by the granting authority every year while right to toll lies with the contracting authority.

In the Engineering Procurement and Construction (EPC) model, the entire money required to build a road is spent by the government. Under this model, National Highways Authority of India (NHAI) holds the right to collect toll for National Highways and likewise state authorities for state highways and municipal corporation for city roads.

Leakage of traffic and toll collection reduces the collection volumes, which in turn affects the amount of capital that is invested in other road projects and thus the execution of these projects going ahead. To avoid leakage through toll evasion, fraud or technical faults NHAI, State Authorities and Municipal Corporations are increasingly awarding these contracts to private players. Three modes have been identified by NHAI for user fee collection.

#### User fee collection for projects built under EPC/ BOT (Annuity)

The modes recognised by NHAI for user fee collection on Public Funded Projects and BOT Annuity Projects are:-

- By Private Contractor calling competitive bids
- By engaging a DGR Sponsored Agency
- On OMT Concept basis

NHAI primarily adopts the user fee collection through private contractor by calling competitive bids. Under this mode, the authority invites bids for the toll plaza and the winner is selected on the basis of best revenue sharing deal. However, failure because of any reason in the above may result in engaging a Directorate General of Resettlement (DGR) Sponsored Agency. DGR is the nodal agency for finding employment for ex-servicemen. Under this contract, ex-servicemen get a fixed percentage of the toll collected as their commission. The second option of collection through DGR is utilised only till the road section is transferred to OMT concessionaire.



#### Key features of User Fee (Toll) Collection Model

#### Scope of toll collection contract

The primary purpose of a toll collection contract is to provide private players with the opportunity to toll highways, construction work of which has already been completed. As part of this agreement, maintenance of the highway does not come under the purview of the concessionaire unlike the arrangement for BOT and OMT, where road operation and maintenance are an integral part of the contract. Scope of toll collection contract includes:

- Right to collect toll on the respective stretch of road.
- To upgrade/provide necessary facilities required to facilitate toll collection (such as making necessary arrangements for power to ensure the proper functioning of the toll plaza including office equipment installation, maintenance and running all electric equipment, generator and bearing all the expenses during the entire period of the contract).

#### Concession period

Toll collection contract is typically of a short duration, which in case of NHAI, ranges from 3-12 months for roads constructed under EPC model and 24 months for roads constructed under BOT Annuity model. In case of state authorities, concession period typically extends from 12-36 months.

Example-

- Maharashtra State Road Development Corporation (MSRDC) typically awards tolling projects for a period of 36 months.
- Rajasthan State Road Development and Construction Corporation (RSRDC) generally invites bids for a period of 12-24 months.
- Haryana State Road & Bridges Development Corporation (HSRDC) and Odisha Bridge & Construction Corporation Limited (OBCC) have awarded tolling projects for a period of 12 months.
- Road Infrastructure Development Company of Rajasthan (RIDCOR) typically awards tolling projects for a period of 12-36 months. RIDCOR also awards tolling projects for a period of up to 60 months.
- Karnataka Road Development Corporation Limited (KRDC) adopted the model recently and the duration of the contract was 12 months.

The concession period is even higher at the municipal level and ranges from 3-5 years. Example-

- Municipal Corporation of Delhi (MCD) awarded toll collection rights for a period of 3 years in 2011-12.
- Hooghly River Bridge Commissioners has awarded toll collection rights of Vidyasagar Setu for a period of 5 years.
- South Delhi Municipal Corporation (SDMC) also awarded toll collection rights for a period of 3 years in May 2015.

#### Key contracting authorities

The following contracting authorities award tolling projects to private toll collection agencies.

#### National Highways: NHAI

NHAI invites bids for tolling of National Highways built under BOT (Annuity) and EPC. It initiated the process of inviting bids in the latter half of 2009-10. Initially in 2009-10, NHAI invited bids for 24 toll plazas, which increased to 90-92\* in 2010-11. The number of bids invited in 2011-12 were 75-80\*, which further increased to 84-88\* in 2012-13. In 2013-14, the number of bids invited surged to 98-102\*. The number of bids invited in 2014-15 remained flat with 102-104 projects.

Note: It includes the projects for which either NIT or RFP is issued by NHAI. It includes both new and rebid projects.

#### State highways: State authorities

For state highways, bids are invited by the state authority. Maharashtra, Haryana, Rajasthan and Odisha are spearheading the model at the state level with the Maharashtra State Road Development Corporation Limited (MSRDC), Haryana State Road & Bridges Development Corporation (HSRDC), Rajasthan State Road Development and Construction Corporation (RSRDC), Road Infrastructure Development Company of Rajasthan (RIDCOR), Odisha Bridge & Construction Corporation (OBCC) being the respective key contracting authorities. The Karnataka Road Development Corporation (KRDC) has also initiated the implementation of the model by inviting bids for one project in 2013-14.

#### Municipal/local roads: Municipal corporations

Municipal corporations award tolling projects for city roads. Municipal corporations like Municipal Corporation of Delhi (Delhi), Hyderabad Metropolitan Development Authority, Kolkata Metropolitan Development Authority etc., have invited bids at the municipal level.

#### Toll revenue model

Typically, the contracting authority provides the potential collection (PC) from the toll plaza, assessment of which has to be done by the private player on its own and at its own responsibility and expense. Bids are awarded for fee collection on the basis of the highest quote given by the bidder. In general, the bid by the private player has to be higher than the Annual Potential Collection (APC) mentioned in the NIT (notice inviting tender) and RFP by the contracting authority, however, in a few cases, NHAI and the concerned authority can do away with the clause to attract more bidders on low traffic areas.

#### Revenue stream for toll collection agency

The private player is authorised through Government Gazette notification to collect and retain toll from road users, which forms the revenue stream for the toll collection player. User fee to be collected on a given stretch is fixed by the authority and is increased in the successive year as per the change in WPI.



As per the New Tolling Policy in 2011, the methodology for revision of toll rates is as below:

Fixed 3 per cent + 40 per cent of change in WPI

# Increasing focus of NHAI on overloaded vehicles on national highways

In the amendments of December 2013, NHAI empowered the concessionaire to collect 10 times the applicable fee from overloaded vehicles. The December 2015 amendments further allowed concessionaire to stop the vehicles plying on the section of National Highway without payment of fee due. Any vehicle loaded in excess of its maximum permissible gross vehicle weight (GVW) is not permitted to use the national highway or cross the toll plaza till the excess load is removed or a fee of 10 times the applicable amount is paid. Moreover, the concessionaire can detain the vehicle till all dues are cleared.

# Revenue stream for government authority

The toll collection agency with the highest bid is awarded the toll collection project, provided the highest bid is not less than the estimated annual potential collection (APC) of the toll plaza. However, in certain cases this particular clause is eliminated in order to attract more participants on low traffic areas. The winning bid amount is to be paid to the authority by the private player either upfront or on weekly/monthly or yearly basis.

## Remittance to the authority

The accepted bid is remitted to NHAI on a weekly basis. The entire amount is broken into 52 payments (if contract period is one year) and remitted to the authority latest by Tuesday of every week. In the amendments of December 2013, the penalty for delayed payment has been kept at 0.2% per day for 30 days from the due date with penalty increasing to 0.5% per day thereafter. This is a change from the flat structure of 0.5% per day from the due date adopted earlier.

State authorities typically adopt a different model of remittance against weekly model of NHAI. Rajasthan State Road Development & Construction Corporation Ltd/ (RSRDC) goes for monthly remittance while MSRDC specifies whole or yearly upfront payment.

## Drivers of toll collection business model

- Revenues collected upfront by the authorities are employed for better execution of other ongoing projects. Also, possibility of pilferage is decreased as compared to the earlier model thereby increasing the revenues for the authorities.
- Specialist toll management companies can leverage on their expertise and systems to maximise the revenues by ensuring better traffic management and reducing waiting time.
- Not a highly capital intensive business model as it involves minimal to low quantum of work for the stretch (in comparison to OMT, BOT).



# B) Key trends in toll business model

\*Note: Includes tolling projects of both NHAI and MoRTH

**Prior to 2009**, according to the policy of NHAI, user fee collection on all the sections of National Highways except BOT projects, were undertaken through Ex- servicemen based on the recommendations of the Directorate General of Resettlement (DGR) in the Ministry of Defence. Under the contract, ex-servicemen used to get a fixed percentage of the user fee collected as their commission. However, various issues related to pilferage, violation of rules and irregularities in standards followed by the DGR agencies were reported. This resulted in NHAI contracting private toll collection agencies for user fee collection.

**In 2009,** NHAI handed over the toll collection process to private companies. Under this model, bids were invited for select toll plazas and the private toll collection agency was selected on the best revenue share deal offered to the concerned authority. (These private players are specialist toll management companies).

The number of bids invited by NHAI was 84-88 in 2012-13 that jumped to 98-102 in 2013-14 and then grew marginally to 102-104 in 2014-15. State authorities invited bids for 35-40 projects in 2011-12, which further increased to 50-55 in 2012-13. As of 2014-15, around **6,990 km**\* of National Highways constructed on EPC and BOT Annuity basis are tolled under the **toll collection model**.

Adoption of tolling model at national and state levels (bids invited during 2014-15) **Toll Fee Collection Model** National Type of State Highways Municipal Roads Highways roads Contracting State Road Development authority NHAI (102-104\*) Municipal Corporations Authority MSRDC (2) SDMC (1) HSRDC (8) Others RSRDC & RIDCOR (26) OBCC (7) Others

Note: Short forms explained on next page

MSRDC: Maharashtra State Road Development Corporation

RSRDC: Rajasthan State Road Development and Construction Corporation

HSRDC: Haryana State Road & Bridges Development Corporation

**OBCC: Odisha Bridge & Construction Corporation limited** 

RIDCOR: Road Infrastructure Development Company of Rajasthan

KRDC: Karnataka Road Development Corporation



SDMC: South Delhi Municipal Corporation

Figures in bracket indicate the number of bids invited till 2014-15 for States and Municipal bodies. \*Figure in bracket for NHAI indicates the number of projects bidded out in 2014-15.

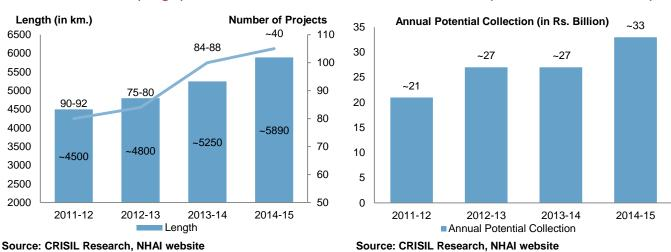
Source: Based on information available to CRISIL Research from the secondary public domain

# Adoption of toll model by NHAI and MoRTH: Nearly 6,990 km of National Highway length is currently tolled under this model

#### Summary of toll collection projects bid out by NHAI from 2011-12 till 2014-15

Authority	l	_ength of Pro	jects (in km s	)		Numbero	f Projects		Annual	Potential Col	lection (in Rs.	Billion)
Name	2011-12	2012-13	2013-14	2014-15	2011-12	2012-13	2013-14	2014-15	2011-12	2012-13	2013-14	2014-15
National Highw ays Authority Of India (NHAI)	~4500	~4800	~5250	~5890	~75-80	~84-88	~98-102	~102-104	~21	~27	~27	~33
Source: Cl	RISIL Rese	arch										

In 2009-10, NHAI invited bids for 24 toll plazas, which increased to 90-92 bids in 2010-11. However, the same (bids invited) moderated to 75-80 bids in 2011-12 and 84-88 bids in 2012-13. The number of bids invited increased to 98-102 in 2013-14. Bids were invited for around 4,800 km in 2012-13, which increased to around 5,250 km in 2013-14. The number of bids invited in 2014-15 remained flat with around 102-104 projects up for bidding. As of 2014-15, National Highways of length 6,990 km (both NHAI and MoRTH projects) are under "tolling" model.



#### **Review: Toll Collection (Length)**

# Review: Toll Collection (Annual Potential Collection)

Annual potential collection for the bids invited by NHAI amounted to Rs 18.5 billion in 2010-11, Rs 21 billion in 2011-12 and further increased to Rs 27 billion in 2012-13. Annual potential collection remained at around Rs 27 billion in 2013-14. This figure has improved to Rs 33 billion in 2014-15.

# Adoption of toll model by state authorities: Nearly 6,500 km of state highway length has been invited for tolling under this model between 2012-13 and 2014-15



Authority Name	I length of Projects (in kms)		Nur	Number of Projects			Annual Potential Collection (in Rs. Billion)		
Name	2012-13	2013-14	2014-15	2012-13	2013-14	2014-15	2012-13	2013-14	2014-15
MSRDC	650	300	100	12	5	2	~0.6	~3.2	~4.3
HSRDC	750	-	375	15-17	-	8	~0.55	-	~1
RSRDC	560	500	1495	10	11	21	~0.69	~1.09	~4.5
RIDCOR	850	-	235	6	-	6	~1.7	-	~2.3
OBCC	300	-	301	10	-	7	~0.25	-	~0.9
KRDC	-	50	-	-	1	0	-	~0.1	0
TNRDC	-	n.a	-	-	2	0	-	n.a	0
GSRICL	-	n.a	-	-	2	0	-	n.a	0
Total	3110	850	2506	53-55	21	44	~3.8	~4.4	~13.1

Summary of toll collection projects for which bids were invited by key state authorities from 2012-13 till 2014-15

Note: States authorities like MSRDC and RSRDC typically provide potential collection for a period of 2-3 years; the same has been estimated at annual level and represented in aforementioned table. Length of a toll project is estimated to be 50 km for which information is not available in public domain (in order to arrive at overall state level information). Projects mentioned in the aforementioned table are on standalone bids basis. Also, the list of projects includes projects reinvited for bidding.

#### Source: Industry, CRISIL Research

Based on information available to CRISIL Research from the secondary public domain, below is the state-wise activity in relation to toll collection projects

- MSRDC (Maharashtra) has bid out 17 projects on tolling in the last 2 years. In 2014-15, 2 projects were
  invited for bids.
- HSRDC invited bids for 10 tolling projects in 2011-12, which increased to 15-17 in 2012-13. In 2014-15, 8 projects were invited for bids.
- Rajasthan (RSRDC & RIDCOR) bid invitation number also increased from 5 in 2011-12 to 16 in 2012-13. In 2013-14 RSRDC invited bids for three toll collection projects. In 2014-15, RSDRC invited 21 projects for bids while RIDCOR invited a total of 6 projects.
- OBCC invited bids for 11 toll collection projects in 2011-12 and for 10 in 2012-13. 7 projects were invited for bids in 2014-15.
- In 2013-14, Gujarat (GSRICL) and Tamil Nadu (TNRDC) invited bids for two toll collection projects each.
   While Karnataka (KRDC) invited its first toll collection project in 2013-14. However, there are no publicly announced projects in 2014-15 for either GSRICL, TNRDC or KRDC.

## Adoption of toll model by municipal corporations (city roads)

At the municipal level, acceptance of this model is relatively lower; bids for only a handful of projects have been invited by MCD (Delhi), HMDA (Hyderabad), Hooghly River Bridges Commissioners (Kolkata), KMDA (Kolkata) etc. At the city level, MCD in Delhi has awarded a contract for toll collection at 121 entry points to Delhi in 2011, for a period of 3 years.



# C) List of key toll projects by NHAI, state highways/ road development corporations

# NHAI projects (2010-11)

Project	State	Contract Period (months)	Length (km)	Annual Potential Collection (in millions)
Kadtal-Armur (Gamjal toll plaza)	Andhra Pradesh	12	30	160
Ankapalli-Visakhapatnam (Agnampudi toll plaza)	Andhra Pradesh	12	41	100
Rajamundry-Tuni (Krishnavaram toll plaza)	Andhra Pradesh	12	84	360
lcchapuram-Srikakulam (Laxmipuram toll plaza)	Andhra Pradesh	12	66	170
Bomuru-Gundugolanu (Tanuku toll plaza)	Andhra Pradesh	12	108	380
Tuni-Ankapalli (Vempadu toll plaza)	Andhra Pradesh	12	89	420
Kavalli-Nellore (Sunnambatti toll plaza)	Andhra Pradesh	12	61	260
Visakhapatnamn (Pc) (Viz port)	Andhra Pradesh	12	10	50
Ongole - Kavali (Tangutur toll plaza)	Andhra Pradesh	12	72	390
Vijayaw ada–Gundugolanu (Kalaparru toll plaza)	Andhra Pradesh	12	39	160
Kothakota Bypass–Kurnool (Pullur toll plaza)	Andhra Pradesh	12	76	480
Visakhapatnam-Champavathi (Nathavalasa toll plaza)	Andhra Pradesh	12	46	140
Nandigam–Srikakulam (Madapam toll plaza)	Andhra Pradesh	12	63	210
Vijayaw ada–Gundugolanu (Pattipadu toll plaza)	Andhra Pradesh	12	39	160
Srikakulam–Chilakapalem (Chilkapalem toll plaza)	Andhra Pradesh	12	48	190
Chilakaluripet–Ongole (Bolapalli toll plaza)	Andhra Pradesh	12	67	240
Adloor Yellareddy-Gundlapochampally (Manoharbad toll plaza)	Andhra Pradesh	12	103	320
Total	Andhra Pradesh		1042	4190
Gausaghat Bridge	Bihar	12	NA	3.2
Total	Bihar		NA	3
Himmatnagr – Chilloda (Kathpur toll plaza)	Gujarat	12	52	150
Ratanpur-Himatnagar (Vantada toll plaza)	Gujarat	12	55	90
Palanpur/Khemana-Aburoad (Khemana toll plaza)	Gujarat	12	45	180
Bamanbore-Garamore (Vaghasia toll plaza)	Gujarat	12	71	60
Ahmadabad- Vadodara (Vasad toll plaza)	Gujarat	12	98	420
Av Expressway I &li (AVEW)	Gujarat	12	93	690
Total	Gujarat		413	1590
Hattargi- Hirebagew adi (Hattargi toll plaza)	Karnataka	12	53	210
Hirebagew adi - Dharw ad (Hirebagew adi toll plaza)	Karnataka	12	51	160
Ap/Kamataka Border-Devanhalli (Bagepalli toll plaza)	Karnataka	12	71	70
Gabbur-Devigiri (Bankapur toll plaza)	Karnataka	12	64	210
Maharashtra Border–Belgaum (Kognolli toll plaza)	Karnataka	12	55	180
Tavarekara-Daddasidanahally (Guilalu toll plaza)	Karnataka	12	57	430
Anthrasanahally-Tavarakere (Karjeevanhally toll plaza)	Karnataka	12	60	470
Total	Karnataka		412	1730
Raj/Mp Border - Amola Village (Raksha toll plaza)	Madhya Pradesh	12	53	10
Amolavillage- Jhansi Village	Madhya Pradesh	12	60	50
Morana- Gw alior (Choundha toll plaza)	Madhya Pradesh	12	42	90
Agra-Dholpur (Baretha toll plaza)	Madhya Pradesh	12	43	70
Total	Madhya Pradesh		198	220

Amravati Bypass	Maharashtra	12	17	40
Khuni River Bridge	Maharashtra	12	NA	40
Wagadhi Nallah Bridge	Maharashtra	12	NA	10
JNPT (Chirle & Karanjade toll plaza)	Maharashtra	12	30	470
Total	Maharashtra	12	47	520
Paradeep Port Connectivity (Srirampur toll plaza)	Odisha	12	77	180
	Odisha	12	70	290
Chhatia-Bhadrak (Panikoili toll plaza)	Odisha	12	70 65	290
Sunkhala- Bhubaneshwar (Gangapada toll plaza)	Odisha	12	69	120
Dantan-Balasore (Laxmannatha toll plaza) Total	Odisha	12	281	790
Amritsar–Wagah Border (Chiddna toll plaza)	Punjab	12	36	50
	•	12	30	50
Total Riskeet Bijslive (Areli Tell Deze)	Punjab	10		
Bichoor - Bijoliya (Aroli Toll Plaza)	Rajasthan	12	54 52	60 60
Chittorgarh - Bichoor (Bassi toll plaza)	Rajasthan	12	53	60 60
Bijoliya - Kharipur (Dhanesw ar toll plaza)	Rajasthan	12	54	60 20
Jasw antgarh-Debari (Jasw antagarh toll plaza)	Rajasthan	12	48	30
Derumata Temple-Gadaw ali River (Fatehpur toll plaza)	Rajasthan	12	61	40
Gadaw ali River – Raj/Mp Border (Mundiyar toll plaza)	Rajasthan	12	67	10
Kota Bypass- Dermata Temple (Similiya toll plaza)	Rajasthan	12	43	60
Pindw ara- Jasw antgarh (Malera toll plaza)	Rajasthan	12	57	10
Bhilw ara-Chittorgarh (Jojra ka kheda toll plaza)	Rajasthan	12	83	450
Kishangarh- Village Kaw aliyas (Kaw aliyas toll plaza)	Rajasthan	12	101	540
Kherw ara- Ratanpur (Khandi Obri toll plaza)	Rajasthan	12	40	180
Village Rithola-Udaipur (Narayanpura toll plaza)	Rajasthan	12	99	180
Udaipur-Kherw ara (Paduna toll plaza)	Rajasthan	12	70	320
Chittorgarh Bypass (Rithola toll plaza)	Rajasthan	12	54	90
Rob Kishangarh	Rajasthan	12	1	50
Abu Road-Pindw ara (Undavariya toll plaza)	Rajasthan	12	46	200
Total	Rajasthan		931	2340
Hosur- Krishnagiri (Krishnagiri toll plaza)	Tamil Nadu	12	55	420
Kanchipuram- Chennai (Sripeumbudur toll plaza)	Tamil Nadu	12	46	320
Tambavaram-Tindivaram (Paranur toll plaza)	Tamil Nadu	12	47	250
Tambavaram-Tindivaram (Athur toll plaza)	Tamil Nadu	12	47	270
Trichi-Tovarankurichi (Boothakudi toll plaza)	Tamil Nadu	12	61	140
Tovarankurichi Bypass End–Madurai (Chittumpati toll plaza)	Tamil Nadu	12	64	200
Chennai Bypass	Tamil Nadu	12	19	190
Kanchipuram-Waljahpet (Chennasamudrum toll plaza)	Tamil Nadu	12	47	290
Total	Tamil Nadu		385	2080
Garhmukteshw ar- Moradabad (Joya Toll Plaza)	Uttar Pradesh	12	56	220
Moradabad Bypass Toll Plaza	Uttar Pradesh	12	18	100
Varanasi-Up/ Bihar Border (VRM Bypass)	Uttar Pradesh	12	57	320
Tundla-Makhanpur ( Tundla toll plaza)	Uttar Pradesh	12	32	130
Badarpur- Kosi (Srinagar toll plaza)	Uttar Pradesh	12	89	230
Sikandara- Bhaunti (Sikandra toll plaza)	Uttar Pradesh	12	77	110

i,



Shikohabad- Etaw ah & Etaw ah Bypass (Semra Atikabad toll plaza)	Uttar Pradesh	12	71	220
Bhaunti – Fatehpur (Purw ameer toll plaza)	Uttar Pradesh	12	52	210
Sanjay Setu Bridge	Uttar Pradesh	12	1	10
Lucknow – Kanpur Road (Naw abganj toll plaza)	Uttar Pradesh	12	48	210
Kosi – Agra (Mahuvan toll plaza)	Uttar Pradesh	12	92	230
Allahabad- Handia- Varanasi	Uttar Pradesh	12	72	210
Rampura Tharivan-Kokhraj	Uttar Pradesh	12	58	160
Ghaziabad Hapur&Hapur Bypass (Dasna toll plaza)	Uttar Pradesh	12	32	100
Etaw ah- Sikandara (Anantram toll plaza)	Uttar Pradesh	12	72	240
Kali Nadi Bridge Toll Plaza	Uttar Pradesh	12	NA	20
Naini Bridge	Uttar Pradesh	12	5	80
Total	Uttar Pradesh		832	2800
Purnrea- Kishanganj (Surjapur toll plaza)	West Bengal	12	62	260
Budbud-Palsit (Palsit toll plaza)	West Bengal	12	62	400
Barw adda- Panagarh (Garui toll plaza)	West Bengal	12	116	230
Palsit- Dankuni (Dankuni toll plaza)	West Bengal	12	64	360
Kolaghat-Kharagpur (Debra toll plaza)				
Nolaginat-Triaragpur (Debra toli piaza)	West Bengal	12	56	280
Dankuni-Kolaghat (Jaladugori toll plaza)	West Bengal West Bengal	12 12	56 54	280 410
	5			
Dankuni-Kolaghat (Jaladugori toll plaza)	West Bengal	12	54	410

# NHAI projects (2011-12)

Project	State	Concession Period (months)	Length (km)	Annual Potential Collection (in millions)
Manoharabad Toll Plaza	Andhra Pradesh	12	103	280
Kurnool-Karidikonda Section (Amatakadu toll plaza)	Andhra Pradesh	12	84	330
Vijayaw ada-Gundugolanu (Pattipadu toll plaza)	Andhra Pradesh	12	39	170
Karidikonda-Marur (Kasepalli toll plaza)	Andhra Pradesh	12	79	350
Marur Toll Plaza	Andhra Pradesh	12	88	220
Islam Nagar - Katdal Section (Rolmamda toll plaza)	Andhra Pradesh	12	48	270
Aganampudi Toll Plaza	Andhra Pradesh	12	41	130
Bellupada Toll Plaza	Andhra Pradesh	12	45	150
Chilakapalem Toll Plaza	Andhra Pradesh	12	48	240
Gamjal Toll Plaza	Andhra Pradesh	12	30	110
Nthavalasa Toll Plaza	Andhra Pradesh	12	46	210
Pullur Toll Plaza	Andhra Pradesh	12	76	470
Tanuku Toll Plaza	Andhra Pradesh	12	108	620
Pippalw ada Toll Plaza	Andhra Pradesh	12	55	170
Kadthal - Armur (Gamjal toll plaza)	Andhra Pradesh	12	30	110
Laxmipuram Toll Plaza	Andhra Pradesh	12	66	210
Main Toll Plaza Near Panchavati Colony Secondary Toll Plaza Near Gosthani Gate Of Navy	Andhra Pradesh	12	10	60
Total	Andhra Pradesh		996	4100

Roha – Nagoan & Nagoan Bypass (Roha toll plaza)	Assam	12	8	70
Total	Assam		8	70
Muzaffarpur – Kotw a - Mehsi (Parsoni toll plaza)	Bihar	12	80	140
Muzaffarpur- Darbhanga (Maithi toll plaza)	Bihar	12	69	60
Saw Kala Toll	Bihar	12	100	NA
Total	Bihar		249	200
Ahmedabad Vadodara Section (Vasad toll plaza)	Gujarat	12	98	NA
Himmatnagar - Chiloda (Kathpur toll plaza)	Gujarat	12	52	200
Khemana Toll Plaza	Gujarat	12	45	190
Undvariya Toll Plaza	Gujarat	12	31	130
Vaghasia Toll Plaza	Gujarat	12	71	120
Ratnapur – Himmatnagar (Vantada toll plaza)	Gujarat	12	105	120
Rajkot - Bamanbore (Veti toll plaza)	Gujarat	12	31	310
Surajbari Toll Plaza	Gujarat	12	53	450
Total	Gujarat		486	1520
	Jharkhand And West	10		
Barw a-Adda-Panagarh (Beliyad toll plaza)	Bengal	12	117	220
Total	Jharkhand And		117	220
	West Bengal			
Hadadi – Devgiri Section (Chelageri toll plaza)	Karnataka	12	80	750
Bagepalli Toll Plaza	Karnataka	12	71	250
Doddasiddanahally - Hadadi (Hebbalu toll plaza)	Karnataka	12	71	530
Total	Karnataka		222	1530
Kumbalam Toll Plaza	Kerala	12	17	190
Total	Kerala		17	190
Lakhnadon - Mahagaon (Allonia toll plaza)	Madhya Pradesh	12	57	200
Agra –Dholpur (Baretha toll plaza)	Madhya Pradesh	12	43	140
Chounhda Toll Plaza	Madhya Pradesh	12	42	150
Total	Madhya Pradesh		142	490
Toll Plaza At Amraw ati & Badnera (Amaravati toll plaza)	Maharashtra	12	16	50
JNPT (Chirle Toll Plaza & Karanjade Toll Plaza)	Maharashtra	12	30	NA
Kelapur Toll Plaza	Maharashtra	12	30	80
Total	Maharashtra		76	130
Bhadrak – Balasore	Odisha	12	63	200
Srirampur Toll Plaza	Odisha	9+3(If Required)	77	200
Sunakhala- Bhuw neshw ar (Gangapada toll plaza)	Odisha	12	65	170
Total	Odisha		204	570
Bellupada Toll Plaza	Odisha & Andhra Pradesh	12	45	150
Total	Odisha & Andhra Pradesh		45	150
Jalandhar - Pathankot (Harsa Mansar toll plaza)	Punjab	12	39	310
Total	Punjab		39	310
Bhilw ara – Chittorgarh (Jojro ka Kheda toll plaza)	Rajasthan	12	83	730
Kanvaliyas Toll Plaza	Rajasthan	12	101	1050
Kanvaliyas Toll Plaza Rithola Toll	Rajasthan Rajasthan	12 12	101 54	1050 270



Kanw aliyas Toll Plaza	Rajasthan	12	101	1050
Khandi Obri Toll Plaza	Rajasthan	12	40	280
Rithola Village - Udaipur	Rajasthan	12	100	450
Paduna Toll Plaza	Rajasthan	12	70	500
Total	Rajasthan		550	4380
Tirunelvelli – Panangudi (Nanguneri toll plaza)	Tamil Nadu	12	61	220
Etturvattam Toll Plaza Virudhunagar - Kovilpatti	Tamil Nadu	12	47	140
Total	Tamil Nadu		109	360
Katoghan Toll Plaza	Uttar Pradesh	12	58	180
Sanjay Setu Bridge Toll Plaza	Uttar Pradesh	12	1	20
Tundla Toll Plaza	Uttar Pradesh	12	32	170
Etaw ah-Sikandera (Anantram toll plaza)	Uttar Pradesh	12	72	350
Dasna Toll, Hapur Bypass	Uttar Pradesh	12	33	160
Purw ameer Toll Plaza	Uttar Pradesh	12	51	200
Semra Atikabad Toll Plaza	Uttar Pradesh	12	71	380
Lucknow - Ranimau (Ahmadpur toll plaza)	Uttar Pradesh	12	62	330
Ayodhya - Basti (Chaukadi toll plaza)	Uttar Pradesh	12	55	470
Basti - Gorakhpur (Mandw anagar toll plaza)	Uttar Pradesh	12	63	260
Ranimau - Faizabad (Ronahi toll plaza)	Uttar Pradesh	12	65	350
Naw abganj] Toll Plaza	Uttar Pradesh	12	48	360
Naini Bridge Toll Plaza	Uttar Pradesh	12	5	80
Sihori Uparhar Toll Plaza, Adampur Toll Plaza, Rajapur Maksudan Toll Plaza, SujaulaToll Plaza	Uttar Pradesh	12	84	1000
Joya Toll Plaza	Uttar Pradesh	12	56	360
Sikandra Toll Plaza	Uttar Pradesh	12	77	NA
Mohammadur Naw ada Toll Plaza	Uttar Pradesh	12	56	450
Lalanagar Toll Plaza	Uttar Pradesh	12	72	240
Total	Uttar Pradesh		960	5360
Sonapur - Ghoshpukur (Paschim Madati toll plaza)	West Bengal	12	29	140
Kolaghat-Kharagpur (Debra toll plaza)	West Bengal	12	55	280
Dankuni-Kolaghat (Jalahulagori toll plaza)	West Bengal	12	54	410
Sonapatya Toll Plaza	West Bengal	12	52	440
Palsit-Dankuni (Dankuni toll plaza)	West Bengal	12	64	440
Total	West Bengal		254	1710

# NHAI projects (2012-13)

Project	State	Contract Period (months)	Length (km)	Annual Potential Collection (in millions)
Rajamundry – Tuni (Krishnavaram toll plaza)	Andhra Pradesh	12	84	500
Bommuru – Gundugolanu (Tanuku toll plaza)	Andhra Pradesh	12	108	690
Nandigama – Srikakulam (Madapam toll plaza)	Andhra Pradesh	12	63	200
Vijayaw ada-Gundugolanu (Pattipadu toll plaza)	Andhra Pradesh	12	39	210
Vijayaw ada-Gundugolanu (Kalaparru toll plaza)	Andhra Pradesh	12	38	200





Devidnar-Keigeru (Kelapur toli plaza)         Maharashtra         12         20         90           JNFT (Orhip Tol Faza, Karajada Tol Faza)         Maharashtra         12         29         500           Caragalli Tol Faza, Sunskhala – Puntola         Odisha         12         75         340           Chandiholo - Bhadrak (Paniholi tol plaza)         Odisha         12         75         340           Chandiholo - Bhadrak (Paniholi tol plaza)         Odisha         12         75         380           Bandrak - Balasore (Sergarth tol plaza)         Odisha         12         70         330           Main Pizza Near (Sergarth tol plaza)         Odisha         12         70         330           Main Pizza Near (Sergarth tol plaza)         Odisha         12         70         330           Main Pizza Near (Sergarth tol plaza)         Punjab         12         36         10           Jalandhar - Pathankot (Horsa Mansur tol plaza)         Punjab         12         64         280           Unitorgart Bypass (Rhota tol plaza)         Rajasthan         12         64         280           Unitorgart Bypass (Rhota tol plaza)         Tarril Nadu         12         54         230           Catal         Pagasthan         12         64	Amraw ati Bypass	Maharashtra	12	17	70
JNPT (Chirle Toll Plaza, Karanjade Toll Plaza)         Maharashtra         12         29         500           Total         Odisha         12         57         340           Chandikhole - Bhadrak (Panikhol toll plaza)         Odisha         12         57         340           Chandikhole - Bhadrak (Panikhol toll plaza)         Odisha         12         65         260           Rangada Toll Plaza, Sunakhale - Bhudarak Section         Odisha         12         70         330           Nain Plaza Neer Panchavait Colony & Near Gosthani Gate Of         Odisha         12         36         10           Nain Plaza Neer Panchavait Colony & Near Gosthani Gate Of         Odisha         12         36         10           Jalandhar - Pathankot (Horsa Mansur toll plaza)         Punjab         12         40         270           Total         Punjab         12         26         280         201         240         270         490         10         490         10         490         10         490         10         490         10         490         10         490         10         490         10         12         53         1320         11         12         10         490         10         10         12					
Total         Habarashtra         142         1020           Gurapell Toll Raza, Sunakhala – Puintola         Odisha         12         75         340           Gandibhole – Budrak (Rankiko Tol plaza)         Odisha         12         63         240           Ganapada Toll Raza, Sunakhala – Puintola         Odisha         12         63         240           Ganapada Toll Raza, Cheta – Budarak Section         Odisha         12         70         330           Main Raza Near Panchavati Colony & Near Gosthani Gate Of         Odisha         12         10.3         90           Navy         Odisha         12         40         270         10.3         90           Total         Odisha         12         40         270         10.3         90           Jojro Ka Kheda Toll Paza         Rajasthan         12         82         730         10.3         260         10.3         260         10.3         260         10.3         260         10.3         260         10.3         260         10.3         260         10.3         260         10.3         260         10.3         10.3         10.3         10.3         10.3         10.3         10.3         10.3         10.3         10.3         10.3 </td <td></td> <td></td> <td></td> <td></td> <td></td>					
Gurapalli Toll Paza, Sunakhala – Puntola         Odisha         12         57         340           Chandikhole - Bhadrak (Pankholi toll pizza)         Odisha         12         63         240           Gangapada Toll Paza, Sunakhala - Bhubaneshw ar         Odisha         12         65         260           Panikohi Toll Paza, Cheia - Bhadrak Section         Odisha         12         70         330           Main Paza Nava Panchavali Colony & Near Gosthari Gate Of         Odisha         12         36         10           Navy         Odisha         12         36         10         390           Total         Odisha         12         36         10         340         270           Jalandhar - Pathankot (Horsa Mansur toll pizza)         Punjab         76         280         10         270         440         270           Jojro Ka Kheda Toll Paza         Panjab         12         82         730         70         260         10         10         270         480         270         480         270         480         270         480         270         480         270         480         270         480         270         480         270         480         270         480         270				-	
Chandikhole - Bhadrak (Panikholi toli plaza)         Odisha         12         75         360           Bhadrak - Balesore (Sergant tol plaza)         Odisha         12         65         260           Panikholi Toli Plaza, Sunkahala - Bhubaneshwar         Odisha         12         70         330           Main Plaza, Nearia - Bhadrak Section         Odisha         12         10.3         90           Panikholi Toli Plaza, Chetia - Bhadrak Section         Odisha         12         40         120           Chidan Toli Plaza, Chetia - Bhadrak Section         Odisha         12         40         120           Chidan Toli Plaza, Chetia - Bhadrak Section         Punjab         12         40         270           Jadnohar - Pethankot (Horsa Mansur tol plaza)         Punjab         12         40         270           Jojro Ka Kheda Toli Plaza         Rajasthan         12         54         280           Ichtor garh Bypass (Rhthola tol plaza)         Rajasthan         12         54         280           Total         Rajasthan         12         54         280           Moondradispu - Anjugramem (Nanguneri tol plaza)         Tamil Nadu         12         47         380           Cheonal Bypass Ph 18 Ph II (Vanagrana tol plaza)         Tamil Nadu			12		
Bhadrak - Balasore (Sergarh toll plaza)         Odisha         12         63         240           Gangapada Toll Plaza, Sunakhala - Bhubaneshw ar         Odisha         12         70         330           Main Plaza Naar Panchavati Colony & Near Gosthani Gate Of         Odisha         12         10.3         90           Navy         Odisha         12         10.3         90           Navy         Odisha         12         36         10           Jalendhar - Rathanko (Horsa Mansur toll plaza)         Runjab         12         36         10           Jalandhar - Rathanko (Horsa Mansur toll plaza)         Runjab         12         82         730           Joipo Ka Kheda Toll Plaza         Rajasthan         12         84         280           Udapur-Kherw ada (Paduna toll plaza)         Rajasthan         12         70         480           Total         Rajasthan         12         64         280           Udapur-Kherw ada (Paduna toll plaza)         Tamin Nadu         12         64         280           Trunelveli – Panangudi (Nanguneri toll plaza)         Tamin Nadu         12         64         230           Trunelveli – Panangudi (Nanguneri)         Tamin Nadu         12         64         230	• •				
Gangapada Tol Paza, Sunakhala - Bhubaneshw ar         Odisha         12         65         260           Panikhol Tol Paza, Chetia - Bhadrak Section         Odisha         12         70         330           Main Paza Near Panchavati Colony & Near Gosthani Gato O'         Odisha         12         10.3         90           Total         Odisha         12         36         10           Jalandhar - Pathankot (Horsa Mansur toli plaza)         Runjab         12         40         270           Total         Punjab         76         280         200         200         Advisational Actional Act				-	
Pankholi Toli Paza, Chetia – Bhadrak Section         Odisha         12         70         330           Main Paza Near Panchavati Colony & Near Costhani Gate Of Navy         Odisha         12         10.3         90           Total         Odisha         12         10.3         90           Total         Odisha         12         40         270           Total         Punjab         12         40         270           Total         Punjab         76         280           Jojro Ka Kheda Toli Paza         Rajasthan         12         54         280           Udapur-Kherw ada (Paduna toli plaza)         Rajasthan         12         54         280           Otal         Rajasthan         12         54         280           Moondradajapu – Anjugramam (Nanguneri toli plaza)         Tarili Nadu         12         54         230           Trunekveli – Enangudi (Nanguneri toli plaza)         Tarili Nadu         12         47         360           Boothakudi Toli Paza, Tirchy- Tovarankurichi         Tarili Nadu         12         47         360           Boothakudi Toli Paza, Tirchy- Tovarankurichi         Tarili Nadu         12         47         360           Boothakudi Toli Paza & Tirchy- Tovarankurichi					
Main Plaza Near Panchavati Colony & Near Gosthani Gate Of Navy         Odisha         12         10.3         90           Total         Odisha         12         10.3         90           Childan Toll Plaza For The Amritsar – Wagah Border         Punjab         12         36         10           Jalandhar – Pathankot (Horsa Mansur toll plaza)         Punjab         76         280         270           Total         Punjab         76         280         270         282         730           Ohtorganh Bypass (Rithola toll plaza)         Rajasthan         12         54         280         100           Opio Ka Kheda Toil Plaza         Anjugarama (Nanguneri toll plaza)         Rajasthan         12         54         230           Total         Panjasthan         12         54         230	<b>0</b>				
Navy         Constrait         12         10.3         90           Total         Odisha         340         1640           Chiddan Tol Plaza For The Amritsar – Wagah Border         Punjab         12         36         10           Jalandhar – Pathankot (Horsa Mansur toll plaza)         Punjab         12         40         270           Total         Punjab         12         40         270           Total         Punjab         12         40         270           Total         Punjab         12         40         270           Jojro Ka Kheda Toll Plaza         Rajasthan         12         54         280           Udajuv-Kherw ada (Paduna toll plaza)         Rajasthan         12         54         230           Total         Rojasthan         12         54         230         1600           Moondradispu – Anjugramam (Nanguneri toll plaza)         Tami Nadu         12         47         190           Athur Toll Paza, Tambaram- Tindivanam         Tami Nadu         12         47         180           Athur Toll Paza, Tirchiv- Tovarankurichi         Tami Nadu         12         47         280           Trunekei- Tilucorin (Toll plaza at 11.725 km)         Tamil Nadu         12					
Chiddan Toll Plaza For The Amritsar – Wagah Border         Punjab         12         36         10           Jalandhar – Pathankot (Horsa Mansur toll plaza)         Punjab         76         280           Total         Punjab         76         280           Jojro Ka Kheda Toll Plaza         Rajasthan         12         54         280           Udaigur-Kherw ada (Paduna toll plaza)         Rajasthan         12         70         490           Total         Rajasthan         12         70         490           Moondradalppu – Anjugramam (Nanguneri toll plaza)         Tarni Nadu         12         54         230           Chennai Bypass Ph I & Ph II (Vanagram toll plaza)         Tarni Nadu         12         62         230           Tirunelveli – Panangudi (Nanguneri)         Tarni Nadu         12         47         360           Boothakudi Toll Plaza, Taribaram         Taril Nadu         12         47         200           Hurr Toll Plaza, Taribaram         Taril Nadu         12         47         200           Eutvratum Toll Plaza, Trichy- Tovarankurichi         Taril Nadu         12         47         220           Total         Taril Nadu         12         41         210           Eutvratum Toll Plaza, For The Go		Odisha	12	10.3	90
Jalandhar – Pathankol (Horsa Mansur toll plaza)         Punjab         12         40         270           Total         Punjab         76         280           Jojro Ka Kheda Tol Plaza         Rajasthan         12         82         730           Ohttorgarh Bypass (Rithol toll plaza)         Rajasthan         12         54         280           Udajour-Kherw ada (Paduna toll plaza)         Rajasthan         12         70         490           Total         Rajasthan         12         54         230           Moondradaipu – Anjugramam (Naguneri toll plaza)         Tamil Nadu         12         62         230           Tirunelvelli – Panangudi (Nanguneri)         Tamil Nadu         12         62         230           Tirunelveli – Tanara Tindivanam         Tamil Nadu         12         47         190           Boothakudi Toll Plaza, Tirchry- Tovarankurichi         Tamil Nadu         12         47         280           Boothakudi Toll Plaza For The Corakhpur Fy Pass Section         Tamil Nadu         12         47         280           Muzaina Hetim Toll Plaza For The Corakhpur Fy Pass Section         Utar Pradesh         12         31         280           Muzaina Hetim Toll Plaza For The Corakhpur Fy Pass Section         Utar Pradesh         12	Total	Odisha		340	1640
Total         Punjab         76         280           Jojro Ka Kheda Toll Plaza         Rajasthan         12         54         280           Ohitorgarh Bypass (Rithola toll plaza)         Rajasthan         12         54         280           Udaipur-Kherw ada (Paduna toll plaza)         Rajasthan         12         70         490           Total         Rajasthan         12         74         490           Moondradaippu – Anjugramam (Nanguneri toll plaza)         Tamil Nadu         12         64         230           Tirunekveli – Panangudi (Nanguneri)         Tamil Nadu         12         62         230           Tirunekveli – Panangudi (Nanguneri)         Tamil Nadu         12         47         190           Athur Toll Plaza, Tambaram- Tindivanam         Tamil Nadu         12         47         360           Boothakudi Toll Plaza, Tirchy - Tovarankurichi         Tamil Nadu         12         47         220           Total         Tamil Nadu         12         47         280           Tendua Toll Plaza For The Gorakhpur - Kasiya         Utar Pradesh         12         32         280           Tunekveli – Plaza For The Gorakhpur - Sasiya         Utar Pradesh         12         11         140           Ash	Chiddan Toll Plaza For The Amritsar – Wagah Border	Punjab	12	36	10
Jojro Ka Kheda Toll Plaza         Rajasthan         12         82         730           Chittorgarh Bypass (Rithola toll plaza)         Rajasthan         12         54         280           Udajuur-Kherw ada (Raduna toll plaza)         Rajasthan         12         70         490           Total         Rajasthan         12         70         490           Moondradlappu – Anjugramam (Nanguneri toll plaza)         Tamil Nadu         12         54         230           Chennai Bypass Ph I & Ph Ii (Vanagram toll plaza)         Tamil Nadu         12         62         230           Tirunelvelli – Panangudi (Nanguneri)         Tamil Nadu         12         47         190           Athur Toll Raza, Tambraam- Tindivanam         Tamil Nadu         12         47         303           Boothakudi Toll Plaza, Trichy- Tovarankurichi         Tamil Nadu         12         47         220           Total         Tamil Nadu         12         47         220         704           Total         Tamil Nadu         12         47         220         704           Total         Tamil Nadu         12         41         210         280           Muzaina Heitm Toll Plaza For The Gorakhpur Pyass Section         Utar Pradesh         12	Jalandhar – Pathankot (Horsa Mansur toll plaza)	Punjab	12	40	270
Chittorgarh Bypass (Rithola toll plaza)       Rajasthan       12       54       280         Udaipur-Kherw ada (Paduna toll plaza)       Rajasthan       12       70       490         Total       Rajasthan       12       70       490         Moondradaippu – Anjugraman (Nanguneri toll plaza)       Tamil Nadu       12       54       230         Chennai Bypass Ph 18 /h II (Vanagram toll plaza)       Tamil Nadu       12       62       230         Tirunelvelli – Panangudi (Nanguneri)       Tamil Nadu       12       62       230         Tirunelvelli – Panangudi (Nanguneri)       Tamil Nadu       12       47       360         Boothakudi Toll Plaza, Tambaram- Tindivanam       Tamil Nadu       12       61       330         Etturvattum Toll Plaza, Tirchy- Tovarankurichi       Tamil Nadu       12       47       220         Total       Tamil Nadu       12       41       210       210         Brighat Toll Plaza For The Gorakhpur P Pass Section       Utar Pradesh       12       31       280         Muzaina Hetim Toll Plaza For The Gorakhpur - Kasiya       Utar Pradesh       12       31       240         Dasna Toll Plaza & Hapur Bypass       Utar Pradesh       12       31       280         Ghaziaba	Total	Punjab		76	280
Udaipur-Khrw ada (Paduna toll plaza)         Rajasthan         12         70         490           Total         Rajasthan         206         1500           Moondradaippu – Anjugramam (Nanguneri toll plaza)         Tamil Nadu         12         54         230           Chennai Bypass Ph I& Ph ii (Vanagram toll plaza)         Tamil Nadu         12         62         230           Tirunelveli – Panangudi (Nanguneri)         Tamil Nadu         12         47         190           Athur Toll Plaza, Tambaram- Tindivanam         Tamil Nadu         12         47         360           Boothakudi Toll Plaza, Tirchy- Tovarankurichi         Tamil Nadu         12         47         220           Total         Tamil Nadu         12         47         220         7           Total         Tamil Nadu         12         41         210           Brighat Toll Plaza For The Gorakhpur By Pass Section         Utar Pradesh         12         32         280           Muzaina Hetim Toll Plaza For The Gorakhpur - Kasiya         Utar Pradesh         12         31         240           Dasna Toll Plaza & Hapur Bypass         Utar Pradesh         12         31         240           Dasna Toll Plaza & Mapur Bypass (Dasna toll plaza)         Utar Pradesh         12	Jojro Ka Kheda Toll Plaza	Rajasthan	12	82	730
Total         Rajasihan         206         1500           Moondradaippu – Anjugramam (Nanguneri toll plaza)         Tamil Nadu         12         54         230           Chennai Bypass Fh 18 Fh II (Vanguram toll plaza)         Tamil Nadu         12         33         1320           Tirunelvelli – Panangudi (Nanguneri)         Tamil Nadu         12         47         190           Athur Toll Plaza, Tambaram- Tindivanam         Tamil Nadu         12         47         360           Boothakudi Toll Plaza, Tirchy- Tovarankurichi         Tamil Nadu         12         47         360           Boothakudi Toll Plaza, Virudhunagar- Kovilpatti         Tamil Nadu         12         47         220           Total         Tamil Nadu         12         47         280           Tendua Toll Plaza For The Gorakhpur By Pass Section         Uttar Pradesh         12         32         280           Muzaina Hetim Toll Plaza For The Gorakhpur - Kasiya         Uttar Pradesh         12         35         240           Dasna Toll Plaza & Hapur Bypass         Uttar Pradesh         12         31         280           Ghazibad Hapur - Hapur Sypass (Desna toll plaza)         Uttar Pradesh         12         31         280           Turdia -Makhanpur (Dasna toll plaza)         Uttar Pra	Chittorgarh Bypass (Rithola toll plaza)	Rajasthan	12	54	280
Moondradaippu – Anjugramam (Nanguneri toll plaza)         Tamil Nadu         12         54         230           Chennai Bypass Ph I & Ph II (Vanagram toll plaza)         Tamil Nadu         12         33         1320           Tirunelvelli – Panangudi (Nanguneri)         Tamil Nadu         12         62         230           Tirunelveli – Tuticorin (Toll plaza at 11.725 km)         Tamil Nadu         12         47         190           Athur Toll Plaza, Tambaram- Tindivanam         Tamil Nadu         12         47         360           Boothakudi Toll Plaza, Tichy- Tovarankurichi         Tamil Nadu         12         47         220           Total         Tamil Nadu         12         47         220           Total         Tamil Nadu         12         47         220           Total         Tamil Nadu         12         32         280           Muzaina Hetim Toll Plaza For The Gorakhpur - Kasiya         Uttar Pradesh         12         31         210           Brighat Toll Plaza & For The Gorakhpur - Kasiya         Uttar Pradesh         12         31         240           Dasna Toll Plaza & Mapur Bypass         Uttar Pradesh         12         31         240           Dasna Toll Plaza & Mapur Bypass         Uttar Pradesh         12	Udaipur-Kherw ada (Paduna toll plaza)	Rajasthan	12	70	490
Chennai Bypass Ph I& Ph II (Vanagram toll plaz)         Tamil Nadu         12         33         1320           Tirunelvelii – Panangudi (Nanguneri)         Tamil Nadu         12         62         230           Tirunelvelii – Tuticorin (Toll plaza at 11.725 km)         Tamil Nadu         12         47         190           Athur Toll Plaza, Tambaram- Tindiyanam         Tamil Nadu         12         47         360           Boothakudi Toll Plaza, Tirchy- Tovarankurichi         Tamil Nadu         12         47         220           Total         Tamil Nadu         12         47         220           Total         Tamil Nadu         12         32         280           Tendua Toll Plaza For The Gorakhpur Sy Pass Section         Utar Pradesh         12         32         280           Muzaina Hetim Toll Plaza For The Gorakhpur - Kasiya         Utar Pradesh         12         31         240           Dasna Toll Plaza & Hapur Bypass         Utar Pradesh         12         31         240           Ashapur – Thariw an (Chitaura toll plaza)         Utar Pradesh         12         31         280           Tundla -Makhanpur (Dasna toll plaza)         Utar Pradesh         12         31         280           Tundla -Makhanpur (Dasna toll plaza)         Utar Prade	Total	Rajasthan		206	1500
Tirunelvelli – Panangudi (Nanguneri)       Tarni Nadu       12       62       230         Tirunelveli- Tuticorin (Toll plaza at 11.725 km)       Tarni Nadu       12       47       190         Athur Toll Plaza, Tambaram- Indivanam       Tarni Nadu       12       47       360         Boothakudi Toll Plaza, Trichy- Tovarankurichi       Tarni Nadu       12       61       330         Etturvattum Toll Plaza, Virudhunagar- Kovilpatti       Tarni Nadu       12       47       220         Total       Tarni Nadu       12       47       220         Muzaina Hetim Toll Plaza For The Gorakhpur Ses Section       Utar Pradesh       12       32       280         Muzaina Hetim Toll Plaza For The Gorakhpur - Kasiya       Utar Pradesh       12       41       210         Brijghat Toll Plaza & Hapur Bypass       Utar Pradesh       12       41       210         Brighat Toll Plaza & Hapur Bypass       Utar Pradesh       12       41       440         Ashapur – Thariwa (Chitaura toll plaza)       Utar Pradesh       12       33       200         Tundla - Makhanpur (Dasna toll plaza)       Utar Pradesh       12       31       280         Allahabad - Mangaw an Section (Naini toll plaza)       Utar Pradesh       12       56       340 <td>Moondradaippu – Anjugramam (Nanguneri toll plaza)</td> <td>Tamil Nadu</td> <td>12</td> <td>54</td> <td>230</td>	Moondradaippu – Anjugramam (Nanguneri toll plaza)	Tamil Nadu	12	54	230
Tirunelveli- Tuticorin (Toll plaza at 11.725 km)       Tamil Nadu       12       47       190         Athur Toll Plaza, Tambaram- Tindivanam       Tamil Nadu       12       47       360         Boothakudi Toll Plaza, Tirchy- Tovarankurichi       Tamil Nadu       12       61       330         Etturvattum Toll Plaza, Virudhunagar- Kovilpatti       Tamil Nadu       12       47       220         Total       Tamil Nadu       12       47       200         Pradea       Torn The Gorakhpur Py Pass Section       Uttar Pradesh       12       41       210         Dasna Toll Plaza For The Hapur - Garhmuketes war       Uttar Pradesh       12       31       280         Dasna Toll Plaza & Hapur Sypass       Uttar Pradesh       12       31       280         Ghaziabad Hapur - Hapur Bypass (Dasna toll plaza)       Uttar Pradesh       12       31       280      <	Chennai Bypass Ph I & Ph li (Vanagram toll plaza)	Tamil Nadu	12	33	1320
Athur Toll Paza, Tambaram TindivanamTamil Nadu1247360Boothakudi Toll Paza, Tirchy- TovarankurichiTamil Nadu1261330Etturvattum Toll Paza, Virudhunagar- KovilpattiTamil Nadu1247220TotalTamil Nadu1247220TotalTamil Nadu1247220Muzaina Hetim Toll Paza For The Gorakhpur By Pass SectionUttar Pradesh1232280Muzaina Hetim Toll Paza For The Gorakhpur - KasiyaUttar Pradesh1241210Brijghat Toll Paza For The Hapur - Garhmuketesw arUttar Pradesh1235240Dasna Toll Paza & Hapur BypassUttar Pradesh1211140Ashapur - Thariw an (Chitaura toll plaza)Uttar Pradesh1233200Tundla - Makhanpur (Dasna toll plaza)Uttar Pradesh1233200Tundla - Makhanpur (Dasna toll plaza)Uttar Pradesh1231280Allahabad - Mangaw an Section (Naini toll plaza)Uttar Pradesh12590Sikandra - Bhaunti (Sikandra toll plaza)Uttar Pradesh1256340Bara - Orai, Annuity (Chamari toll plaza)Uttar Pradesh1266200Basti - Gorakhpur (Mandw anagar toll plaza)Uttar Pradesh1265370Jhansi - Lailtpur (Vighaket toll plaza)Uttar Pradesh1265370Jonch-Orai (Aff Toll plaza)Uttar Pradesh1265370Poonch-Orai (Aff Toll plaza)U	Tirunelvelli – Panangudi (Nanguneri)	Tamil Nadu	12	62	230
Boothakudi Toll Plaza, Trichy- TovarankurichiTamil Nadu1261330Etturvattum Toll Plaza , Virudhunagar- KovilpattiTamil Nadu1247220TotalTamil Nadu1247220TotalTamil Nadu3512880Muzaina Hetim Toll Plaza For The Gorakhpur By Pass SectionUttar Pradesh1232280Muzaina Hetim Toll Plaza For The Gorakhpur - KasiyaUttar Pradesh1241210Brijghat Toll Plaza For The Hapur - Garhmuketesw arUttar Pradesh1235240Dasna Toll Plaza & Hapur BypassUttar Pradesh1211140Ashapur - Thariw an (Chitaura toll plaza)Uttar Pradesh1231280Ghaziabad Hapur - Hapur Bypass (Dasna toll plaza)Uttar Pradesh1231280Tundla - Mangaw an Section (Naini toll plaza)Uttar Pradesh12590Sikandra - Bhaunti (Sikandra toll plaza)Uttar Pradesh1256340Bara - Orai, Annuity (Chamari toll plaza)Uttar Pradesh1246200Basi - Gorakhpur (Wandw anagar toll plaza)Uttar Pradesh1262300Jhansi - Lalitpur (Vighaket toll plaza)Uttar Pradesh1265370Ponch Orai (Alf toll plaza)Uttar Pradesh1265370Ponch Crai (Alf toll plaza)Uttar Pradesh1265370Jhansi - Ponch (Serri toll plaza)Uttar Pradesh1265370Ponch-Orai (Alf toll plaza)Uttar	Tirunelveli- Tuticorin (Toll plaza at 11.725 km)	Tamil Nadu	12	47	190
Elturvattum Toll Plaza , Virudhunagar- KovilpattiTamil Nadu1247220TotalTamil Nadu3512880Tendua Toll Plaza For The Gorakhpur By Pass SectionUttar Pradesh1232280Muzaina Hetim Toll Plaza For The Gorakhpur - KasiyaUttar Pradesh1241210Brijghat Toll Plaza For The Hapur - Garhmuketesw arUttar Pradesh1235240Dasna Toll Plaza & Hapur BypassUttar Pradesh1211140Ashapur - Thariw an (Chitaura toll plaza)Uttar Pradesh1261480Ghaziabad Hapur - Hapur Bypass (Dasna toll plaza)Uttar Pradesh1233200Tundla - Makhanpur (Dasna toll plaza)Uttar Pradesh1231280Allahabad - Mangaw an Section (Naini toll plaza)Uttar Pradesh12590Sikandra - Bhaunti (Sikandra toll plaza)Uttar Pradesh1277120Brijgahat - Moradabad (Joya toll plaza)Uttar Pradesh1256340Bara - Orai, Annuity (Chamari toll plaza)Uttar Pradesh1262300Jansi - Laltpur (Vighaket toll plaza)Uttar Pradesh1265370Basti - Gorakhpur (Mandw anagar toll plaza)Uttar Pradesh1265370Jhansi - Laltpur (Vighaket toll plaza)Uttar Pradesh1265370Jhansi - Bonch (Serrri toll plaza)Uttar Pradesh1265370Poonch-Orai (ATI tol plaza)Uttar Pradesh1265370Pon	Athur Toll Plaza, Tambaram- Tindivanam	Tamil Nadu	12	47	360
TotalTamil Nadu3512880Tendua Toll Plaza For The Gorakhpur By Pass SectionUttar Pradesh1232280Muzaina Hetim Toll Plaza For The Gorakhpur - KasiyaUttar Pradesh1241210Brijghat Toll Plaza For The Hapur - Garhmuketesw arUttar Pradesh1235240Dasna Toll Plaza & Hapur BypassUttar Pradesh1211140Ashapur - Thariw an (Chitaura toll plaza)Uttar Pradesh1261480Ghaziabad Hapur - Hapur Bypass (Dasna toll plaza)Uttar Pradesh1233200Tundla - Makhanpur (Dasna toll plaza)Uttar Pradesh1231280Allahabad - Mangaw an Section (Naini toll plaza)Uttar Pradesh12590Sikandra - Bhaunti (Sikandra toll plaza)Uttar Pradesh1256340Bara - Orai, Annuity (Chamari toll plaza)Uttar Pradesh1246200Basi - Gorakhpur (Mandw anagar toll plaza)Uttar Pradesh1262300Jhansi - Lalitpur (Vighaket toll plaza)Uttar Pradesh1265370Poonch-Orai (ATI toll plaza)Uttar Pradesh1265370Jhansi - Lalitpur (Vighaket toll plaza)Uttar Pradesh1265300Jhansi - Lalitpur (Vighaket toll plaza)Uttar Pradesh1265370Poonch-Orai (ATI toll plaza)Uttar Pradesh1265370Poonch-Orai (ATI toll plaza)Uttar Pradesh1265370Poonch-Orai (ATI toll pl	Boothakudi Toll Plaza, Trichy- Tovarankurichi	Tamil Nadu	12	61	330
Tendua Toll Plaza For The Gorakhpur By Pass SectionUttar Pradesh1232280Muzaina Hetim Toll Plaza For The Gorakhpur - KasiyaUttar Pradesh1241210Brijghat Toll Plaza For The Hapur - Garhmuketesw arUttar Pradesh1235240Dasna Toll Plaza & Hapur BypassUttar Pradesh1211140Ashapur - Thariw an (Chitaura toll plaza)Uttar Pradesh1261480Ghaziabad Hapur - Hapur Bypass (Dasna toll plaza)Uttar Pradesh1233200Tundla - Wakhanpur (Dasna toll plaza)Uttar Pradesh1231280Allahabad - Mangaw an Section (Naini toll plaza)Uttar Pradesh12590Sikandra - Bhaunti (Sikandra toll plaza)Uttar Pradesh1256340Bara - Orai, Annuity (Chamari toll plaza)Uttar Pradesh1246200Basti - Gorakhpur (Wandw anagar toll plaza)Uttar Pradesh1262300Jhansi - Lalitpur (Vighaket toll plaza)Uttar Pradesh1265370Poonch-Orai (AIT toll plaza)Uttar Pradesh1265370Poonch-Orai (AIT toll plaza)Uttar Pradesh1265370Poonch-Orai (AIT toll plaza)Uttar Pradesh1248410Allahabad toll plaza (Lucknow - Kanpur)Uttar Pradesh1248410Allahabad toll plaza (Lucknow - Kanpur)Uttar Pradesh1248410Naw abganj Toll Plaza (Lucknow - Kanpur)Uttar Pradesh1248<	Etturvattum Toll Plaza , Virudhunagar- Kovilpatti	Tamil Nadu	12	47	220
Muzaina Hetim Toll Plaza For The Gorakhpur - KasiyaUttar Pradesh1241210Brijghat Toll Plaza For The Hapur - Garhmuketesw arUttar Pradesh1235240Dasna Toll Plaza & Hapur BypassUttar Pradesh1211140Ashapur - Thariw an (Chitaura toll plaza)Uttar Pradesh1261480Ghaziabad Hapur - Hapur Bypass (Dasna toll plaza)Uttar Pradesh1233200Tundla - Makhanpur (Dasna toll plaza)Uttar Pradesh1231280Allahabad - Mangaw an Section (Naini toll plaza)Uttar Pradesh12590Sikandra - Bhaunti (Sikandra toll plaza)Uttar Pradesh1256340Brijgahat - Moradabad (Joya toll plaza)Uttar Pradesh1256340Bara - Orai, Annuity (Chamari toll plaza)Uttar Pradesh1262300Basti - Gorakhpur (Wandw anagar toll plaza)Uttar Pradesh1262300Jhansi - Lalitpur (Vighaket toll plaza)Uttar Pradesh1265370Jonch - Orai (ATT toll plaza)Uttar Pradesh1265370Jhansi - Poonch (Semri toll plaza)Uttar Pradesh1265370Poonch-Orai (ATT toll plaza)Uttar Pradesh1248410Shahjahanpur Toll Plaza In The Section At Garrah River BridgeUttar Pradesh12NA20Naw abganj Toll Plaza (Lucknow - Kanpur)Uttar Pradesh1248410Allahabad toll plaza (Sihori Uparhar Toll Plaza, Adampur TollHaz	Total	Tamil Nadu		351	2880
Brijghat Toll Plaza For The Hapur – Garhmuketesw arUttar Pradesh1235240Dasna Toll Plaza & Hapur BypassUttar Pradesh1211140Ashapur – Thariw an (Chitaura toll plaza)Uttar Pradesh1261480Ghaziabad Hapur – Hapur Bypass (Dasna toll plaza)Uttar Pradesh1233200Tundla - Makhanpur (Dasna toll plaza)Uttar Pradesh1231280Allahabad - Mangaw an Section (Naini toll plaza)Uttar Pradesh12590Sikandra – Bhaunti (Sikandra toll plaza)Uttar Pradesh1277120Brijghat – Moradabad (Joya toll plaza)Uttar Pradesh1256340Bara – Orai, Annuity (Charnari toll plaza)Uttar Pradesh1266400Basti – Gorakhpur (Mandw anagar toll plaza)Uttar Pradesh1262300Jhansi – Lalitpur (Vighaket toll plaza)Uttar Pradesh125070Jhansi – Donch (Semri toll plaza)Uttar Pradesh1265370Jonani – Donch (Semri toll plaza)Uttar Pradesh1265370Jhansi – Donch (Semri toll plaza)Uttar Pradesh1265400Shahjahanpur Toll Plaza h The Section At Garrah River BridgeUttar Pradesh1248410Allahabad toll plaza (Lucknow - Kanpur)Uttar Pradesh1248410Allahabad toll plaza (Sihori Uparhar Toll Plaza, Adampur TollHaze Adampur Toll48410Allahabad toll plaza (Sihori Uparhar Toll Plaza, Adampur Toll <td>Tendua Toll Plaza For The Gorakhpur By Pass Section</td> <td>Uttar Pradesh</td> <td>12</td> <td>32</td> <td>280</td>	Tendua Toll Plaza For The Gorakhpur By Pass Section	Uttar Pradesh	12	32	280
Dasa Toll Plaza & Hapur BypassUttar Pradesh1211140Ashapur - Thariw an (Chitaura toll plaza)Uttar Pradesh1261480Ghaziabad Hapur - Hapur Bypass (Dasna toll plaza)Uttar Pradesh1233200Tundla -Makhanpur (Dasna toll plaza)Uttar Pradesh1231280Allahabad - Mangaw an Section (Naini toll plaza)Uttar Pradesh12590Sikandra - Bhaunti (Sikandra toll plaza)Uttar Pradesh1277120Brijgahat - Moradabad (Joya toll plaza)Uttar Pradesh1256340Bara - Orai, Annuity (Chamari toll plaza)Uttar Pradesh1268470Kasiya - Up/Bihar Border (Salemgarh toll plaza)Uttar Pradesh1262300Jhansi - Lalitpur (Vighaket toll plaza)Uttar Pradesh1265370Poonch (Semri toll plaza)Uttar Pradesh1265370Jhansi - Poonch (Semri toll plaza)Uttar Pradesh1265400Shahjahanpur Toll Plaza In The Section At Garrah River BridgeUttar Pradesh1248410Allahabad toll plaza (Sihori Uparhar Toll Plaza, Adampur TollUttar Pradesh1248410Allahabad toll plaza (Sihori Uparhar Toll Plaza, Adampur TollHaza, Adampur Toll28800	Muzaina Hetim Toll Plaza For The Gorakhpur - Kasiya	Uttar Pradesh	12	41	210
Ashapur – Thariwan (Chitaura toll plaza)Uttar Pradesh1261480Ghaziabad Hapur – Hapur Bypass (Dasna toll plaza)Uttar Pradesh1233200Tundla -Makhanpur (Dasna toll plaza)Uttar Pradesh1231280Allahabad - Mangaw an Section (Naini toll plaza)Uttar Pradesh12590Sikandra – Bhaunti (Sikandra toll plaza)Uttar Pradesh1277120Brijgahat – Moradabad (Joya toll plaza)Uttar Pradesh1256340Bara – Orai, Annuity (Chamari toll plaza)Uttar Pradesh1268470Kasiya – Up/Bihar Border (Salemgarh toll plaza)Uttar Pradesh1262300Jhansi – Lalitpur (Vighaket toll plaza)Uttar Pradesh1262300Jhansi – Lalitpur (Vighaket toll plaza)Uttar Pradesh1265370Poonch (Semri toll plaza)Uttar Pradesh1265370Poonch-Orai (AIT toll plaza)Uttar Pradesh1265400Shahjahanpur Toll Plaza In The Section At Garrah River BridgeUttar Pradesh12NA20Naw abganj Toll Plaza (Lucknow - Kanpur)Uttar Pradesh1248410Allahabad toll plaza (Sihori Uparhar Toll Plaza, Adampur TollHaza, Adampur Toll284800	Brijghat Toll Plaza For The Hapur – Garhmuketesw ar	Uttar Pradesh	12	35	240
Ghaziabad Hapur – Hapur Bypass (Dasna toll plaza)Uttar Pradesh1233200Tundla - Makhanpur (Dasna toll plaza)Uttar Pradesh1231280Allahabad - Mangaw an Section (Naini toll plaza)Uttar Pradesh12590Sikandra – Bhaunti (Sikandra toll plaza)Uttar Pradesh1277120Brijgahat – Moradabad (Joya toll plaza)Uttar Pradesh1256340Bara – Orai, Annuity (Chamari toll plaza)Uttar Pradesh2468470Kasiya – Up/Bihar Border (Salemgarh toll plaza)Uttar Pradesh1246200Basti – Gorakhpur (Mandw anagar toll plaza)Uttar Pradesh1262300Jhansi – Lalitpur (Vighaket toll plaza)Uttar Pradesh1265370Jhansi – Roonch (Semri toll plaza)Uttar Pradesh1265370Joonch-Orai (AIT toll plaza)Uttar Pradesh1265400Shahjahanpur Toll Plaza In The Section At Garrah River BridgeUttar Pradesh1248410Allahabad toll plaza (Sihori Uparhar Toll Plaza, Adampur TollUttar Pradesh1248410Allahabad toll plaza (Sihori Uparhar Toll Plaza, Adampur TollHaza, Rajapur Maksudan Toll Plaza, Bhopatpur Toll Plaza,Uttar Pradesh1284800	Dasna Toll Plaza & Hapur Bypass	Uttar Pradesh	12	11	140
Tundla - Makhapur (Dasa toll plaza)Uttar Pradesh1231280Allahabad - Mangaw an Section (Naini toll plaza)Uttar Pradesh12590Sikandra - Bhaunti (Sikandra toll plaza)Uttar Pradesh1277120Brijgahat - Moradabad (Joya toll plaza)Uttar Pradesh1256340Bara - Orai, Annuity (Chamari toll plaza)Uttar Pradesh2468470Kasiya - Up/Bihar Border (Salemgarh toll plaza)Uttar Pradesh1246200Basti - Gorakhpur (Mandw anagar toll plaza)Uttar Pradesh1262300Jhansi - Lalitpur (Vighaket toll plaza)Uttar Pradesh125070Jhansi - Poonch (Semri toll plaza)Uttar Pradesh1265370Poonch-Orai (AIT toll plaza)Uttar Pradesh1265400Shahjahanpur Toll Plaza In The Section At Garrah River BridgeUttar Pradesh121248410Allahabad toll plaza (Sihori Uparhar Toll Plaza, Adampur TollUttar Pradesh1284800	Ashapur – Thariw an (Chitaura toll plaza)	Uttar Pradesh	12	61	480
Allahabad - Mangaw an Section (Naini toll plaza)Uttar Pradesh12590Sikandra - Bhaunti (Sikandra toll plaza)Uttar Pradesh1277120Brijgahat - Moradabad (Joya toll plaza)Uttar Pradesh1256340Bara - Orai, Annuity (Chamari toll plaza)Uttar Pradesh2468470Kasiya - Up/Bihar Border (Salemgarh toll plaza)Uttar Pradesh1246200Basti - Gorakhpur (Mandw anagar toll plaza)Uttar Pradesh1262300Jhansi - Lalitpur (Vighaket toll plaza)Uttar Pradesh125070Jhansi - Poonch (Semri toll plaza)Uttar Pradesh1265370Poonch-Orai (AIT toll plaza)Uttar Pradesh1265400Shahjahanpur Toll Plaza In The Section At Garrah River BridgeUttar Pradesh12NA20Naw abganj Toll Plaza (Lucknow - Kanpur)Uttar Pradesh1248410Allahabad toll plaza (Sihori Uparhar Toll Plaza, Adampur TollHaza, Rajapur Maksudan Toll Plaza, Bhopatpur Toll Plaza,Uttar Pradesh1284800	Ghaziabad Hapur – Hapur Bypass (Dasna toll plaza)	Uttar Pradesh	12	33	200
Sikandra – Bhaunti (Sikandra toll plaza)Uttar Pradesh1277120Brijgahat – Moradabad (Joya toll plaza)Uttar Pradesh1256340Bara – Orai, Annuity (Chamari toll plaza)Uttar Pradesh2468470Kasiya – Up/Bihar Border (Salemgarh toll plaza)Uttar Pradesh1246200Basti – Gorakhpur (Mandw anagar toll plaza)Uttar Pradesh1262300Jhansi – Lalitpur (Vighaket toll plaza)Uttar Pradesh125070Jhansi – Poonch (Semri toll plaza)Uttar Pradesh1265370Poonch-Orai (AIT toll plaza)Uttar Pradesh1265400Shahjahanpur Toll Plaza In The Section At Garrah River BridgeUttar Pradesh1248410Allahabad toll plaza (Sihori Uparhar Toll Plaza, Adampur TollPlaza, Rajapur Maksudan Toll Plaza, Bhopatpur Toll Plaza,Uttar Pradesh1284800	Tundla -Makhanpur (Dasna toll plaza)	Uttar Pradesh	12	31	280
Brijgahat – Moradabad (Joya toll plaza)Uttar Pradesh1256340Bara – Orai, Annuity (Chamari toll plaza)Uttar Pradesh2468470Kasiya – Up/Bihar Border (Salemgarh toll plaza)Uttar Pradesh1246200Basti – Gorakhpur (Mandw anagar toll plaza)Uttar Pradesh1262300Jhansi – Lalitpur (Vighaket toll plaza)Uttar Pradesh125070Jhansi – Poonch (Semri toll plaza)Uttar Pradesh1265370Poonch-Orai (AIT toll plaza)Uttar Pradesh1265400Shahjahanpur Toll Plaza In The Section At Garrah River BridgeUttar Pradesh12NA20Naw abganj Toll Plaza (Lucknow - Kanpur)Uttar Pradesh1248410Allahabad toll plaza (Sihori Uparhar Toll Plaza, Adampur TollHaza, Rajapur Maksudan Toll Plaza, Bhopatpur Toll Plaza,Uttar Pradesh1284800	Allahabad - Mangaw an Section (Naini toll plaza)	Uttar Pradesh	12	5	90
Bara - Orai, Annuity (Chamari toll plaza)Uttar Pradesh2468470Kasiya - Up/Bihar Border (Salemgarh toll plaza)Uttar Pradesh1246200Basti - Gorakhpur (Mandw anagar toll plaza)Uttar Pradesh1262300Jhansi - Lalitpur (Vighaket toll plaza)Uttar Pradesh125070Jhansi - Lalitpur (Vighaket toll plaza)Uttar Pradesh125070Jhansi - Poonch (Semri toll plaza)Uttar Pradesh1265370Poonch-Orai (AIT toll plaza)Uttar Pradesh1265400Shahjahanpur Toll Plaza In The Section At Garrah River BridgeUttar Pradesh12NA20Naw abganj Toll Plaza (Lucknow - Kanpur)Uttar Pradesh1248410Allahabad toll plaza (Sihori Uparhar Toll Plaza, Adampur TollPlaza, Rajapur Maksudan Toll Plaza, Bhopatpur Toll Plaza,Uttar Pradesh1284800	Sikandra – Bhaunti (Sikandra toll plaza)	Uttar Pradesh	12	77	120
Kasiya – Up/Bihar Border (Salemgarh toll plaza)Uttar Pradesh1246200Basti – Gorakhpur (Mandw anagar toll plaza)Uttar Pradesh1262300Jhansi – Lalitpur (Vighaket toll plaza)Uttar Pradesh125070Jhansi – Poonch (Semri toll plaza)Uttar Pradesh1265370Poonch-Orai (AIT toll plaza)Uttar Pradesh1265400Shahjahanpur Toll Plaza In The Section At Garrah River BridgeUttar Pradesh12NA20Naw abganj Toll Plaza (Lucknow - Kanpur)Uttar Pradesh1248410Allahabad toll plaza (Sihori Uparhar Toll Plaza, Adampur TollPlaza, Rajapur Maksudan Toll Plaza, Bhopatpur Toll Plaza,Uttar Pradesh1284800	Brijgahat – Moradabad (Joya toll plaza)	Uttar Pradesh	12	56	340
Basti – Gorakhpur (Mandw anagar toll plaza)Uttar Pradesh1262300Jhansi – Lalitpur (Vighaket toll plaza)Uttar Pradesh125070Jhansi – Poonch (Semri toll plaza)Uttar Pradesh1265370Poonch-Orai (AIT toll plaza)Uttar Pradesh1265400Shahjahanpur Toll Plaza In The Section At Garrah River BridgeUttar Pradesh12NA20Naw abganj Toll Plaza (Lucknow - Kanpur)Uttar Pradesh1248410Allahabad toll plaza (Sihori Uparhar Toll Plaza, Adampur TollPlaza, Rajapur Maksudan Toll Plaza, Bhopatpur Toll Plaza,Uttar Pradesh1284800	Bara – Orai, Annuity (Chamari toll plaza)	Uttar Pradesh	24	68	470
Jhansi – Lalitpur (Vighaket toll plaza)Uttar Pradesh125070Jhansi – Poonch (Semri toll plaza)Uttar Pradesh1265370Poonch-Orai (AIT toll plaza)Uttar Pradesh1265400Shahjahanpur Toll Plaza In The Section At Garrah River BridgeUttar Pradesh12NA20Naw abganj Toll Plaza (Lucknow - Kanpur)Uttar Pradesh1248410Allahabad toll plaza (Sihori Uparhar Toll Plaza, Adampur TollUttar Pradesh1284800	Kasiya – Up/Bihar Border (Salemgarh toll plaza)	Uttar Pradesh	12	46	200
Jhansi – Poonch (Semri toll plaza)Uttar Pradesh1265370Poonch-Orai (AIT toll plaza)Uttar Pradesh1265400Shahjahanpur Toll Plaza In The Section At Garrah River BridgeUttar Pradesh12NA20Naw abganj Toll Plaza (Lucknow - Kanpur)Uttar Pradesh1248410Allahabad toll plaza (Sihori Uparhar Toll Plaza, Adampur TollHaza, Rajapur Maksudan Toll Plaza, Bhopatpur Toll Plaza,Uttar Pradesh1284800	Basti – Gorakhpur (Mandw anagar toll plaza)	Uttar Pradesh	12	62	300
Poonch-Orai (AIT toll plaza)Uttar Pradesh1265400Shahjahanpur Toll Plaza In The Section At Garrah River BridgeUttar Pradesh12NA20Naw abganj Toll Plaza (Lucknow - Kanpur)Uttar Pradesh1248410Allahabad toll plaza (Sihori Uparhar Toll Plaza, Adampur TollUttar Pradesh1284800	Jhansi – Lalitpur (Vighaket toll plaza)	Uttar Pradesh	12	50	70
Shahjahanpur Toll Plaza In The Section At Garrah River BridgeUttar Pradesh12NA20Naw abganj Toll Plaza (Lucknow - Kanpur)Uttar Pradesh1248410Allahabad toll plaza (Sihori Uparhar Toll Plaza, Adampur TollPlaza, Rajapur Maksudan Toll Plaza, Bhopatpur Toll Plaza,Uttar Pradesh1284800	Jhansi – Poonch (Semri toll plaza)	Uttar Pradesh	12	65	370
Naw abganj Toll Plaza (Lucknow - Kanpur)Uttar Pradesh1248410Allahabad toll plaza (Sihori Uparhar Toll Plaza, Adampur TollPlaza, Rajapur Maksudan Toll Plaza, Bhopatpur Toll Plaza,Uttar Pradesh1284800	Poonch-Orai (AIT toll plaza)	Uttar Pradesh	12	65	400
Allahabad toll plaza (Sihori Uparhar Toll Plaza, Adampur TollPlaza, Rajapur Maksudan Toll Plaza, Bhopatpur Toll Plaza,Uttar Pradesh1284800	Shahjahanpur Toll Plaza In The Section At Garrah River Bridge	Uttar Pradesh	12	NA	20
Plaza, Rajapur Maksudan Toll Plaza, Bhopatpur Toll Plaza, Uttar Pradesh 12 84 800	Naw abganj Toll Plaza (Lucknow - Kanpur)	Uttar Pradesh	12	48	410
	Allahabad toll plaza (Sihori Uparhar Toll Plaza, Adampur Toll				
Sujaula Toll Plaza)		Uttar Pradesh	12	84	800
	Sujaula Toll Plaza)				



Anantram Toll Plaza (Etaw ah - Sikandra Section)	Uttar Pradesh	12	75	420
Chitaura Toll Plaza (Ashapur – Thariw an Section)	Uttar Pradesh	12	62	410
Katoghan Toll Plaza (Rampur – Khakraj - Thariw an Section)	Uttar Pradesh	12	58	270
Lalanagar Toll Plaza (Allahabad) – Rajatalab (Varanasi) Section)	Uttar Pradesh	12	72	290
Purw ameer Toll Plaza (Bhaunti - Fatrhpur)	Uttar Pradesh	12	51	290
Total	Uttar Pradesh		1189	7100
	ottar i rudeshi		1100	1100
Sonapetya Toll Plaza (Near Mecheda)	West Bengal	12	52	220
		12 12		
Sonapetya Toll Plaza (Near Mecheda)	West Bengal		52	220
Sonapetya Toll Plaza (Near Mecheda) Budbud - Palsit (Palsit toll plaza)	West Bengal West Bengal	12	52 62	220 620

# NHAI projects (2013-14)

Project	State	Contract Period (months)	Length (km)	Annual Potential Collection (in millions)
Srikakulam – Champavati (Chilakapalem toll plaza)	Andhra Pradesh	12	50	280
Champavati/Kopperi (Nathavalsa tll plaza)	Andhra Pradesh	12	44	240
Maharashtra/AP border – Islamnagar section (Pippalw ada toll plaza)	Andhra Pradesh	12	55	210
Ankapalli– Tuni (Vempadu toll plaza)	Andhra Pradesh	12	116	620
Bommuru - Gundugolanu (Tanuku toll plaza)	Andhra Pradesh	12	108	630
Tuni – Rajamundary (Krishnavaram toll plaza)	Andhra Pradesh	12	84	570
Nandigram - Ichhapuram (Laxmipuram toll plaza)	Andhra Pradesh	12	36	220
lcchapuram – Puintola (Bellupuda toll plaza)	Andhra Pradesh	12	45	200
Visakhapatnam Port Connectivity Project (Viz port)	Andhra Pradesh	12	0	90
Vishakhapatnam - Ankapalli(Aganampudi Toll Plaza)	Andhra Pradesh	12	41	179
Kadhal-Armur(Gamjal Toll Plaza)	Andhra Pradesh	12	31	127
Gundugolanu-Vijayaw ada(Kalaparru Toll Plaza)	Andhra Pradesh	12	39	207
Nandigama - Srikakulam(Madapam Toll Plaza)	Andhra Pradesh	12	63	298
Adloor Yellareddy-Gundla Pochampally(Manoharabad Toll Plaza)	Andhra Pradesh	12	103	443
Gundugolanu-Vijayaw ada(Pottipadu Toll Plaza)	Andhra Pradesh	12	39	214
Kothakota bypass–Kurnool(Pullur Toll Plaza)	Andhra Pradesh	12	75	542
Total	Andhra Pradesh		929	5069
Aurangabad – Barachatti (Sau Kala toll plaza)	Bihar	12	60	320
Purnea-Dalkhola (Barsoni toll plaza)	Bihar	12	37	180
Darbhanga - Kosi Bund Section (Naruar toll plaza)	Bihar	12	79	205
Mokama-Munger Section (Bulgudar toll plaza)	Bihar	24	69	110
Pulparas - Saraigarh(Asanpur Toll Plaza)	Bihar	24	10	156
Forbesganj-Purnea(Haribara Toll Plaza)	Bihar	12	79	152



Khagaria - Purnea(Kharik Toll Plaza)	Bihar	3	140	0
Muzaffarpur-Darbhanga(Maithi Toll Plaza)	Bihar	12	70	228
Khagaria - Purnea(Maranga Toll Plaza)	Bihar	12	140	115
Kotw a-Mehsi-Muzaffarpur(Parsoni Toll Plaza)	Bihar	12	80	276
Total	Bihar		763	1741
Barachatti-Gorhar (Rasoiya Dhamana toll plaza)	Jharkhand	12	80	400
Hazaribagh-Ranchi (Pundag toll plaza)	Jharkhand	24	74	370
Barw a Adda - Panagarh(Beliyad Toll Plaza)	Jharkhand	12	117	415
Gorhar - Barw a Adda(Ghangari Toll Plaza)	Jharkhand	12	79	629
Total	Jharkhand		349	1814
Gabbur- Devgiri (Bankapur toll plaza)	Karnataka	12	64	370
Hadadi- Devgiri ( Chalaagiri toll plaza)	Karnataka	12	80	420
Doddasiddanahally- Hadadi (Hebbalu toll plaza)	Karnataka	12	71	370
Hattargi - Hirebagew adi(Hattargi Toll Plaza)	Karnataka	12	22	130
Maharashtra Border -Belgaum(Kognoli Toll Plaza)	Karnataka	12	55	295
ROB Padannakkad Toll Plaza	Karnataka	12	1	59
Total	Karnataka		293	1644
Edapally to Aroor Section (Kumbalam toll plaza)	Kerala	12	16	80
ROB Padannakkad	Kerala	12	1	60
Total	Kerala		17	140
Allonia toll plaza (Lakhnadon to Mahagaon)	Madhya Pradesh	24	57	200
Agra - Dholpur(Baretha Toll Plaza)	Madhya Pradesh	12	43	157
Morana - Gw alior(Choundha Toll Plaza)	Madhya Pradesh	12	42	162
Mehra Toll Plaza Gw alior Bypass	Madhya Pradesh	12		129
Total	Madhva Pradesh		142	648
Total JNPT (Toll Plaza Near Chirle village &Toll Plaza near Karanjade village)	Madhya Pradesh Maharashtra	12	142 29	648 590
		12 12		
JNPT (Toll Plaza Near Chirle village &Toll Plaza near Karanjade village)	Maharashtra		29	590
JNPT (Toll Plaza Near Chirle village &Toll Plaza near Karanjade village) Borkhedi-Wadner(Daroda Toll Plaza) Total	Maharashtra Maharashtra		29 58	590 156
JNPT (Toll Plaza Near Chirle village &Toll Plaza near Karanjade village) Borkhedi-Wadner(Daroda Toll Plaza) Total Srirampur Toll Plaza	Maharashtra Maharashtra Maharashtra	12	29 58 87	590 156 746
JNPT (Toll Plaza Near Chirle village &Toll Plaza near Karanjade village) Borkhedi-Wadner(Daroda Toll Plaza) Total Srirampur Toll Plaza Sunakhala-Bhubaneshw ar(Gangapada Toll Plaza)	Maharashtra Maharashtra Maharashtra Odisha Odisha	12 12	29 58 <b>87</b> 77 65	590 156 746 220 360
JNPT (Toll Plaza Near Chirle village &Toll Plaza near Karanjade village) Borkhedi-Wadner(Daroda Toll Plaza) Total Srirampur Toll Plaza Sunakhala-Bhubaneshw ar(Gangapada Toll Plaza) Bhadrak-Chetia (Panikoili Toll Plaza)	Maharashtra Maharashtra Maharashtra Odisha Odisha Odisha	12 12 12 12	29 58 87 77 65 73	590 156 746 220 360 368
JNPT (Toll Plaza Near Chirle village &Toll Plaza near Karanjade village) Borkhedi-Wadner(Daroda Toll Plaza) Total Srirampur Toll Plaza Sunakhala-Bhubaneshw ar(Gangapada Toll Plaza) Bhadrak-Chetia (Panikoili Toll Plaza) Bhadrak-Balasore(Sergarh Toll Plaza)	Maharashtra Maharashtra Maharashtra Odisha Odisha Odisha Odisha	12 12 12	29 58 <b>87</b> 77 65 73 63	590 156 <b>746</b> 220 360 368 349
JNPT (Toll Plaza Near Chirle village &Toll Plaza near Karanjade village) Borkhedi-Wadner(Daroda Toll Plaza) Total Srirampur Toll Plaza Sunakhala-Bhubaneshw ar(Gangapada Toll Plaza) Bhadrak-Chetia (Panikoili Toll Plaza) Bhadrak-Balasore(Sergarh Toll Plaza) Total	Maharashtra Maharashtra Odisha Odisha Odisha Odisha Odisha Odisha	12 12 12 12 12 12	29 58 87 77 65 73 63 278	590 156 746 220 360 368
JNPT (Toll Plaza Near Chirle village &Toll Plaza near Karanjade village) Borkhedi-Wadner(Daroda Toll Plaza) Total Srirampur Toll Plaza Sunakhala-Bhubaneshw ar(Gangapada Toll Plaza) Bhadrak-Chetia (Panikoili Toll Plaza) Bhadrak-Balasore(Sergarh Toll Plaza) Total Rithola- Udaipur (Narayanpura toll plaza)	Maharashtra Maharashtra Maharashtra Odisha Odisha Odisha Odisha Odisha Rajasthan	12 12 12 12 12 12	29 58 87 77 65 73 63 278 100	590 156 746 220 360 368 349 1297 500
JNPT (Toll Plaza Near Chirle village &Toll Plaza near Karanjade village) Borkhedi-Wadner(Daroda Toll Plaza) Total Srirampur Toll Plaza Sunakhala-Bhubaneshw ar(Gangapada Toll Plaza) Bhadrak-Chetia (Panikoili Toll Plaza) Bhadrak-Balasore(Sergarh Toll Plaza) Bhadrak-Balasore(Sergarh Toll Plaza) Total Rithola- Udaipur (Narayanpura toll plaza) Chittorgarh Bypass section (Rithola toll plaza)	Maharashtra Maharashtra Maharashtra Odisha Odisha Odisha Odisha Odisha Rajasthan Rajasthan	12 12 12 12 12 12 12 12	29 58 87 77 65 73 63 278 100 NA	590 156 746 220 360 368 349 1297 500 440
JNPT (Toll Plaza Near Chirle village &Toll Plaza near Karanjade village) Borkhedi-Wadner(Daroda Toll Plaza) <b>Total</b> Srirampur Toll Plaza Sunakhala-Bhubaneshw ar(Gangapada Toll Plaza) Bhadrak-Chetia (Panikoili Toll Plaza) Bhadrak-Balasore(Sergarh Toll Plaza) Bhadrak-Balasore(Sergarh Toll Plaza) <b>Total</b> Rithola- Udaipur (Narayanpura toll plaza) Chittorgarh Bypass section (Rithola toll plaza) Bhilw ara-Chittorgarh(Jojro-Ka-Kheda Toll Plaza)	Maharashtra Maharashtra Maharashtra Odisha Odisha Odisha Odisha Odisha Rajasthan Rajasthan Rajasthan	12 12 12 12 12 12 12 12 12 12	29 58 87 77 65 73 63 278 100 NA 83	590 156 746 220 360 368 349 <b>1297</b> 500 440 846
JNPT (Toll Plaza Near Chirle village &Toll Plaza near Karanjade village) Borkhedi-Wadner(Daroda Toll Plaza) <b>Total</b> Srirampur Toll Plaza Sunakhala-Bhubaneshw ar(Gangapada Toll Plaza) Bhadrak-Chetia (Panikoili Toll Plaza) Bhadrak-Balasore(Sergarh Toll Plaza) Bhadrak-Balasore(Sergarh Toll Plaza) <b>Total</b> Rithola- Udaipur (Narayanpura toll plaza) Chittorgarh Bypass section (Rithola toll plaza) Bhilw ara-Chittorgarh(Jojro-Ka-Kheda Toll Plaza) Nasirabad - Chittorgarh(Kanw aliyas Toll Plaza)	Maharashtra Maharashtra Maharashtra Odisha Odisha Odisha Odisha Odisha Rajasthan Rajasthan Rajasthan Rajasthan Rajasthan	12 12 12 12 12 12 12 12 12 12 12	29 58 87 77 65 73 63 278 100 NA 83 101	590 156 746 220 360 368 349 1297 500 440 846 1061
JNPT (Toll Plaza Near Chirle village &Toll Plaza near Karanjade village) Borkhedi-Wadner(Daroda Toll Plaza) <b>Total</b> Srirampur Toll Plaza Sunakhala-Bhubaneshw ar(Gangapada Toll Plaza) Bhadrak-Chetia (Panikoili Toll Plaza) Bhadrak-Balasore(Sergarh Toll Plaza) Bhadrak-Balasore(Sergarh Toll Plaza) <b>Total</b> Rithola- Udaipur (Narayanpura toll plaza) Chittorgarh Bypass section (Rithola toll plaza) Bhilw ara-Chittorgarh(Jojro-Ka-Kheda Toll Plaza) Nasirabad - Chittorgarh(Kanw aliyas Toll Plaza) Kherw ara-Ratanpur(Khandi Obari Toll Plaza)	Maharashtra Maharashtra Maharashtra Odisha Odisha Odisha Odisha Odisha Rajasthan Rajasthan Rajasthan Rajasthan Rajasthan	12 12 12 12 12 12 12 12 12 12	29 58 87 77 65 73 63 278 100 NA 83 101 40	590 156 746 220 360 368 349 <b>1297</b> 500 440 846 1061 236
JNPT (Toll Plaza Near Chirle village &Toll Plaza near Karanjade village) Borkhedi-Wadner(Daroda Toll Plaza) Total Srirampur Toll Plaza Sunakhala-Bhubaneshw ar(Gangapada Toll Plaza) Bhadrak-Chetia (Panikoili Toll Plaza) Bhadrak-Balasore(Sergarh Toll Plaza) Bhadrak-Balasore(Sergarh Toll Plaza) Bhadrak-Balasore(Sergarh Toll Plaza) Total Rithola- Udaipur (Narayanpura toll plaza) Chittorgarh Bypass section (Rithola toll plaza) Bhilw ara-Chittorgarh(Jojro-Ka-Kheda Toll Plaza) Nasirabad - Chittorgarh(Kanw aliyas Toll Plaza) Kherw ara-Ratanpur(Khandi Obari Toll Plaza)	Maharashtra Maharashtra Maharashtra Odisha Odisha Odisha Odisha Odisha Rajasthan Rajasthan Rajasthan Rajasthan Rajasthan Rajasthan	12 12 12 12 12 12 12 12 12 12 12 12	29 58 87 77 65 73 63 278 100 NA 83 101 40 324	590 156 746 220 360 368 349 <b>1297</b> 500 440 846 1061 236 <b>3083</b>
JNPT (Toll Plaza Near Chirle village &Toll Plaza near Karanjade village) Borkhedi-Wadner(Daroda Toll Plaza) Total Srirampur Toll Plaza Sunakhala-Bhubaneshw ar(Gangapada Toll Plaza) Bhadrak-Chetia (Panikoili Toll Plaza) Bhadrak-Balasore(Sergarh Toll Plaza) Bhadrak-Balasore(Sergarh Toll Plaza) Total Rithola- Udaipur (Narayanpura toll plaza) Chittorgarh Bypass section (Rithola toll plaza) Chittorgarh Bypass section (Rithola toll plaza) Bhilw ara-Chittorgarh(Jojro-Ka-Kheda Toll Plaza) Nasirabad - Chittorgarh(Kanw aliyas Toll Plaza) Kherw ara-Ratanpur(Khandi Obari Toll Plaza) Total Kovilpatti-Moondraaippu (Salaipudur toll plaza)	Maharashtra Maharashtra Maharashtra Odisha Odisha Odisha Odisha Odisha Rajasthan Rajasthan Rajasthan Rajasthan Rajasthan Rajasthan Rajasthan Rajasthan	12 12 12 12 12 12 12 12 12 12 12 12	29 58 87 77 65 73 63 278 100 NA 83 101 40 324 64	590 156 746 220 360 368 349 <b>1297</b> 500 440 846 1061 236 <b>3083</b> 220
JNPT (Toll Plaza Near Chirle village &Toll Plaza near Karanjade village) Borkhedi-Wadner(Daroda Toll Plaza) <b>Total</b> Srirampur Toll Plaza Sunakhala-Bhubaneshw ar(Gangapada Toll Plaza) Bhadrak-Chetia (Panikoili Toll Plaza) Bhadrak-Chetia (Panikoili Toll Plaza) Bhadrak-Balasore(Sergarh Toll Plaza) Bhadrak-Balasore(Sergarh Toll Plaza) <b>Total</b> Rithola- Udaipur (Narayanpura toll plaza) Chittorgarh Bypass section (Rithola toll plaza) Bhilw ara-Chittorgarh(Jojro-Ka-Kheda Toll Plaza) Nasirabad - Chittorgarh(Kanw aliyas Toll Plaza) Kherw ara-Ratanpur(Khandi Obari Toll Plaza) <b>Total</b> Kovilpatti-Moondraaippu (Salaipudur toll plaza) Tambaram- Tindivanam (Paranur toll plaza)	Maharashtra Maharashtra Maharashtra Odisha Odisha Odisha Odisha Odisha Rajasthan Rajasthan Rajasthan Rajasthan Rajasthan Rajasthan Rajasthan Rajasthan	12 12 12 12 12 12 12 12 12 12 12 12 12	29 58 87 77 65 73 63 278 100 NA 83 101 40 324 64 47	590 156 746 220 360 368 349 <b>1297</b> 500 440 846 1061 236 3083 220 506
JNPT (Toll Plaza Near Chirle village &Toll Plaza near Karanjade village) Borkhedi-Wadner(Daroda Toll Plaza) <b>Total</b> Srirampur Toll Plaza Sunakhala-Bhubaneshw ar(Gangapada Toll Plaza) Bhadrak-Chetia (Panikoili Toll Plaza) Bhadrak-Balasore(Sergarh Toll Plaza) Bhadrak-Balasore(Sergarh Toll Plaza) <b>Total</b> Rithola- Udaipur (Narayanpura toll plaza) Chittorgarh Bypass section (Rithola toll plaza) Bhilw ara-Chittorgarh(Jojro-Ka-Kheda Toll Plaza) Nasirabad - Chittorgarh(Kanw aliyas Toll Plaza) Kherw ara-Ratanpur(Khandi Obari Toll Plaza) <b>Total</b> Kovilpatti-Moondraaippu (Salaipudur toll plaza) Tambaram- Tindivanam (Paranur toll plaza)	Maharashtra Maharashtra Maharashtra Odisha Odisha Odisha Odisha Odisha Odisha Rajasthan Rajasthan Rajasthan Rajasthan Rajasthan Rajasthan Rajasthan Rajasthan Rajasthan	12 12 12 12 12 12 12 12 12 12 12 12 12 1	29 58 87 77 65 73 63 278 100 NA 83 101 40 324 64 47 64	590 156 746 220 360 368 349 <b>1297</b> 500 440 846 1061 236 3083 220 506 400
JNPT (Toll Plaza Near Chirle village &Toll Plaza near Karanjade village) Borkhedi-Wadner(Daroda Toll Plaza) Total Srirampur Toll Plaza Sunakhala-Bhubaneshw ar(Gangapada Toll Plaza) Bhadrak-Chetia (Panikoili Toll Plaza) Bhadrak-Balasore(Sergarh Toll Plaza) Bhadrak-Balasore(Sergarh Toll Plaza) Total Rithola- Udaipur (Narayanpura toll plaza) Chittorgarh Bypass section (Rithola toll plaza) Bhilw ara-Chittorgarh(Jojro-Ka-Kheda Toll Plaza) Nasirabad - Chittorgarh(Kanw aliyas Toll Plaza) Nasirabad - Chittorgarh(Kanw aliyas Toll Plaza) Kherw ara-Ratanpur(Khandi Obari Toll Plaza) Khorilpatti-Moondraaippu (Salaipudur toll plaza) Tovarankurichi to Madurai (Chittampatti toll plaza) Tovarankurichi to Madurai (Chittampatti toll plaza)	Maharashtra Maharashtra Maharashtra Odisha Odisha Odisha Odisha Odisha Odisha Rajasthan Rajasthan Rajasthan Rajasthan Rajasthan Rajasthan Rajasthan Rajasthan Rajasthan	12 12 12 12 12 12 12 12 12 12 12 12 12 1	29 58 87 77 65 73 63 278 100 NA 83 101 40 324 64 47 64 47	590 156 746 220 360 368 349 <b>1297</b> 500 440 846 1061 236 <b>3083</b> 220 506 400 186
JNPT (Toll Plaza Near Chirle village &Toll Plaza near Karanjade village) Borkhedi-Wadner(Daroda Toll Plaza) <b>Total</b> Srirampur Toll Plaza Sunakhala-Bhubaneshw ar(Gangapada Toll Plaza) Bhadrak-Chetia (Panikoili Toll Plaza) Bhadrak-Chetia (Panikoili Toll Plaza) Bhadrak-Balasore(Sergarh Toll Plaza) <b>Total</b> Rithola- Udaipur (Narayanpura toll plaza) Chittorgarh Bypass section (Rithola toll plaza) Bhilw ara-Chittorgarh(Jojro-Ka-Kheda Toll Plaza) Bhilw ara-Chittorgarh(Jojro-Ka-Kheda Toll Plaza) Nasirabad - Chittorgarh(Kanw aliyas Toll Plaza) Kherw ara-Ratanpur(Khandi Obari Toll Plaza) <b>Total</b> Kovilpatti-Moondraaippu (Salaipudur toll plaza) Tambaram- Tindivanam (Paranur toll plaza) Tovarankurichi to Madurai (Chittampatti toll plaza) Tirunelveli- Tuticorin (Toll plaza at 11.725 km) Madurai-Virudhnagar Section (Kappalur toll plaza)	Maharashtra Maharashtra Maharashtra Odisha Odisha Odisha Odisha Odisha Odisha Odisha Rajasthan Rajasthan Rajasthan Rajasthan Rajasthan Rajasthan Rajasthan Rajasthan Rajasthan Rajasthan Rajasthan	12 12 12 12 12 12 12 12 12 12 12 12 12 1	29 58 87 77 65 73 63 278 100 NA 83 101 40 324 64 47 64 47 64 47 51	590 156 746 220 360 368 349 <b>1297</b> 500 440 846 1061 236 <b>3083</b> 220 506 400 186 320
JNPT (Toll Plaza Near Chirle village &Toll Plaza near Karanjade village) Borkhedi-Wadner(Daroda Toll Plaza) <b>Total</b> Srirampur Toll Plaza Sunakhala-Bhubaneshw ar(Gangapada Toll Plaza) Bhadrak-Chetia (Panikoili Toll Plaza) Bhadrak-Balasore(Sergarh Toll Plaza) Bhadrak-Balasore(Sergarh Toll Plaza) <b>Total</b> Rithola- Udaipur (Narayanpura toll plaza) Chittorgarh Bypass section (Rithola toll plaza) Bhilw ara-Chittorgarh(Jojro-Ka-Kheda Toll Plaza) Nasirabad - Chittorgarh(Kanw aliyas Toll Plaza) Nasirabad - Chittorgarh(Kanw aliyas Toll Plaza) Kherw ara-Ratanpur(Khandi Obari Toll Plaza) <b>Total</b> Kovilpatti-Moondraaippu (Salaipudur toll plaza) Tambaram- Tindivanam (Paranur toll plaza) Tovarankurichi to Madurai (Chittampatti toll plaza) Tirunelveli- Tuticorin (Toll plaza at 11.725 km) Madurai-Virudhnagar Section (Kappalur toll plaza)	Maharashtra Maharashtra Maharashtra Odisha Odisha Odisha Odisha Odisha Odisha Odisha Rajasthan Rajasthan Rajasthan Rajasthan Rajasthan Rajasthan Rajasthan Rajasthan Rajasthan Rajasthan Rajasthan Rajasthan	12 12 12 12 12 12 12 12 12 12 12 12 12 1	29 58 87 77 65 73 63 278 100 NA 83 101 40 324 64 47 64 47 64 47 51 47	590 156 746 220 360 368 349 <b>1297</b> 500 440 846 1061 236 <b>3083</b> 220 506 400 186 320 473
JNPT (Toll Plaza Near Chirle village &Toll Plaza near Karanjade village) Borkhedi-Wadner(Daroda Toll Plaza) <b>Total</b> Srirampur Toll Plaza Sunakhala-Bhubaneshw ar(Gangapada Toll Plaza) Bhadrak-Chetia (Panikoili Toll Plaza) Bhadrak-Chetia (Panikoili Toll Plaza) Bhadrak-Balasore(Sergarh Toll Plaza) <b>Total</b> Rithola- Udaipur (Narayanpura toll plaza) Chittorgarh Bypass section (Rithola toll plaza) Bhilw ara-Chittorgarh(Jojro-Ka-Kheda Toll Plaza) Bhilw ara-Chittorgarh(Jojro-Ka-Kheda Toll Plaza) Nasirabad - Chittorgarh(Kanw aliyas Toll Plaza) Kherw ara-Ratanpur(Khandi Obari Toll Plaza) <b>Total</b> Kovilpatti-Moondraaippu (Salaipudur toll plaza) Tambaram- Tindivanam (Paranur toll plaza) Tovarankurichi to Madurai (Chittampatti toll plaza) Tirunelveli- Tuticorin (Toll plaza at 11.725 km) Madurai-Virudhnagar Section (Kappalur toll plaza)	Maharashtra Maharashtra Maharashtra Odisha Odisha Odisha Odisha Odisha Odisha Odisha Rajasthan Rajasthan Rajasthan Rajasthan Rajasthan Rajasthan Rajasthan Rajasthan Rajasthan Rajasthan Rajasthan	12 12 12 12 12 12 12 12 12 12 12 12 12 1	29 58 87 77 65 73 63 278 100 NA 83 101 40 324 64 47 64 47 64 47 51	590 156 746 220 360 368 349 <b>1297</b> 500 440 846 1061 236 <b>3083</b> 220 506 400 186 320





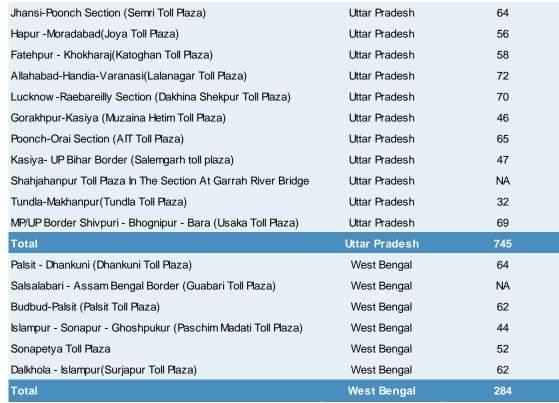
# NHAI projects (2014-15)

Aganampodi Toll PlazaAndhra Pradesh41Bellupada Toll PlazaAndhra Pradesh45Bellupada Toll PlazaAndhra Pradesh108Champavati/Kopperla-Visakhapatnam Section of NH-5Andhra Pradesh44Chilakapalem Toll PlazaAndhra Pradesh50Chilakapalem Toll PlazaAndhra Pradesh50Chilakapalem Toll PlazaAndhra Pradesh50Krishnavaram toll PlazaAndhra Pradesh84Visakhapatnam Port Connectivity Project in Andhra PradeshAndhra Pradesh63TotalAndhra Pradesh6363Cahlapara Toll PlazaAssam6262Cahlapara Toll PlazaAssam6263Cahlapara Toll PlazaAssam6263Cahlapara Toll PlazaAssam6363Cahlapara Toll PlazaAssam6263Cahlapara Toll PlazaBihar6963Cahlapara Toll PlazaBihar6963Cahlapara Toll PlazaBihar6963Cahlapara Toll PlazaBihar6963Cahlapara Toll PlazaBihar6963Cahlapara Toll PlazaBihar7063Cahlapara Toll PlazaBihar7063Cahlapara Toll PlazaBihar7063Cahlapara Toll PlazaBihar6963Cahlapara Toll PlazaBihar6963Cahlapara Toll PlazaBihar6963Cahlapara Toll PlazaBihar69
Bornmuru-Gundugolanu Section of NH-5 (Tanuku Toll Paza) Champavati/Kopperla-Visakhapatnam Section of NH-5 Nathavalasa Toll PlazaAndhra Pradesh108Chilakapalem Toll PlazaAndhra Pradesh50Chilakapalem Toll PlazaAndhra Pradesh50Kondayapalem Toll PlazaAndhra PradeshNAKrishnavaram toll plazaAndhra Pradesh84Visakhapatnam Port Connectivity Project in Andhra PradeshAndhra Pradesh63Visakhapatnam Port Connectivity Project in Andhra PradeshAndhra Pradesh63TotalAndhra Pradesh6363CotalAndhra Pradesh6362Cahalapara Toll PlazaAssam6263CotalAssam656363CotalAssam656363CotalAssam656363CotalAssam626363CotalAssam626363CotalAssam626563CotalAssam656363CotalAssam656363CotalAssam656363CotalAssam656363CotalAssam656363CotalAssam656363CotalAssam656363CotalAssam696363CotalAssam696463CotalBihar1406464
Champavati/Kopperla-Visakhapatnam Section of NH-5 Nathavalasa Toll Plaza)Andhra Pradesh44Nathavalasa Toll Plaza)Andhra Pradesh50Chilakapalem Toll PlazaAndhra PradeshNAKondayapalem Toll PlazaAndhra PradeshNAKrishnavaram toll plazaAndhra Pradesh84Visakhapatnam Port Connectivity Project in Andhra PradeshAndhra Pradesh10Nandigam-Srikakulam (Madapam Toll Plaza)Andhra Pradesh63FotalAndhra Pradesh445Dahalapara Toll PlazaAssam62Catal Di PlazaAssam62Salgudar Toll PlazaBihar69Khagaria-Purnia section Maranga Toll PlazaBihar70Kharik Toll Plaza of Khagaria-Purnea sectionBihar70Parsoni Khem Toll PlazaBihar80Rum Toll PlazaBihar80
Andria Pradesh44Chilakapalem Toll PlazaAndhra Pradesh50Kondayapalem Toll PlazaAndhra Pradesh50Kondayapalem Toll PlazaAndhra PradeshNAKrishnavaram toll plazaAndhra Pradesh84Visakhapatnam Port Connectivity Project in Andhra PradeshAndhra Pradesh10Nandigam-Srikakulam (Madapam Toll Plaza)Andhra Pradesh63CotalAndhra Pradesh63CotalAndhra Pradesh62Cahalapara Toll PlazaAssam62Cahalapara Toll PlazaAssam65Balgudar Toll PlazaBihar69Khagaria-Purnia section Maranga Toll PlazaBihar70Vairti Toll PlazaBihar70Vairti Toll PlazaBihar70Parsoni Khem Toll PlazaBihar80Runni Toll PlazaBihar86
Kondayapalem Toll PlazaAndhra PradeshNAKrishnavaram toll plazaAndhra Pradesh84Visakhapatnam Port Connectivity Project in Andhra PradeshAndhra Pradesh10Nandigam-Srikakulam (Madapam Toll Plaza)Andhra Pradesh63TotalAndhra Pradesh445Dahalapara Toll PlazaAssam62Caliabhomora Bridge No.10/1 Over Brahmaputra RiverAssam65Balgudar Toll PlazaBihar69Khagaria-Purnia section Maranga Toll PlazaBihar70Kharik Toll Plaza of Khagaria-Purnea sectionBihar70Vaithi Toll PlazaBihar70Parsoni Khem Toll PlazaBihar80Runni Toll PlazaBihar80
Krishnavaram toll plazaAndhra Pradesh84Visakhapatnam Port Connectivity Project in Andhra PradeshAndhra Pradesh10Nandigam-Srikakulam (Madapam Toll Plaza)Andhra Pradesh63FotalAndhra Pradesh445Dahalapara Toll PlazaAssam62Caliabhomora Bridge No.10/1 Over Brahmaputra RiverAssam63FotalAssam65Balgudar Toll PlazaBihar69Khagaria-Purnia section Maranga Toll PlazaBihar70Kharik Toll Plaza of Khagaria-Purnea sectionBihar70Parsoni Khem Toll PlazaBihar70Parsoni Khem Toll PlazaBihar80Runni Toll PlazaBihar86
Visakhapatnam Port Connectivity Project in Andhra PradeshAndhra Pradesh10Nandigam-Srikakulam (Madapam Toll Plaza)Andhra Pradesh63FotalAndhra Pradesh64Dahalapara Toll PlazaAssam62Caliabhomora Bridge No.10/1 Over Brahmaputra RiverAssam3FotalAssam65Balgudar Toll PlazaBihar69Chagaria-Purnia section Maranga Toll PlazaBihar70Kharik Toll Plaza of Khagaria-Purnea sectionBihar140Parsoni Khem Toll PlazaBihar80Runni Toll PlazaBihar80Runni Toll PlazaBihar86
Nandigam-Srikakulam (Madapam Toll Plaza)Andhra Pradesh63TotalAndhra Pradesh445Dahalapara Toll PlazaAssam62Kaliabhomora Bridge No.10/1 Over Brahmaputra RiverAssam3TotalAssam65Balgudar Toll PlazaBihar69Khagaria-Purnia section Maranga Toll PlazaBihar70Kharik Toll Plaza of Khagaria-Purnea sectionBihar140Vaithi Toll PlazaBihar70Parsoni Khem Toll PlazaBihar80Runni Toll PlazaBihar86
TotalAndhra Pradesh445Dahalapara Toll PlazaAssam62Kaliabhomora Bridge No.10/1 Over Brahmaputra RiverAssam3TotalAssam65Balgudar Toll PlazaBihar69Khagaria-Purnia section Maranga Toll PlazaBihar70Kharik Toll Plaza of Khagaria-Purnea sectionBihar140Maithi Toll PlazaBihar70Parsoni Khem Toll PlazaBihar80Runni Toll PlazaBihar86
Dahalapara Toll PlazaAssam62Kaliabhomora Bridge No.10/1 Over Brahmaputra RiverAssam3FotalAssam65Balgudar Toll PlazaBihar69Khagaria-Purnia section Maranga Toll PlazaBihar70Kharik Toll Plaza of Khagaria-Purnea sectionBihar140Vaithi Toll PlazaBihar70Parsoni Khem Toll PlazaBihar80Runni Toll PlazaBihar86
Kaliabhomora Bridge No.10/1 Over Brahmaputra RiverAssam3TotalAssam65Balgudar Toll PlazaBihar69Khagaria-Purnia section Maranga Toll PlazaBihar70Kharik Toll Plaza of Khagaria-Purnea sectionBihar140Waithi Toll PlazaBihar70Parsoni Khem Toll PlazaBihar80Runni Toll PlazaBihar86
TotalAssam65Balgudar Toll PlazaBihar69Khagaria-Purnia section Maranga Toll PlazaBihar70Kharik Toll Plaza of Khagaria-Purnea sectionBihar140Waithi Toll PlazaBihar70Parsoni Khem Toll PlazaBihar80Runni Toll PlazaBihar86
Balgudar Toll PlazaBihar69Khagaria-Purnia section Maranga Toll PlazaBihar70Kharik Toll Plaza of Khagaria-Purnea sectionBihar140Maithi Toll PlazaBihar70Parsoni Khem Toll PlazaBihar80Runni Toll PlazaBihar86
Khagaria-Purnia section Maranga Toll PlazaBihar70Kharik Toll Plaza of Khagaria-Purnea sectionBihar140Vaithi Toll PlazaBihar70Parsoni Khem Toll PlazaBihar80Runni Toll PlazaBihar86
Kharik Toll Plaza of Khagaria-Purnea sectionBihar140Maithi Toll PlazaBihar70Parsoni Khem Toll PlazaBihar80Runni Toll PlazaBihar86
Maithi Toll PlazaBihar70Parsoni Khem Toll PlazaBihar80Runni Toll PlazaBihar86
Parsoni Khem Toll Plaza Bihar 80 Runni Toll Plaza Bihar 86
Runni Toll Plaza Bihar 86
Bihar 37
Fotal Bihar 552
Shivnath Bridge (Nandghat) Chhattisgarh NA
Fotal Chhattisgarh NA
Bhiladi - Jetpur(Dhumiyani Toll Plaza)Gujarat65
-limatnagar - Chiloda(Kathpur Toll Plaza) Gujarat 52
Palanpur/ Khemana - Aburoad(Khemana Toll Plaza) Gujarat 45
Porbandar-Bhiladi Section (Vanana Toll Plaza) Gujarat 51
Rajkot-Bamanbore Section (Veti Toll Plaza)Gujarat31
Garamore - Bamanbore(Vagashia Toll Plaza) Gujarat 72
Fotal Gujarat 316
Delhi / Haryana (Kundli) Border to Panipat Section (Murthal Toll Plaza) 70
Fotal Delhi & Haryana 70
Jammu - Udhampur (Bann Toll Plaza) Jammu & Kashmir 65
Fotal Jammu & Kashmir 65
Aurangabad-Barachatti Jharkhand 60
Barachatti-Gorhar Section (Rasoiyadhamna Toll Plaza)     Jharkhand     80

Gorhar to Barw a Adda (Ghangari Toll Plaza)	Jharkhand	79
Hazaribagh-Ranchi section (Pundag Toll Plaza)	Jharkhand	74
Total	Jharkhand	292
AP/ Karnataka Border - Devanhalli (Bagepalli Toll Plaza)	Karnataka	71
B.C.Road - Padil (Brahmarkotlu Toll Plaza)	Karnataka	17
Gabbur-Devgiri Section (Bankapur Toll Plaza)	Karnataka	64
Hadadi-Devgiri Section (Chalageri Toll Plaza)	Karnataka	80
Hattargi - Hirebagew adi(Hattargi Toll Plaza)	Karnataka	22
Doddasiddanahally- Hadadi (Hebbalu toll plaza)	Karnataka	71
Maharashtra Border -Belgaum (Kognoli Toll Plaza)	Karnataka	55
Rajapur village and near Susheel Nagar on Sandur-Hospet Road	Karnataka	NA
Surathkal NITK	Karnataka	NA
Total	Karnataka	381
Edapally-Vytilla-Aroor Section (Kumbalam Toll Plaza)	Kerala	17
ROB Padannakkad Toll Plaza	Kerala	1
Total	Kerala	18
Agra-Dholpur Section (Baretha Toll Plaza)	Madhya Pradesh	43
Lakhnadon - Mahagaon (Allonia Toll Plaza)	Madhya Pradesh	57
Morana - Gw alior(Choundha Toll Plaza)	Madhya Pradesh	42
Gw alior Bypass (Mehra) Toll Plaza	Madhya Pradesh	NA
Kelw ad Toll Plaza	Madhya Pradesh	75
Chikhalikala, Fulara, Jungaw ani toll plazas	Madhya Pradesh	213
Total	Madhya Pradesh	430
JNPT (Toll Plaza Near Chirle village & Toll Plaza near Karanjade village)	Maharashtra	29
Borkhedi - Wadner (Daroda Toll Plaza)	Maharashtra	58
Kini & Tasa Wada (Satara - Kagal)	Maharashtra	60
Deodhari - Kelapur (Kelapur Toll Plaza)	Maharashtra	30
Panvel-Mahad-Panji Road	Maharashtra	NA
Total	Maharashtra	177
Shillong Bypass (Diengpasoh Toll Plaza)	Meghalaya	NA
Total	Meghalaya	NA
Nagpur-Saoner-Betul (Milanpur Toll Plaza)	Maharashtra & Madhya Pradesh	59
Nagpur-Saoner-Betul (Patansaw angi toll plaza)	Maharashtra & Madhya Pradesh	59
Nagpur-Saoner-Betul Section (Khambara Toll Plaza)	Maharashtra & Madhya Pradesh	59
Total		177
Sunakhala - Puintola (Gurapalli Toll Plaza)	Odisha	NA
Bhadrak-Chetia (Panikoili Toll Plaza)	Odisha	73



Bhadrak-Balasore(Sergarh Toll Plaza)	Odisha	63
Chandikhol - Paradip (Srirampur Toll Plaza)	Odisha	77
Sunakhala-Bhubaneswar (Gudipada Toll Plaza)	Odisha	65
Total	Odisha	277
Amritsar-Wagah Border Section (Chiddan Toll Plaza)	Punjab	36
Jalandhar- Pathankot Section (Chollang Toll Plaza)	Punjab	66
Jalandhar-Pathankot & Pathankot-Lakhanpur (Harsa Mansar Toll Plaza)	Punjab	40
Total	Punjab	142
Jhalaw ar-Rajasthan/MP Border section (Methoon Toll Plaza)	Rajasthan	NA
Bhilw ara-Chittorgarh(Jojro-Ka-Kheda Toll Paza)	Rajasthan	83
Nasirabad - Chittorgarh(Kanw aliyas Toll Plaza)	Rajasthan	101
Kherw ara-Ratanpur(Khandi Obari Toll Plaza)	Rajasthan	40
Rithola- Udaipur (Narayanpura toll plaza)	Rajasthan	100
Udaipur - Kherw ara (Paduna Toll Plaza)	Rajasthan	70
Abu Road - Palanpur/Khemana (Undavariya Toll Plaza)	Rajasthan	NA
Total	Rajasthan	394
Tambaram-Tindivanam(Athur Toll Plaza)	Tamil Nadu	47
Karur-Kangeyam Section (Thennilai Toll Plaza)	Tamil Nadu	NA
Trichy - Karaikudi (Lechchumanapatti Toll Plaza)	Tamil Nadu	NA
Trichy - Karaikudi (Lembalakudi Toll Plaza)	Tamil Nadu	NA
Pongalur Toll Plaza	Tamil Nadu	NA
Tambaram to Tindivanam Section (Paranur Toll Plaza)	Tamil Nadu	47
Vagaikulam Toll Plaza	Tamil Nadu	NA
Total	Tamil Nadu	93
Kadhal - Armur (Gamjal Toll Plaza)	Telangana	NA
Adloor Yellareddy – Gundla Pochampally, Annuity (Manoharabad toll plaza)	Telangana	103
Pedda-Amberpet-Shamirpet Stretch	Telangana	NA
Islam Nagar - Katdal (Pippalw ada Toll Plaza)	Telangana	NA
Kothakota bypass–Kurnool (Pullur Toll Plaza)	Telangana	76
Islam Nagar - Katdal (Rolmamda Toll Plaza)	Telangana	NA
Total	Telangana	179
Babina Toll Plaza	Uttar Pradesh	50
Chakeri - Usrania (Badauri Toll Plaza)	Uttar Pradesh	NA
Hapur - Garhmuketeshw ar (Brijghat Toll Plaza)	Uttar Pradesh	35
Dasna Toll Plaza & Hapur Bypass	Uttar Pradesh	11
Shikohabad - Etaw ah & Etaw ah Bypass (Gurau Toll Plaza)	Uttar Pradesh	71
Gorakhpur Bypass section(Tendua Toll Plaza)	Uttar Pradesh	NA



Source: NHAI, CRISIL Research

# State highways/ Road development corporation projects

#### Maharashtra State Road Development Corporation (2011-12)

Project	Concession Period (months)	Potential Collection (in Rs. Million)
Melagaon-Nandgaon SH 16	24	22
IRDP Nandurbar (8 toll stations)	12	37
Melagaon- Mehekar	36	178
Deole on Sinner - Ghoti Road, Nashik	36	95
Murtizapur on Daryapur road	36	29
Source: State Authority CBISIL Becoards		



#### Maharashtra State Road Development Corporation (2012-13)

Project	Concession Period (months)	Potential Collection (in Rs. Million)
4 toll stations for Solapur IRDP.	36	226
8 toll stations for Nandurbar IRDP	36	92
Toll at three toll : Daund, Jejuri ROB, Kedgaon ROB	36	284
Jam – Warora – Chandrapur Road	36	253
Wagholi-Sopara-Tulinj-Pelhar Road	36	35
Wardha-Pulgoan Road	36	122
Nagzari – Kherda – Karanja Road, Amravati District	36	106
Aurangabad – Paithan Road	36	103
Aurangabad – Lasur Road	36	31
Railw ay Over Bridge at Parbhani	36	36
Karanja – Malegaon Road in Washim District	36	122
Sindhakhed – Jalna Road near Nandapur Pir Kalyan Chow k	36	107
Nagpur–Bori–Tuljapur Road	36	317
Source: State Authority, CRISIL Research		

#### Maharashtra State Road Development Corporation (2013-14)

Project	Concession Period (months)	Potential Collection (in Rs. Million)
Five toll stations for Nagpur IRDP	156	392
Murtizapur on Daryapur road	36	33
Melagaon-Nandgaon SH 16	36	39
Aurangabad- Jalgaon Road	36	256
Kini & Tasa Wada	104	2480
Courses State Authority, CDICII Dessarah		

#### Source: State Authority, CRISIL Research

#### Maharashtra State Road Development Corporation (2014-15)\*

Project	Concession Period (months)	Potential Collection (in Rs. Million)
Murtizapur on Daryapur road	36	48
Aurangabad- Jalgaon Road	36	87

Source: State Authority, CRISIL Research

\*Net Estimated realisation is considered wherever applicable

## Maharashtra State Road Development Corporation (2015-16 till December 15, 2015)\*

Project	Concession Period (months)	Potential Collection (in Rs. Million)
Four toll stations for Solapur IRDP	36	170
Three toll stations for Aurangabad IRDP	36	178
Five toll stations for Nagpur IRDP	4	70

#### Source: State Authority, CRISIL Research

\*Net Estimated realisation is considered wherever applicable

# Rajasthan State Road Development and Construction Corporation (2011-12)

Project	Concession Period (months)	Potential Collection (in Rs. Million)
Toll tax collection on Chala-Neem Ka Thana-Kotputli Road	12	55
Bikaner bypass	12	60
Hanumangarh- sriganganagar	12	34
Toll collection on Dabok-Mavli-Kapasan-Chittorgarh Road SH-9 Km	12	280
Toll Tax collection on Hanumangarh-Pilibanga-Suratgarh Road	24	235

Source: State Authority, CRISIL Research

# Rajasthan State Road Development and Construction Corporation (2012-13)

Project	Concession Period (months)	Potential Collection (in Rs. Million)
Gotan to Sojat	24	240
Mangalwar-Nimbahera Road	21	72
Fatehnagar-Dariba Road	21	36
Mahw a-Hindaun-Karauli Road	21	147
Chomu-Ajitgarh-Shahpura Road	12	31
Salumber-Keer ki Chow ki Road	12	39
Pali-Nadol Road	12	20
Sri Ganganagar-Hanumangarh	529 days	53
Bikaner Byepass	12	62
Source: State Authority, CRISIL Research		

# Rajasthan State Road Development and Construction Corporation (2013-14)

Concession Period (months)	Potential Collection (in Rs. Million)
12	39
12	91
12	67
12	138
12	178
12	69
12	39
12	45
12	23
12	232
12	169
	Period (months) 12 12 12 12 12 12 12 12 12 12 12 12 12



#### Rajasthan State Road Development and Construction Corporation (2014-15)

Project	Concession Period (Months)
Lalsot - Kota	
	12
Jhalwar-Jhalawar Road	12
Jhalaw ar-Ujjain	12
Three toll points on Kota-Dharnaw ada Road (SH-51)	12
Debari-Kuraw ar-Bambora road	12
Salumber-Keer Ki Chow ki road	12
Pali-Nodal-Gomati ka Chauraha road	12
Mahuw a-Hindaun-Karauli Road	12
Bharatpur-Deeg-Alw ar Road SH-14	12
Kishangah Bass-Khairthal-Bansur-Kotputali Road	24
Chechat to Undw a Road upto MP Border (SH-9A)	24
Mahuw a-Hindaun-Karauli Road (SH-22)	12
Alw ar-Behror-Namaul road	24
Merta-Lambia-Ras Road	24
Nasirabad-Kekri-Deoli	24
Bari-Baseri-Bayana-Weir-Bhusaw ar-Chhonkarw ara-Kherli road	24
Triveni-Jahajpur-Deoli road (MDR-07)	12
Jaipur-Jobner-Kuchaman-Nagaur road	12
Hanumangarh-Suratgarh road	24
Chomu-Ajeetgarh-Shahpura road	12
Bansw ara-Ratlam Road	12
Source: State Authority, CRISIL Research	

# Road Infrastructure Development Company of Rajasthan (2012-13)

Project	Concession Period	Potential Collection (in Rs. Million)
Lalsot - Kota	12	238
Alw ar - Sikandra	12	153
Alw ar - Bhiw adi	12	310
Hanumangarh-Ratangarh-Kishangarh Road under Mega Highw ays Project (407km)	12	1022
Hanumangarh- Sangaria (22 km)	12	84
Jhalw ar- Jhalaw ar Road	9 months, extendable to 12 months	43
Arjunsar - Pallu (38 km)	12	40
Baran to Jhalaw ar	12	19

# Road Infrastructure Development Company of Rajasthan (2014-15)

Project	Concession Period
Alwar - Sikandra	12
Alw ar - Bhiw adi	12
Hanumangarh-Ratangarh-Kishangarh Road under Mega Highw ays Project (407km)	12
Hanumangarh- Sangaria (22 km)	8
Arjunsar - Pallu (38 km)	8
Khushkhera-Kasola Chow k (8.5 Km)	12
Source: State Authority, CRISIL Research	

# Road Infrastructure Development Company of Rajasthan (2015-16) (Till 31<sup>st</sup> October 2015)

Project	Concession Period
Hanumangarh-Ratangarh-Kishangarh Road under Mega Highw ays Project (407km)	16
Source: State Authority, CRISIL Research	

# Haryana State Road & Bridges Development Corporation (2011-12)

Project	Concession Period (months)
Gurgaon -Sohna Road	12
Gurgaon Pataudi Rew ari	12
Sardurgarh Sirsa Road	12
Y Nagar Radaur- Ladw a-Thaneshw ar	4
UP Border-Sonepat-Gohana road	12
Kaithal- Khanauri road	12
Kaithal Patiala	12
Neval Gheer Garhi Birbal Road	12
Pehow a- Ladw a- Saharanpur-Haridw ar Road	12
Punhana- Jurhera road	12
Source: State Authority CRISIL Research	



## Haryana State Road & Bridges Development Corporation (2012-13)

Project	Concession Period (months)
Kaithal- Patiala	12
Y Nagar Radaur- Ladw a-Thaneshw ar	12
Budhlada- Ratia- Fatehabad	12
Bhattu Ludesar Jamal road	12
Deodhar- Nainaw ali Road	12
Rai Nahra Bahadurgarh Road	12
Chandimandir- Jallah Road	12
Bahadurgarh Jhajjar Dadri Loharu Pilani	12
Saha Shahbad Road	12
Narnaul- Singhana road & Kotputli -Budhw al- Nangal Chuadhary Road	12
Pehow a - Patiala Road	12
Kala Amb-Sadhaura- Shahbad Road near HP	12
Pehow a Ladw a Saharanpur Haridw ar Road	12
Neval Gheer Garhi Birbal	12
Rohtak-Kharkhauda Delhi road	12
Source: State Authority, CRISIL Research	

# Haryana State Road & Bridges Development Corporation (2014-15)

Project	Concession Period (months)
Rohtak-Kharkhauda-Delhi Border Road	18
Khaithal-Khanauri Road	18
Gurgaon-Pataudi Road	18
Neval Gheer Garhi Birbal	18
Uklana-Tohana-Munak Road	18
Sohana-Nuh-Ferozpur-Zhirkha-Alw ar road	12
Narnaul-Nizampur Road	18
Gurgaon-Sohna road	18
Gurgaon-Sohna road	18

#### Source: State Authority, CRISIL Research

# Haryana State Road & Bridges Development Corporation (2015-16) (Till 30<sup>th</sup> September 2015)

Project	Concession Period (months)
Rohtak-Kharkhauda-Delhi Border Road	18
Narnaul-Nizampur Road	18

# Odisha Bridge & Construction Corporation Limited (2011-12)

Project	Concession Period (months)	Potential Collection (in Rs. Million)
Rampella on Sambalpur - Rourkela Road	12	69
Sambalpur- Rourkella ADB Road	12	74
Daitari- Duburi Express Highw ay road	12	12
Sambalpur-Rourkela Road	12	106
Berhampur-Govindapur Road	12	3
Sambalpur-SonepurRoad	12	3
Gunupur-Bisamkatak Road	12	3
Bangamunda-Chandatora Road	12	2
Binika-Rampur Road, Bolangir	12	2
Dhenkanal-Kamakhyanagar Road	12	4
Boudh-Kiakata Road	12	4
Source: State Authority, CRISIL Research		

## Odisha Bridge & Construction Corporation Limited (2012-13)

Project	Concession Period	Potential Collection (in Rs. Million)
Rampella on Sambalpur - Rourkela Road	12	89
Sambalpur- Rourkella ADB Road	12	75
Krushnadaspur-Udayagiri- Jajpar-ratnagiri Road	12	2
Buddhambo-Buguda Road	12	2
Mahanadi bridge tollgate	12	4
Balaspur- Mitrapur- Baincha Road	12	9
Daitri-Daburi Express Highw ay Road	12	12
Chorda- Daburi Road	12	23
H.L. Bridge over Nandini Nallah Road	12	2
Ratnachira on Jagannath Sadak	12	1

Source: State Authority, CRISIL Research

# Odisha Bridge & Construction Corporation Limited (2014-15)

Project	Concession Period (Months)
Cuttack-Paradeep Road toll gate near Kandarpur	12
High Level Bridge at Mundali on Naraj-Athgarh-Mundali Road	12
Balasore-Mitrapur-Bainchha road	12
Under bridge toll gate on Bangamunda-Chand Tora road	12
Dhauli hill top road at Nakhaura on NH 203	12
Pipili-Nimapada-Gop-Konark-Puri Road	12
Podadhia-Udala-Jaypur-Mantri Road	12
Pipili-Nimapada-Gop-Konark-Puri Road	12



#### Karnataka Road Development Corporation Limited (2013-14)

Project	Concession Period (months)
Rajapur Village & susheel nagar in Bellary district	12
Source: State Authority, CRISIL Research	

# Karnataka Road Development Corporation Limited (2015-16) (Till 30<sup>th</sup> September 2015)

Project	Concession Period (months)
Rajapur Village & susheel nagar in Bellary district	12
Source: State Authority, CRISIL Research	

#### Gujarat Road and Infrastructure Company Limited (2013-14)

Project	Concession Period	Potential Collection (in Rs. Million)
Seven toll plazas on Ahmedabad-Mehsana Road	12	770
Four toll plazas on Vadodara-Halol Road	12	420

Source: State Authority, CRISIL Research

#### Tamil Nadu Road Development Company Limited (2013-14)

Concession Period	Potential Collection (in Rs. Million)
36	6.3
36	17
	Period 36

Source: State Authority, CRISIL Research

# **Municipal projects**

#### Toll collection model is also implemented by a few municipal corporations.

#### **Municipal Corporation projects**

Project	Authority
Toll collection at border points of Delhi	Municipal Corporation of Delhi
Nehru Outer ring road, Heyderabad	Hyderabad grow th Corridor*
Kalyani Dum Dum Expressw ay	Kolkata Metropolitin Development Authority
Entry Fee At Aarey, Marol And Pow ai Toll Naka	Dairy Development Department
Hooghly Bridge	Hooghly River Bridge Commissioners
Occurrent Deservative Artheority ODIOIL Deservative	

Source: Respective Authority, CRISIL Research



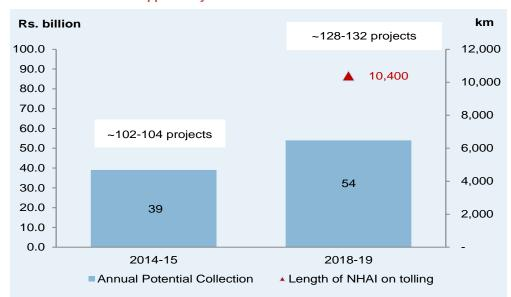
# D) Outlook for toll collection model for NHAI and key states

# Outlook on NHAI projects: NHAI toll collection stretch to increase 1.4 times over next four years

NHAI initiated the process of awarding projects on tolling towards the end of 2009-10 and as of 2014-15 around 6,990 km of National Highways constructed under EPC and BOT Annuity are under tolling. We expect it to increase 1.4 times over the next four years and touch 10,300-10,500 km by 2018-19, primarily driven by a number of to be awarded projects to be implemented on EPC/Cash contract basis. The total number of toll collection projects are expected to increase from around 102-104 projects currently to 128-132 by 2018-19 (assuming an average length of 80 km for NHAI toll collection project).

In value terms, the Annual Potential Collection covered by the NHAI tolling market is expected to increase by 1.4 times from Rs 39 billion in 2014-15 to Rs 54 billion by 2018-19.

\*For detailed outlook on Toll Collection market from NHAI please refer Chapter 8.



#### **Toll Collection Market Opportunity from NHAI**

Note: Market in value terms has been presented in terms of project cost paid by the contractor to NHAI. We have assumed a 5% increase in project cost per year

#### Source: CRISIL Research Estimates

# Outlook on state highway projects: State highway toll collection stretch to increase 1.5 times over next four years

As of March 2013, states of Maharashtra, Haryana, Rajasthan and Odisha had around 4500 km (84-86 projects) of state highway stretches for which bids have been invited for tolling. The estimated annual potential collection for these tolling projects was Rs 5.4 billion. More projects were invited for bidding in 2013-14. The total number of projects increased from around 85 to 102 by end of 2013-14, while the total length invited for bidding till March 2014 increased to 5,350 km. The total estimated annual potential collection from all projects invited till March 2014



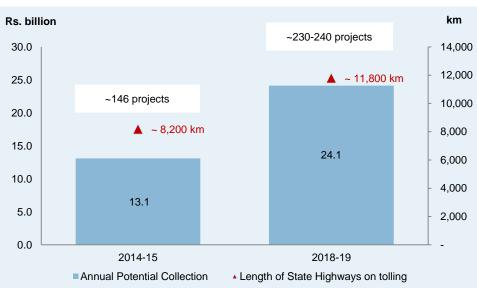
was around Rs 9.4 billion. In 2014-15, these states invited a total of 44 projects for bidding with a total estimated annual potential collection of around Rs 13.1 billion.

CRISIL Research expects the total stretch under toll collection model (for which bids will be invited) to increase 1.4 times from around 8,200 km in 2014-15 to around 11,800 km by 2018-19. The total number of toll collection projects (on bids invited basis) are expected to increase from around 146 in 2014-15 to 230-240 projects in 2018-19 (assuming an average length of 50 km for state authority toll collection project for which project length is not available in the public domain).

In value terms, the Annual Potential Collection covered by the tolling market is expected to grow from Rs 13.1 billion in 2014-15 to Rs 24.1 billion by 2018-19.

#### For detailed outlook on Toll Collection market from state authorities please refer Chapter 9.





1. Length & market potential of toll collection for 2014-15 and 2018-19 is based on the projects for which bids were / are expected to be invited by the key state authorities.

2. We have assumed a 5% increase in estimated project cost per year.

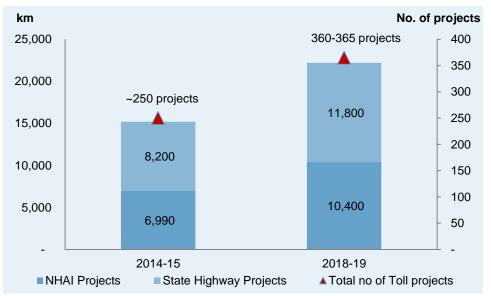
3. Toll collection opportunity for 2018-19 includes opportunity from states of Maharashtra, Haryana, Rajasthan, Karnataka, Gujarat, Tamil nadu and Odisha

#### Source: CRISIL Research Estimates

# Overall outlook: Overall toll collection stretch to increase 1.5 times over next four years

We expect the total stretch of highways under toll collection model for NHAI and key states to increase 1.5 times from around 15,190 km in 2014-15 to around 22,200 km by 2018-19. CRISIL Research expects the total number of toll collection projects to increase from around 250 (in 2014-15) to 360-365 in 2018-19.

# ×.,



#### Toll collection Market Opportunity from NHAI and key states

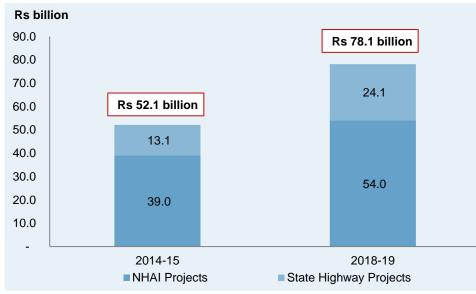
1. Length of toll collection projects for key states for 2014-15 and 2018-19 is based on the projects for which bids were / are expected to be invited by the key state authorities.

2. We have assumed a 5% increase in estimated project cost per year.

#### Source: CRISIL Research Estimates

In terms of the market opportunity in value terms, we expect the Annual Potential Collection covered by the toll collection market from NHAI and state highways (combined) to increase around 1.5 times from Rs 52.1 billion in 2014-15 to Rs 78.1 billion by 2018-19.

#### Toll Collection Market Opportunity from NHAI and key states



1. Length of toll collection projects for key states for 2014-15 and 2018-19 is based on the projects for which bids were / are expected to be invited by the key state authorities.

2. We have assumed a 5% increase in estimated project cost per year.

#### Source: CRISIL Research Estimates



# 6. COMPETITIVE ASSESSMENT

Note: All data/information provided in this section is entirely based on NHAI, company websites, company filings and any other news releases of company / authority as on December 2015.

# A) Key players in the OMT market

**MEP Infrastructure Developers Limited – MEPIDL (OMT and Toll)** 

#### Background

MEP Infrastructure Developers Limited (MEPIDL), incorporated in August 2002, is promoted by Mr D. P. Mhaiskar, Mr. J. D. Mhaiskar and Ideal Toll & Infrastructure Private Limited, who are amongst the original promoters of Ideal Road Builders Private Limited (IRB). MEPIDL solely focuses on undertaking contracts for toll collection and OMT projects.

## **OMT Projects**

NHAI has awarded three OMT projects to MEPIDL amounting to about 527 km of National Highways. The estimated project cost for these projects was around Rs 3,403 million.

#### OMT Projects awarded to MEPIDL by NHAI till December 2015

Name of OMT package	State	Length (Km)	Lane (Km)	Estimated project cost (Rs. Million)	Total concession period (years)
O&M of Madurai-kanyakumari section of NH-7	Tamil Nadu	243	973	1395	9
O&M of Chennai Bypass	Tamil Nadu	33	196	478	9
O&M of Hyderabad-Bangalore section of NH-7	AndhraPradesh	251	1005	1530	9
Total		527	2174	3403	

\* - Lane km refers to the multiplication result of the total main carriage way length (exclusive of service and slip road) with the number of lanes of the highway section

\*\* - Of all the OMT projects awarded by NHAI, Chennai bypass is the only 6 laned stretch. All other NHAI OMT projects are for 4 laned stretches

Source: Company website, Company reports, Industry, CRISIL Research

Apart from NHAI projects, the company is also executing BOT/OMT projects from MSRDC. In 2010, the company was awarded a project entailing securitisation of 5 entry points for Mumbai toll plazas, and operation and maintenance (includes periodic and special maintenance) of 27 major flyovers on OMT basis (around 25.30 km). This is for a concession period of 16 years. For securing the grant for the project, the lump sum upfront payment made by the company to MSRDC was Rs 21 billion. The company collects toll at 5 Mumbai entry points, that is, Vashi, Mulund, Lal Bahadur Shastri Marg, Dahisar and Airoli toll plazas. Before the award of concession in November 2010, the company was the toll collector at the entry points since 2002. Further, in 2010-11, the company started construction of the four lane Sakhali bridge on Karha River in Baramati and Operation, maintenance and collection of toll for the Ring Road and the bridges in Baramati at 5 toll points for a concession period of 19 years.



#### MSRDC's OMT Projects with MEPIDL as on December 31, 2015

Authority Name	Project Name	Project Description
MSRDC	5 Mumbai entry points	- Securitization of 5 entry points for Mumbai toll plazas and maintenance of 27 major flyovers on OMT basis, for a concession period of 16 years
points	- Lumpsum upfront payment to MSRDC for this project was Rs. 21 billion	
MSRDC	Rajiv Gandhi Sealink (RGSL)	<ul> <li>Operation &amp; Maintenance of Rajiv Gandhi Sea Link (~ 5 km) and toll plaza</li> <li>&amp; collection of toll for a contract period of 3 years (156 w eeks)</li> <li>-Estimated project cost of this project w as Rs. 2.65 billion</li> </ul>

Source: Company website, Company reports, Industry, CRISIL Research

#### MSRDC's BOT cum OMT Projects with MEPIDL as on December 31, 2015

Authority Name	Project Name	Project Description
MSRDC	5 toll points at Baramati	- Operation & Maintenance of 5 toll points at Baramati for a concession period of 19 years

Source: Company website, Company reports, Industry, CRISIL Research

# **Toll Projects**

The company has undertaken tolling projects in various parts of the country. It has undertaken / is currently executing the following key projects (long tenure & short to normal tenure projects) in the toll collection space.

#### Long Tenure (concession period > 1 year) toll collection projects of MEPIDL as on December 31, 2015

Authority	Project	State	Concession Period
HRBC	Toll collection at Vidyasagar Setu	West Bengal	5 years
RIDCOR	4 toll plazas in the section Phalodi to Ramji Ki Gol	Rajasthan	5 years
MSRDC	Tadali Toll Plaza	Maharashtra	3 years
MSRDC	Toll collection at Nagzari-Kherda-Karanja Road	Maharashtra	3 years
MSRDC	Collection of Toll at 4 toll stations for Solapur IRDP	Maharashtra	3 years
MSRDC	Katai & Gove Toll Plazas	Maharashtra	2 years
MSRDC	Toll collection at Rajiv Gandhi Sea Link in Mumbai	Maharashtra	3 years
MSRDC	Toll collection at Kini and Tasaw ade on NH-4	Maharashtra	2 years
RSRDC	2 Toll plazas in the Mahw a-Hindaun-Karauli Road	Rajasthan	21 months
TNRDC	Rajiv Gandhi Salai (IT Expressway)	Tamil Nadu	3 years
Delhi SDMC	Toll collection at border points from specified commercial vehicles entering Delhi	Delhi	3 years

RSRDC: Rajasthan State Road Development and Construction Corporation

RIDCOR: Road Infrastructure Development Company of Rajasthan

MSRDC: Maharashtra State Road Development Corporation

HRBC: Hooghly River Bridge Commissioners

SDMC: South Delhi Municipal Corporation

TNRDC: Tamil Nadu Road Development Corporation

Source: Company website, Company reports, Industry, CRISIL Research



#### Short Tenure (concession period <= 1 year) ongoing/completed toll collection projects of MEPIDL as on

#### December 31, 2015

Authority	Project	State	Authority	Project	State
NHAI	Agnampudi Toll Plaza	Andhra Pradesh	NHAI	Chennasamudram Toll Plaza	Tamil Nadu
NHAI	Bollapali Toll Plaza	Andhra Pradesh	NHAI	Chittampati Toll Plaza	Tamil Nadu
NHAI	Chilkapalem Toll Plaza	Andhra Pradesh	NHAI	Paranur Toll Plaza	Tamil Nadu
NHAI	Nathavalsa Toll Plaza	Andhra Pradesh	NHAI	Sriperumbudur Toll Plaza	Tamil Nadu
NHAI	Pippalw ada Toll Plaza	Andhra Pradesh	NHAI	Vanagaram Toll Plaza	Tamil Nadu
NHAI	Sheelanagar & Main Port Rd	Andhra Pradesh	NHAI	Pudukottai Toll Plaza	Tamil Nadu
NHAI	Tangatur Toll Plaza	Andhra Pradesh	NHAI	Dasna Toll Plaza	Uttar Pradesh
NHAI	Marur Toll Plaza	Andhra Pradesh	NHAI	Gaurau Toll Plaza	Uttar Pradesh
NHAI	Amakathadu Toll Plaza	Andhra Pradesh	NHAI	Joya Toll Plaza	Uttar Pradesh
NHAI	Chittampati Toll Plaza	Andhra Pradesh	NHAI	Mahuvan Toll Plaza	Uttar Pradesh
NHAI	Parsoni Toll Plaza	Bihar	NHAI	Purw ameer Toll Plaza	Uttar Pradesh
NHAI	Ahmedabad Toll Plaza	Gujarat	NHAI	Sikandra Toll Plaza	Uttar Pradesh
NHAI	Anand Toll Plaza	Gujarat	NHAI	Brijghat Toll Plaza	Uttar Pradesh
NHAI	Auda Ring Road Toll Plaza	Gujarat	NHAI	Chamari/Usaka Toll Plaza	Uttar Pradesh
NHAI	Chalthan Toll Plaza	Gujarat	NHAI	Tendua Toll Plaza	Uttar Pradesh
NHAI	Khemana Toll Plaza	Gujarat	NHAI	Tundla Toll Plaza	Uttar Pradesh
NHAI	Nadiad Toll Plaza	Gujarat	NHAI	Dankuni Toll Plaza	West Bengal
NHAI	Vadodara Toll Plaza	Gujarat	NHAI	Palsit Toll Plaza	West Bengal
NHAI	Bagepalli Toll Plaza	Karnataka	NHAI	Surjapur Toll Plaza	West Bengal
NHAI	Bankapur Toll Plaza	Karnataka	NHAI	Paduna Toll Plaza	Rajasthan
NHAI	Baretha Toll Plaza	Madhya Pradesh	MSRDC	Kon-Katai Toll Plazas	Maharashtra
NHAI	Choundha Toll Plaza	Madhya Pradesh	MSRDC	Kini Tasaw ade Toll Plazas	Maharashtra
NHAI	Chirle Toll Plaza	Maharashtra	MEDDO	Collection of toll at 5 toll stations	Maharaahtra
NHAI	Dastan Toll Plaza	Maharashtra	MSRDC	Pune Hadapsar Sasw ad Road	Maharashtra
NHAI	Karanjade Toll Plaza	Maharashtra	MSRDC	Dhoregaon Toll Plaza	Maharashtra
NHAI	Kelapur Toll Plaza	Maharashtra	MEDDO	Improvement to Vadgaon Chakan	Maharaahtra
NHAI	Laxmannatha Toll Plaza	Odisha	MSRDC	Shikrapur Road (Under BOT scheme w ith Toll Rights)	Maharashtra
NHAI	Manguli Toll Plaza	Odisha	MSRDC	Waturphata Toll Stations	Maharashtra
NHAI	Panikoili Toll Plaza	Odisha		3 toll plazas in the section Alw ar-	Deieethen
NHAI	Sergarh Toll Plaza	Odisha	RIDCOR	Bhiw adi	Rajasthan
NHAI	Srirampur Toll Plaza	Odisha	RIDCOR	4 toll plazas in the section Lalsot- Kota	Rajasthan
NHAI	Panikoili Toll Plaza	Odisha	RIDCOR	Phalodji - Ramji	Rajasthan
NHAI	Beliyad Toll Plaza	Jharkhand	RSDRC	Mahua - Hindaun – Karauli	Rajasthan
NHAI	Athur Toll Plaza	Tamil Nadu		2 toll plazas in the section Alw ar-	
NHAI	Boothakudi Toll Plaza	Tamil Nadu	RIDCOR	Sikandra	Rajasthan

NHAI :National Highways Authority of India

RSRDC: Rajasthan State Road Development and Construction Corporation

RIDCOR: Road Infrastructure Development Company of Rajasthan

MSRDC: Maharashtra State Road Development Corporation

Source: Company website, Company reports, Industry, CRISIL Research



Based on NHAI website, of about 324 tenders for NHAI toll projects (including renewals), for which financial bid results have been announced, covering 4 financial years from FY12 to FY15, the company has submitted financial bids for 55-60% of the projects. Of the financial bids made by the company, 40-45% are H1 (highest bidder) bids.

# Regional presence for OMT and Toll

While the company is headquartered in Maharashtra, it has presence across various Indian states. The company has bid/ executed/ is executing projects in the states of

- Andhra Pradesh, Telangana, Karnataka, Tamil Nadu (South)
- Gujarat, Maharashtra, Rajasthan (West)
- Madhya Pradesh, Odisha, Bihar (Central)
- West Bengal, Jharkhand (East)
- Uttar Pradesh, Punjab, Haryana, Jammu and Kashmir (North)

# Financial performance

Total income for the company rose to Rs 9,072 million in 2014-15 from Rs 4,867 million in 2013-14, registering a growth of about 87%. Operating margins remained stable at 4.3% in 2014-15. Net margin, however, improved to 1.8% in 2014-15 from 0.5% in 2013-14.

#### Key Financial Indicators: Standalone

Parameter	Unit	2014-15	2013-14	2012-13
Revenues	Rs.Mn	9072	4867	9118
Operating Profit	Rs.Mn	394	209	537
Operating Margin	%	4.3	4.3	5.9
Net profit	Rs.Mn	162	24	41
Net margin	%	1.8	0.5	0.4

Source: Company filings / report, company website / brochure, CRISIL Research

# Prakash Asphalting & Toll Highways (India) Limited

## Background

Prakash Asphaltings & Toll Highways (India) Limited (PATH) was constituted by Indore based Agarwal family in 1996. The company is primarily present in the construction of roads and bridges space. The key services of the company include design, development, construction and OMT of road projects.

# **OMT** Projects

Available information on the company indicates that it operates primarily in the OMT space (within the tolling and OMT domain) and till date has been awarded five OMT projects by NHAI, amounting to about 600 km of National Highway. The estimated project cost for these projects was around Rs 4,150 million.



#### **OMT Projects awarded to PATH till December 2015**

Name of the OMT Package	State	Length (Km)	Lane km*	Estimated Project Cost (Rs Million)	Total Concession Period	Balance Concession Period
O&M of Sw aroop-Pindw ada Section of NH-14 and Pindw ada-Udaipur Section of NH-76 under OMT basis	Rajasthan	120	480	160	6 years	~3 years
O&M of Allahabad Bypass of NH-2 on OMT basis	Uttar Pradesh	85	339	580	9 years	~8 years
O&M of Baran-Shivpuri section of NH-76 and Shivpuri- Jhansi section of NH-25 under OMT basis	Rajasthan, Madhya Pradesh and Uttar Pradesh	196	784	190	6 years	~3 years
O&M of Borkhedi-Jam-Wadenar of NH7 on OMT basis	Maharashtra	57	228	216	9 years	~9 years
O&M of Agra-Gw alior section on OMT basis	UP, Rajasthan and Madhya Pradesh	137	548	3,000	9 years	~9 years
Total		595	2.379	4.146		

\* - Lane km refers to the multiplication result of the total main carriage way length (exclusive of service and slip road) with the number of lanes of the highway section

Source: Company filings / report on the company, company website / brochure, Industry, CRISIL Research

# Regional presence for OMT

The company is headquartered in Madhya Pradesh and its OMT operations are primarily in the states of Rajasthan, Uttar Pradesh (North) and Madhya Pradesh (Central).

# Financial performance (covering all business segments of the company, not limited to Toll and OMT)

Total income for the company increased to Rs 2,228 million in 2013-14 from Rs 1,946 million in 2012-13. However, Operating margins declined to 15.2% in 2013-14 from 17.5% in 2012-13. But, net profits for the company increased from Rs 126 million in 2012-13 to Rs 134 million in 2013-14.

Key Financial Indicators: Consolidated	(covering all business segments of the company,	not limited to Toll and OMT)
They i maneral maleaters. Semeenaatea	(covering an suchices segments of the company,	not milliou to ron and omry

Parameter	Unit	2013-14	2012-13	2011-12
Revenues	Rs.Mn	2228	1946	2101
Operating Profit	Rs.Mn	338	340	261
Operating Margin	%	15.2	17.5	12.4
Net profit	Rs.Mn	134	126	87
Net margin	%	6.0	6.5	4.2

Source: Company filings / report, company website / brochure, CRISIL Research

# ÷.,

# Dinesh Chandra Agarwal Infracon Pvt Ltd (DRAIPL)

# Background of DRAIPL

Dineshchandra R Agarwal was incorporated as a private limited company under the title Dinesh Chandra R. Agrawal Infracon Pvt. Ltd. (DRAIPL) in 2003. The company's primary focus is on infrastructure construction segments including roads, water supply, buildings, railways, dams, canals, bridges and flyovers.

# **OMT Projects**

Available information on the company indicates that the company operates primarily in the OMT space (within the tolling and OMT domain) and has been awarded 2 OMT projects by NHAI of around 550 km of National Highways. The estimated project cost for these projects was around Rs 2,590 million.

#### **OMT Projects awarded to DRAIPL till December 2015**

Name of the OMT Package	State	Length (Km)	I	Lane km*	Estimated Project Cost (Rs Million)	Total Concession Period	Balance Concession Period
O&M of Lalitpur-Sagar-Lakhnadone section of NH-26 on OMT basis	Uttar Pradesh and Madhya Pradesh	32	25	1,300	1390	9 years	~8 years
O&M of Four Lane of Section of NH-1A starting from km 4.230 (Jalandhar) to km 117.750/ 4.000, km 4.000 to km 97.200/ 0.000 and km 0.000 to km 15.000 i.e. end of Jammu Bypass on OMT Basis	Punjab, Himachal Pradesh and Jammu & Kashmir	22	22	887	1200	9years	~8 years

\* -Lane km refers to the multiplication result of the total main carriage way length (exclusive of service and slip road) with the number of lanes of the highway section

Source: Company website, Company reports, Industry, CRISIL Research

# Regional presence for OMT

DRAIPL is headquartered in the state of Gujarat. The company is currently undertaking O&M of National Highways (under two OMT projects) in the states of Uttar Pradesh, Punjab, Himachal Pradesh, Jammu and Kashmir and Madhya Pradesh.

# Financial performance (covering all business segments of the company, not limited to Toll and OMT)

The total income for the company rose from Rs 3,663 million in 2011-12 from Rs 5,705 million in 2012-13. Also, net profits for the company increased from Rs 77 million in 2011-12 to Rs 158 million in 2012-13.



#### Key Financial Indicators: Consolidated (covering all business segments of the company, not limited to Toll and OMT)

Parameter	Unit	2012-13	2011-12
Revenues	Rs.Mn	5705	3663
Operating Profit	Rs.Mn	230	148
Operating Margin	%	4.0	4.0
Net profit	Rs.Mn	158	77
Net margin	%	2.8	2.1

Source: Company filings / report, company website / brochure, CRISIL Research

# **BVSR Constructions (OMT & Toll)**

#### Background

B.V. Subba Reddy Constructions was formed as a partnership firm in the year 2001, primarily for undertaking road construction projects. Later it was converted to BVSR Constructions Private Limited. The company has completed construction work for a few BOT-Annuity projects. Other than BOT projects, BVSR Constructions also undertakes tolling and OMT projects.

# **OMT Projects**

BVSR Constructions has been awarded two OMT projects by NHAI of around 55 km of National. The estimated project cost for these projects was around Rs 430 million.

#### **OMT Projects awarded to BVSR Construction till December 2015**

Name of the OMT Package	State	Length (Km)	Lane km*	Estimated Project Cost (Rs Million)	Total Concession Period	Balance Concession Period
O&M of Edapally – Vytilla - Aroor section of NH- 66 (formerly NH-47) on OMT basis	Kerela	17	67	180	9 years	~8 years
Operation and maintenance of Surathkal to Nantoor section of NH-17 (new NH-66), B C Road to Padil section of NH-48 and Nantoor to Padil Bypass of NH- 13 ( new NH-169) on OMT Basis	Karnataka	37	150	250	9years	~8 years
Total		54	217	430		

#### Source: Company website, Company reports, Industry, CRISIL Research

\* - Lane km refers to the multiplication result of the total main carriage way length (exclusive of service and slip road) with the number of lanes of the highway section

# Regional presence for OMT

BVSR Constructions is headquartered in Hyderabad, Andhra Pradesh and has its OMT operations primarily in the southern part of the country; both OMT projects that the company has been awarded are in the southern states of Karnataka and Kerala.

# **Tolling Projects**

\* Note: BVSR has executed a few toll collection projects for NHAI in the past; however, information for the same is not available in the public domain.

# Financial performance (covering all business segments of the company, not limited to Toll and OMT)

The total income for the company declined to Rs 4,137 million in 2013-14 from Rs 4,520 million in 2012-13. Operating margins dropped to 4.0% in 2013-14 from 5.6% in 2012-13. Also, net profits for the company declined from Rs 172 million in 2012-13 to Rs 110 million in 2013-14.

Key Financial Indicators: Consolidated (covering all business segments of the company, not limited to Toll and OMT)

Parameter	Unit	2013-14	2012-13	2011-12
Revenues	Rs.Mn	4137	4520	3139
Operating Profit	Rs.Mn	167	254	248
Operating Margin	%	4.0	5.6	7.9
Net profit	Rs.Mn	110	172	141
Net margin	%	2.7	3.8	4.5

Source: Company filings / report, company website / brochure, CRISIL Research

# **Patel Infrastructure Private Limited**

# Background

Patel Infrastructure Private Limited (PIPL) was founded in 1972 by Mr. Vitthalbhai Patel. PIPL is involved in the construction of roads, dams, bridges, pipelines, public utility buildings and also offers services on OMT of highways.

# **OMT Projects**

Available information on the company indicates that it operates primarily in the OMT space (within the OMT and tolling domain). PIPL has been awarded one OMT project by NHAI of around 260 km of National Highways. The estimated cost for this project was around Rs 1,840 million.

#### OMT Projects awarded to PIPL till April 2015

Name of the OMT Package	State	Length (Km)	Lane km*	Estimated Project Cost (Rs Million)	Total Concession Period	Balance Concession Period
O&M of Palanpur-Radhanpur Section of NH- 14 and Radhanpur-Samakhiyali Section of NH-15 under OMT basis under OMT basis	Gujarat	260	1,040	1,840	9 years	~5 years

#### Source: Company website, Company reports, Industry, CRISIL Research

\* - Lane km refers to the multiplication result of the total main carriage way length (exclusive of service and slip road) with the number of lanes of the highway section



#### Regional presence for OMT

The company, headquartered in Rajkot, Gujarat, has its OMT operations primarily in the same state (Gujarat).

#### Financial performance (covering all business segments of the company, not limited to Toll and OMT)

The total income increased to Rs 6,750 million in 2013-14 from Rs 4,680 million in 2012-13, registering a growth of about 44.2%. However, operating margins for the company declined marginally to 7.3% in 2013-14 from 7.6% in 2012-13. Net profits for the company increased from Rs 235 million in 2012-13 to Rs 321 million in 2013-14 registering a growth of 36.8%.

Key Financial Indicators: Consolidated (covering all business segments of the company, not limited to Toll and OMT)

Parameter	Unit	2013-14	2012-13	2011-12
Revenues	Rs.Mn	6751	4680	2530
Operating Profit	Rs.Mn	491	357	181
Operating Margin	%	7.3	7.6	7.9
Net profit	Rs.Mn	321	235	118
Net margin	%	4.8	5.0	4.7

Source: Company filings / report, company website / brochure, CRISIL Research

#### **PNC Infratech Limited**

PNC Infratech Limited (PIL) was incorporated in 1999 and is engaged in the construction of roads, airport runways and power projects. The company is promoted by Mr Pradeep Kumar Jain, Mr Naveen Kumar Jain, Mr Chakresh Kumar Jain and Mr Yogesh Kumar Jain.

PIL is engaged in diversified construction activities such as construction of highways, bridges, flyovers, airport runways and allied activities. It has also forayed into the power transmission sector, undertaking construction for erection of transmission towers. Apart from construction activities, the company also undertakes OMT of roads.

#### **OMT Projects**

Available information on the company indicates that the company operates primarily in the OMT space (within the tolling and OMT domain) and has been awarded one OMT project by NHAI of around 217 km of National Highway. The estimated cost for this project was around Rs 920 million.



#### **OMT Projects awarded to PNC Infratech till December 2015**

Name of the OMT Package	State	Length (Km)	Lane km*	Estimated Project Cost (Rs Million)	Total Concession Period	Balance Concession Period
O&M of Kanpur-Lucknow section of NH-25 and Lucknow Bypass stretch of NH-56A & 56B and Lucknow -Ayodhya Section stretch of NH-28 on OMT Basis	Uttar Pradesh	217	869	920	9 years	~8 years

#### Source: Company website, Company reports, Industry, CRISIL Research

\* - Lane km refers to the multiplication result of the total main carriage way length (exclusive of service and slip road) with the number of lanes of the highway section

#### Regional presence for OMT

The company, headquartered in Agra, Uttar Pradesh, has its OMT operations primarily in the same state (Uttar Pradesh).

#### Financial performance (covering all business segments of the company, not limited to Toll and OMT)

The total income increased to Rs 15,610 million in 2014-15 from Rs 11,521 million in 2013-14. Operating margins for the company improved to 13.9% in 2014-15 from 12.3% in 2013-14. Net profits for the company also increased from Rs 701 million in 2013-14 to Rs 1,004 million in 2014-15.

#### Key Financial Indicators: Consolidated (covering all business segments of the company, not limited to Toll and OMT

Parameter	Unit	2014-15	2013-14	2012-13
Revenues	Rs.Mn	15610	11521	13036
Operating Profit	Rs.Mn	2166	1419	1607
Operating Margin	%	13.9	12.3	12.3
Net profit	Rs.Mn	1004	701	791
Net margin	%	6.4	6.1	6.1

Source: Company filings / report, company website / brochure, CRISIL Research

#### Key developments

PNC Infratech Limited sold its 8.51% stake in Jaora - Nayagaon Toll Road Company Private Limited ("SPV") in the to Viva Highways Limited for Rs. 340 million in December 2015.

#### **MBL** Infrastructure

#### Background

The company started as a partnership firm under the name of "Maheshwari Brothers Limited" in 1995, which got reincorporated in year 2006 as MBL Infrastructures Limited. MBL is engaged in the construction and maintenance of roads, construction of industrial infrastructure projects and OMT of highways.



#### **OMT** Projects

Available information on the company indicates that it operates primarily in the OMT space (within the tolling and OMT domain) and has been awarded one OMT project by NHAI of around 52 km of National Highway. The estimated cost for this project was around Rs 220 million.

#### OMT Projects awarded to MBL till April 2015

Name of the OMT Package	State	Length (Km)	Lane km*	Estimated Project Cost (Rs Million)	Total Concession Period	Balance Concession Period
O&M of Kolaghat- Haldiya section of NH-41 on OMT basis	West Bengal	52	209	220	9 years	~8 years

\* - Lane km refers to the multiplication result of the total main carriage way length (exclusive of service and slip road) with the number of lanes of the highway section

Source: Company website, Company reports, Industry, CRISIL Research

#### Regional presence for OMT

The company, headquartered in Kolkata, West Bengal, has its OMT operations primarily in the same state (West Bengal).

#### Financial performance (covering all business segments of the company, not limited to Toll and OMT)

The total income of MBL Infrastructure increased from Rs 17,537 million in 2013-14 to Rs 19,485 million in 2014-15. Operating margins also improved to 11.5% in 2014-15 against 10.0% in 2013-14. Moreover, net profits for the company increased from Rs 751 million in 2013-14 to Rs 802 million in 2014-15.

#### Key Financial Indicators: Consolidated (covering all business segments of the company, not limited to Toll and OMT)

Parameter	Unit	2014-15	2013-14	2012-13
Revenues	Rs.Mn	19485	17537	13429
Operating Profit	Rs.Mn	2247	1762	1314
Operating Margin	%	11.5	10.0	9.8
Net profit	Rs.Mn	802	751	553
Net margin	%	4.1	4.3	4.1

Source: Company filings / report, company website / brochure, CRISIL Research



#### B) Key players in Tolling market

#### **Konark Infrastructure Limited**

#### Background

Konark Infrastructure Limited (KIL) was established in 1997 by Mr Mahesh Khairari, Mr Nandlal Jethani, Mr Suresh Jagiasi and Mr Mukesh Kimtani. The company primarily collects toll and octroi on behalf of various government and municipal bodies and executes EPC projects, primarily for government agencies. The company is headquartered in Maharashtra.

#### Toll projects

Some of the key tolling projects that have been undertaken by the company are:

#### **Toll projects**

Name of the project	Client	State	APC (Rs million)
Tanuku,Vempadu and KAlaparru Toll Plaza	NHAI	Andhra Pradesh	1,460
Surjapur and Dankuni Toll Plaza	NHAI	West Bengal	860
Naw abganj Toll Plaza	NHAI	Uttar Pradesh	390
Ghangari Toll Plaza	NHAI	Odisha	340
Panikoili Toll Plaza	NHAI	Odisha	330
Baretha and Choundha Toll Plaza	NHAI	Madhya Pradesh	310
Nanguneri Toll Plaza	NHAI	Tamil Nadu	230
Hattargi Toll Plaza	NHAI	Karnataka	100
Paschim Madati Toll Plaza	NHAI	West Bengal	260.2
Pundag Toll Plaza	NHAI	Jharkhand	365.3
Paschim Madati Toll Plaza	NHAI	West Bengal	220.1
Kathpur Toll Plaza	NHAI	Gujarat	314.7

Note: The aforementioned project list includes projects executed by the company in the past and under execution projects

Source: Company website, Company reports, Industry, CRISIL Research

Based on NHAI website, of about 324 tenders for NHAI toll projects (including renewals), for which financial bid results have been announced, covering 4 financial years from FY12 to FY15, the company has submitted financial bids for 15-20% of the projects. Of the financial bids made by the company, 40-45% are H1 bids.

#### Key clientele

NHAI is a key client for Konark Infrastructure Limited. KIL also undertakes projects for government/municipal agencies such as MSRDC and KDMC.



#### Regional presence for Toll

The company has a pan India presence and has submitted bids for tolling projects across India. It has bid for NHAI toll projects in the states of

- Andhra Pradesh, Karnataka, Tamil Nadu (South)
- Gujarat (West)
- West Bengal, Jharkhand (East)
- Odisha, Bihar, Madhya Pradesh (Central)
- Rajasthan, Uttar Pradesh (North)

#### Financial performance (covering all business segments of the company, not limited to Toll and OMT)

The total income improved to Rs 9,361 million in 2013-14 from Rs 7,412 million in 2012-13. However, Operating margins for the company declined to -0.7% in 2013-14 from 6.9% in 2012-13. Net profits for the company also declined from Rs 261 million in 2012-13 to Rs 8 million in 2013-14.

#### Key Financial Indicators: Consolidated (covering all business segments of the company, not limited to Toll and OMT)

Parameter	Unit	2013-14	2012-13	2011-12
Revenues	Rs.Mn	9361	7412	12316
Operating Profit	Rs.Mn	-66	515	524
Operating Margin	%	-0.7	6.9	4.3
Net profit	Rs.Mn	8	261	219
Net margin	%	0.1	3.5	1.8

Source: Company filings / report, company website / brochure, CRISIL Research

#### **Skylark Highway Solution Limited**

#### Background

Skylark Highway Solutions Limited is managing multiple toll plazas and highway stretches. Company's array of services includes toll operations, which consist of toll collection, traffic management, cash and transit, banking and liaison and PR. The company is headquartered in Gurgaon, Haryana.

#### Toll projects

Some of the key tolling projects undertaken by the company are:

#### **Toll projects**

Name of the project	Client	State	APC (Rs million)
Allonia toll plaza	NHAI	Uttar Pradesh	200
Vaghasia toll plaza	NHAI	Gujarat	120-130
Anantram toll plaza	NHAI	Uttar Pradesh	250
Sonapetya toll plaza	NHAI	West Bengal	300
Srirampur Toll Plaza	NHAI	Orissa	220
Balgudar Toll Plaza	NHAI	Bihar	37
Ait Toll Plaza	NHAI	Uttar Pradesh	_
Maithi Toll Plaza	NHAI	Bihar	228
Vantada Toll Plaza	NHAI	Gujarat	10

Note: The aforementioned project list includes projects executed by the company in the past and under execution projects)

#### Source: Company website, Company reports, Industry, CRISIL Research

Based on NHAI website, of about 324 tenders for NHAI toll projects (including renewals), for which financial bid results have been announced, covering 4 financial years from FY12 to FY15, the company has submitted financial bids for 20-25% of the projects. Of the financial bids made by the company, 20-25% are H1 bids.

#### Key clientele

NHAI is the key client for Skylark Highways Limited.

#### Regional presence for Toll

While the company is headquartered in Uttar Pradesh, it has primarily bid for / executed / is executing projects in the states of Uttar Pradesh, Bihar, Orissa, Gujarat, Maharashtra, Jharkhand, Rajasthan, West Bengal and Madhya Pradesh.

#### Financial performance (covering all business segments of the company, not limited to Toll and OMT)

The total income increased to Rs 90 million in 2013-14 from Rs 58 million in 2012-13. Operating margins for the company improved to 7.3% in 2013-14 from 3.8% in 2012-13. The company turned net profitable in 2013-14 posting a net profit of Rs 4 million as against a loss of Rs 186,000 in 2012-13.



Key Financial Indicators: Consolidated (covering all business segments of the company, not limited to Toll and OMT)

Parameter	Unit	2013-14	2012-13	2011-12
Revenues	Rs.Mn	90	58	80
Operating Profit	Rs.Mn	7	2	3
Operating Margin	%	7.3	3.8	3.7
Net profit	Rs.Mn	4	-0.186	0.017
Net margin	%	4.6	NA	0.0

Note: The aforementioned project list includes projects executed by the company in the past and under execution projects) Source: Company filings / report, company website / brochure, CRISIL Research

#### Key developments

As on FY16, Skylark is reportedly exploring dilution of some part of its equity to raise capital for future expansion.

#### Eagle Infra India Limited (OMT & Toll)

#### Background

Eagle Infra India Limited (EIIL) was set up in 1981 by the Mumbai (Maharashtra)-based Rupchandani family as a partnership firm named Eagle Construction; it was reconstituted as a limited company with its current name in 2011. The company undertakes civil construction activities such as construction of sewer lines, water treatment plants, public utility buildings, and asphalt/concrete roads in and around Maharashtra. The company is headquartered in Maharashtra.

#### Toll projects

Some of the key tolling projects that have been undertaken by the company are:

#### **Toll projects**

Client	State	APC (Rs million)
NHAI	Andhra Pradesh	110
NHAI	Karnataka	370
NHAI	Andhra Pradesh	320
NHAI	Andhra Pradesh	170
NHAI	Tamil Nadu	210
NHAI	Odisha	NA
NHAI	Uttar Pradesh	330
NHAI	Andhra Pradesh	NA
NHAI	Karnataka	347
NHAI	Uttar Pradesh	301
NHAI	Karnataka	421
NHAI	Uttar Pradesh	522
NHAI	J&K	NA
NHAI	Gujarat	250
NHAI	Andhra Pradesh	127
	NHAI NHAI NHAI NHAI NHAI NHAI NHAI NHAI	NHAIAndhra PradeshNHAIKarnatakaNHAIAndhra PradeshNHAIAndhra PradeshNHAIAndhra PradeshNHAITamil NaduNHAIOdishaNHAIUttar PradeshNHAIKarnatakaNHAIKarnatakaNHAIUttar PradeshNHAIKarnatakaNHAIUttar PradeshNHAIKarnatakaNHAIKarnatakaNHAIJ&KNHAIJ&KNHAIGujarat

NA: Not Available

Note: The aforementioned project list has been executed by the company in the past (not necessarily under execution projects)

Source: Company website, Company reports, Industry, CRISIL Research

Based on NHAI website, of about 324 tenders for NHAI toll projects (including renewals), for which financial bid results have been announced, covering 4 financial years from FY12 to FY15, the company has submitted financial bids for 35-40% of the projects. Of the financial bids made by the company, 30-35% are H1 bids.

#### OMT projects

#### **OMT projects**

Name of the OMT Package	State	Length (Km)	Lane km*	Estimated Project Cost (Rs Million)	Total Concession Period	Balance Concession Period
O&M of Trichy Bypass to Tovaramkurchi- Madurai section of NH-45B on OMT Basis	Tamil Nadu	125	499	650	9 years	~9years

\* - Lane km refers to the multiplication result of the total main carriage way length (exclusive of service and slip road) with the number of lanes of the highway section

Source: Company website, Company reports, Industry, CRISIL Research



#### Key clientele

NHAI is the key client for Eagle Infra India Limited in this line of business.

#### Regional presence for Toll and OMT

The company has bid / executed/ is executing projects primarily in Andhra Pradesh, Tamil Nadu, Karnataka, Rajasthan, Orissa, Gujarat, Jammu and Kashmir and Uttar Pradesh.

#### **Sangam India Limited**

#### Background

The company was constituted in 1984, and is a flagship company of the Sangam Group. The group is present across various businesses namely textiles, steel, infrastructure, power and energy. The company is headquartered in Bhilwara and has its corporate office in Mumbai. Sangam group has forayed into infrastructure segment through its subsidiary companies:

- Keti Sangam Infrastructure India Limited (KSIIL)
- Kalyan Sangam Infratech Ltd. (KSIL)
- PKSS Infrastructure Pvt Ltd

#### Toll projects

Name of the project	Client	State	APC (Rs million)
Chirle/Karanjade Toll Plaza (MH)	NHAI	Maharashtra	615
Jojro Ka Kheda Toll Plaza (RJ)	NHAI	Rajasthan	733
Kanw aliyas Toll Plaza (RJ)	NHAI	Rajasthan	1045
Muzaina Hetim Toll Plaza (UP)	NHAI	Uttar Pradesh	210
Khandi Obri Toll Plaza (RJ)	NHAI	Rajasthan	278

\*: Please note that project details executed by the companies are not available in the public domain.

Source: Company website, Company reports, Industry, CRISIL Research

Based on NHAI website, of about 324 tenders for NHAI toll projects (including renewals), for which financial bid results have been announced, covering 4 financial years from FY12 to FY15, the company has submitted financial bids for 0-5% of the projects. Of the financial bids made by the company, 40-45% are H1 bids.

#### Clientele

NHAI is the key client for the company in the toll collection business. It also has executed contracts for municipal bodies.

#### Regional presence for Toll

The company has bid/ executed/ is executing projects in the states of Rajasthan, Maharashtra, Gujarat and Uttar Pradesh.

#### Financial performance (covering all business segments of the company, not limited to Toll and OMT)

The total income increased to Rs 14,687 million in 2014-15 from Rs 14,326 million in 2013-14. Operating margin for the company increased to 14.2% in 2014-15 from 12.9% in 2013-14. Net profit for the company increased from Rs 405 million in 2013-14 to Rs 516 million in 2014-15.

Key Financial Indicators: Consolidated (covering all business segments of the company, not limited to Toll and OMT)

Parameter	Unit	2014-15	2013-14	2012-13
Revenues	Rs.Mn	14687	14326	14788
Operating Profit	Rs.Mn	2088	1849	2079
Operating Margin	%	14.2	12.9	14.1
Net profit	Rs.Mn	516	405	513
Net margin	%	3.5	2.8	3.5

Source: Company filings / report, company website / brochure, CRISIL Research

#### Sahakar Global Limited

#### Background

Sahakar Global Limited was incorporated in 1996 as Sahakar Agencies Pvt. Ltd and was promoted by Mr Kishore Agarwal and his family members. Subsequently, the name of the company was changed to Sahakar Global Pvt. Ltd. in June 2009 and later on it was converted into a public limited company in April 2011. SGL is engaged in the business of octroi and toll collection at specific locations on a contractual basis. Due to limited opportunity in the octroi collection business, SGL has shifted its focus from octroi collection to toll collection model. SGL has executed a number of toll collection contracts for NHAI and state road development authorities. The company is headquartered in Maharashtra.

#### Toll projects

The company was awarded its first toll project by MSRDC Limited, the IRDP Nagpur toll project in Maharashtra. Some of the key projects undertaken by the company are:



#### **Toll projects**

Client	State	APC (Rs million)
NHAI	Gujarat	120
NHAI	Gujarat	120-130
NHAI	Andhra Pradesh	239
NHAI	Rajasthan	50
NHAI	West Bengal	22
NHAI	Madhya Pradesh	13
NHAI	Bihar	NA
NHAI	Uttar Pradesh	24
NHAI	Punjab	NA
NHAI	Bihar	18
NHAI	J&K	NA
NHAI	Punjab	NA
NHAI	Rajasthan	106
NHAI	Jharkhand	63
MSRDC	Maharashtra	NA
	NHAI NHAI NHAI NHAI NHAI NHAI NHAI NHAI	NHAIGujaratNHAIGujaratNHAIAndhra PradeshNHAIRajasthanNHAIWest BengalNHAIWest BengalNHAIBiharNHAIBiharNHAIUttar PradeshNHAIBiharNHAIBiharNHAIBiharNHAIBiharNHAIBiharNHAIJ&KNHAIJ&KNHAIRajasthanNHAIRajasthanNHAIJharkhand

Note: The aforementioned project list has been executed by the company in the past (not necessarily under execution projects)

#### Source: Company website, Company reports, Industry, CRISIL Research

Based on NHAI website, of about 324 tenders for NHAI toll projects (including renewals), for which financial bid results have been announced, covering 4 financial years from FY12 to FY15, the company has submitted financial bids for 25-30% of the projects. Of the financial bids made by the company, 40-45% are H1 bids.

#### Key clientele

The company has in the past executed projects for NHAI and State Road Development Corporations (MSRDC and RIDCOR).

#### Regional presence for toll

The company has bid / is executing / executed projects in Odisha, Bihar, UP, Rajasthan, MP, Tamil Nadu, Karnataka, Punjab, Jharkhand, West Bengal and Gujarat.

#### Financial performance (covering all business segments of the company, not limited to Toll and OMT)

The total income increased to Rs 300 million in 2013-14 from Rs 207 million in 2012-13. Operating margins for the company increased to 41.2% in 2013-14 from 27.1% in 2012-13. Net profits for the company increased from Rs 37 million in 2012-13 to Rs 46 million in 2013-14.



Key Financial Indicators: Consolidated (covering all business segments of the company, not limited to Toll and OMT)

Parameter	Unit	2013-14	2012-13	2011-12
Revenues	Rs.Mn	300	207	349
Operating Profit	Rs.Mn	123	56	65
Operating Margin	%	41.2	27.1	18.5
Net profit	Rs.Mn	46	37	39
Net margin	%	15.4	17.7	11.1

Source: Company filings / report, company website / brochure, CRISIL Research

#### **Shiva Corporation (India) Limited**

#### Background

Shiva Corporation (India) Ltd (SCIL) was promoted by Mr Meghraj Singh Shekhawat and Mr Ashu Singh Bhati in 1998 as a private limited company under the name of Shiva Wines and Tolls Pvt. Ltd. (SWTPL). Previously, the company was engaged in the toll collection and wine contracts in Rajasthan (awarded on wholesale and district-wise basis). Subsequently the company diversified its presence and is currently engaged in toll collection, royalty collection and commercial/sales tax collection (related to mining activities) on contractual basis in the three states of Rajasthan, Gujarat and Madhya Pradesh. The company is headquartered in Rajasthan.

#### Toll projects

Name of the project	Client	State	APC (Rs million)
Ghangeri Toll Plaza (JH)	NHAI	Jharkhand	435.6
Jojro Ka Kheda Toll Plaza (RJ)	NHAI	Rajasthan	732.5
Narmada Bridge Toll Plaza (GJ)	NHAI	Gujarat	454.6
Semra Atikabad Toll Plaza (UP)	NHAI	Uttar Pradesh	384.9

\*: Please note that project details executed by the companies are not available in the public domain.

#### Source: Company website, Company reports, Industry, CRISIL Research

Based on NHAI website, of about 324 tenders for NHAI toll projects (including renewals), for which financial bid results have been announced, covering 4 financial years from FY12 to FY15, the company has submitted financial bids for 5-10% of the projects. Of the financial bids made by the company, 20-25% are H1 bids.

#### Regional presence for Toll

The company has bid primarily for projects in Uttar Pradesh and Bihar. It has also bid for projects in the states of Gujarat and Haryana.



#### Financial performance (covering all business segments of the company, not limited to Toll and OMT)

The total income for the company declined to Rs 2,354 million in 2013-14 from Rs 3,332 million in 2012-13. Operating margins declined significantly to 0.1% in 2013-14 from 10.1% in 2012-13. The company posted a net loss of Rs 15 million in 2013-14 as against a net profit of Rs 189 million in 2012-13.

Key Financial Indicators: Consolidated (covering all business segments of the company, not limited to Toll and OMT)

Parameter	Unit	2013-14	2012-13	2011-12
Revenues	Rs.Mn	2354	3332	2599
Operating Profit	Rs.Mn	3	337	255
Operating Margin	%	0.1	10.1	9.8
Net profit	Rs.Mn	-15	189	104
Net margin	%	NA	5.7	4.0

Source: Company filings / report, company website / brochure, CRISIL Research

#### SMS Infrastructure Limited (Toll collection and OMT)

#### Background

SMS Infrastructure Limited was incorporated in 1963 by Mr. Shaktikumar M Sancheti. The company added BOT business and toll operations to its portfolio in 1998 and 2002, respectively. The key business areas within road sector are toll collection, O & M and construction of roads. The company is headquartered in Nagpur, Maharashtra.

#### Toll projects

The following are the key projects, which were undertaken by the company in the toll collection and OMT space:

#### **Toll projects**

Name of the project	Client	State	APC (Rs million)
Toll collection at Vidyasagar setu, Kolkata	NHAI	West Bengal	300
Chittampati toll plaza	NHAI	Tamil Nadu	302
Surajbari Toll Plaza	NHAI	Gujarat	433

Source: Company website, Company reports, Industry, CRISIL Research

Note: The aforementioned project list has been executed by the company in the past (not necessarily under execution projects)

Based on NHAI website, of about 324 tenders for NHAI toll projects (including renewals), for which financial bid results have been announced, covering 4 financial years from FY12 to FY15, the company has submitted financial bids for 0-5% of the projects. Of the financial bids made by the company, 30-35% are H1 bids.



#### OMT projects

#### **OMT projects**

Name of OMT package	State	Length (Km)	Lane (Km)	Estimated project cost(Rs. Million)	total concession period
O&M of Ayodhya-Gorakhpur section of NH-28	Uttar Pradesh	118	472	710	9
O&M of Muzaffarpur-Purnia section of NH-57	Bihar	277	1,108	2,307	NA

\* - Lane km refers to the multiplication result of the total main carriage way length (exclusive of service and slip road) with the number of lanes of the highway section

#### Source: Company website, Company reports, Industry, CRISIL Research

#### Key clientele

The company has in the past executed projects for National Highways Authority of India (NHAI), Hooghly River Bridge Commissioners, PWD Rajasthan, PWD Jaipur and Raigad and HSRDC.

#### Regional presence for Toll and OMT

The company has bid / is executing / executed projects in the states of Uttar Pradesh, West Bengal, Tamil Nadu and Gujarat.

#### Financial performance (covering all business segments of the company, not limited to Toll and OMT)

The total income increased to Rs 11,541 million in 2013-14 from Rs 11,020 million in 2012-13. Operating margin for the company increased to 16.3% in 2013-14 from 15.4% in 2012-13. Net profits for the company decreased to Rs 400 million in 2013-14 from Rs 442 million in 2012-13.

Key Financial Indicators: Consolidated (covering all business segments of the company, not limited to Toll and OMT)

Parameter	Unit	2013-14	2012-13	2011-12
Total Income	Rs.Mn	11541	11020	11608
Operating Profit	Rs.Mn	1880	1694	768
Operating Margin	%	16.3	15.4	6.6
Net profit	Rs.Mn	400	442	569
Net margin	%	3.5	4.0	4.9

Source: Company filings / report, company website / brochure, CRISIL Research



#### **C)** Comparative assessment summary

#### **Toll collection**

Parameters	Eagle Infra	Konark Infrastructure	MEPIDL	Sahakar Global	Sangam India Limited	Shiva corporation	Skylark	SMS Infrastructure
Operational parameters Key Business Segments	<ul> <li>Infra (Roads- OMT and Toll collection, Urban Infra- laying of pipelines, roofing and truss w orks)</li> </ul>	<ul> <li>Infra (Roads- construction &amp; Toll collection)</li> <li>Others (Octroi Collection)</li> </ul>	- Infra (Roads- toll collection and OMT segment)	<ul> <li>Infra (Roads- toll collection)</li> <li>Others (octroi collection)</li> </ul>	- Infra (Roads- toll collection) - Textiles - Steel - Pow er	<ul> <li>Infra (Roads-toll collection)</li> <li>Others (Royalty &amp; commercial / sales tax collection, wines business etc)</li> </ul>	- Infra (Roads-O&M and Toll Collection) - Security & Urban Infra Management Solutions	<ul> <li>Infra (Roads- OMT &amp; tolling. Others- construction of dams, railw ays, electrical, multilevel parking etc.)</li> </ul>
Corporate office/HQ	Maharashtra	Maharashtra	Maharashtra	Maharashtra	HQ: Bhilw ara Corp Office: Mumbai	Rajasthan	Gurgaon, Haryana	Maharashtra
Regional presence (for Toll)	Bid/executed/ executing projects in Andhra Pradesh Uttar Pradesh Gujrat J&K Karnataka Orissa	Diversified pan India presence (bid / executed projects across states for NHAI)	Diversified pan India presence (bid / executed projects across states for NHAI)	Bid/executed/ executing projects in Odisha, Bihar Gujarat Rajasthan Madhya Pradesh Jharkhand Punjab Andhra Pradesh	Bid/executed/ executing projects in Rajasthan Uttar Pradesh Maharashtra	Bid/executed/ executing projects in Uttar Pradesh Bihar	Bid/executed / executing projects in Uttar Pradesh Bihar Madhya Pradesh Gujarat West Bengal Orissa	Bid/executed/ executing projects in Uttar Pradesh Gujarat
Clientele (Toll)	NHAI	NHAI	NHAI, State authorities and municipal corporations	NHAI and municipal corporations	NHA I, Municipal corporations	NHAI,State authorities	NHAI, BOT concessionai res	NHA I, state authorities
H1 Bids (NHAI Projects)	45	26	86	43	5	6	17	3
H1/Total Bids (%)	34	41	45	45	45	25	25	33
Total Bids (NHAI Projects)	131	64	192	95	11	24	69	9

Note: Information/ data on Total bids made and H1 bids of each of the players profiled above is based on NHAI website that covers 324 tenders for NHAI toll projects (including renewals), for which financial bid results have been announced, across 4 financial years from FY12 to FY15

Source: NHAI, Company websites, Company reports, Industry, CRISIL Research

As indicated in the above table, MEPIDL is the leading player in the business of toll collection based on the aggregate number of toll projects bid for as well as the aggregate number of H1 bids by the company between FY12 and FY15. At the next level, Eagle Infra and then Sahakar Global are other major players in the toll collection business.



#### OMT

Parameters	BVSR	DRAIPL	Eagle Infra	MBL Infra	MEPIDL	Patel Infrastructure	PATH	PNC Infratech	SMS Infra
Operational pa									
Key Business Segments	- Infra (Roads- OMT, toll collection and construction)	- Infra (Roads- OMT and construction. Others- construction of dams, canals, bridges, airports and railw ays)	<ul> <li>Infra (Roads- OMT and toll collection, Urban Infra- laying pipelines, roofing and truss w orks)</li> </ul>	- Infra (Roads- OMT and BOT and others- construction of dams, canals, airports and railw ays etc.)	- Infra (Roads- toll collection and OMT segment)	- Infra (Roads- BOT, O&M and OMT, Urban Infra- construction of pipelines, buildings, etc.)	- Infra (Roads- construction and OMT)	- Infra (Roads- construction and OMT)	<ul> <li>Infra(Roads- OMT &amp; tolling. Others- construction of dams, railw ays, electrical, multilevel parking etc.)</li> </ul>
Corporate office	Andhra Pradesh	Gujarat & Maharashtra	Maharashtra	West Bengal	Maharashtra	Gujarat	Madhya Pradesh	Uttar Pradesh	Maharashtra
Regional presence (for OMT)	Karnataka and Kerela	Uttar Pradesh, Madhya Pradesh, Punjab	Tamil Nadu	West Bengal	Tamil Nadu, Andhra Pradesh and Maharashtra	Gujarat	Rajasthan, Uttar Pradesh and Madhya Pradesh	Uttar Pradesh	Uttar Pradesh and Bihar
Key Clientele (OMT)	NHA1 and state authorities	NHAI	NHAI and state authorities	NHAI	NHAI and state authorities (eg MSRDC)	NHAI	NHAI	NHAI	NHAI and state authorities
No of OMT projects aw arded by NHAI and state authorities	2	2	1	1	5	1	5	1	2
Length of OMT projects aw arded (in km)	~50	~550	~125	~50	~550	~250	~600	~200	~400
Lane km of OMT projects*	~200	~2200	~500	~200	~2550	~1050	~2400	~900	~1600
Estimated project cost of OMT projects aw arded (in Rs million)	~450	~2600	~650	~200	~3400	~1850	~4150	~900	~3000

\* - Lane km refers to the multiplication result of the total main carriage way length (exclusive of service and slip road) with the number of lanes of the highway section

Source: Company websites, Company reports, Industry, CRISIL Research

As indicated in the above table, based on the total number of OMT projects awarded by NHAI and state authorites till 2014-15, MEPIDL and PATH are the leading players with 5 projects each. However, when length of OMT projects and estimated project cost are taken into account, DRAIPL, SMS Infrastructure and Patel Infrastructure also emerge as key players in the OMT segment along with MEPIDL and PATH.



#### D) Qualitative assessment of competitive landscape in OMT and toll market

#### **OMT Market**

The capital expenditure required for undertaking an OMT project is lower when compared to the highly capital intensive BOT / EPC projects. This provides low barriers for entry in the OMT segment for existing road players, making it a competitive business. The market is fairly fragmented with both large and small players vying for a space in the OMT segment. For instance, NHAI had received 80 applications in response to RFQ for prequalification of bidders for 21 OMT projects in 2011-12.

Of the total OMT projects that have been awarded by NHAI over 2009-10 to 2014-15, MEPIDL has bagged 5 projects. Prakash Asphaltings & Toll Highways (India) Limited (PATH) also has bagged 5 projects. Players that have been awarded 2 projects each are DRAIPL, BVSR and SMS infrastructure Ltd.

Company	No. of Projects awarded	Length of Projects (KM)	Lane (KM)*	Estimated project cost (Rs Million)
MEPIDL	5	~550	2,530	3,403
PATH	5	~595	~2380	~4150
DRAIPL	2	~550	2,187	2,590
BVSR	2	~55	217	430
SMS	2	395	1,580	3,017
Others	10	~1,556	6,222	9,463
Total	26	~3700	~15120	~23050

#### Key players in OMT business (based on projects awarded by NHAI)

\* - Lane km refers to total project length into the number of lanes of the highway section.

#### Source: Company websites, Company reports, Industry, CRISIL Research

Other key players who have bagged 1 project each are Eagle Infra, Patel Infrastructure Private Ltd and PNC Infratech, MBL Infrastructure, Atlanta Ltd. and GMR Highway Ltd.

#### **Toll Market**

The tolling market is highly fragmented in nature given the relatively lower risk levels associated with a tolling project (as against a BOT or an EPC contract).

- Under this contract, financial criteria for the bidder like minimum networth, annual turnover etc., are relatively lower when compared to BOT or OMT contract.
- Also, tolling projects do not entail any technical criteria (for NHAI projects).

Based on NHAI website, of about 324 tenders for NHAI toll projects (including renewals), for which financial bid results have been announced, covering 4 financial years from FY12 to FY15, each of the 3 players have bid for a substantial number of projects.



- MEPIDL bid for 55-60% of the projects
- Eagle Infra bid for 35-40% of the projects
- Sahakar Global bid for 25-30% of the projects

As inferred from the above points, MEPIDL is a leading player in the business of toll collection based on the total number of projects bid for and won by the company in 2011-12, 2012-13, 2013-14 and 2014-15. At the next level, Eagle Infra and Sahakar Global are other major players in the toll collection business.

Konark Infra, Sangam India, SMS Infrastructure, Skylark Securitas, Shiva Corporation etc. are some of the other companies that operate in the market.



# 7. OUTLOOK ON OMT / TOLL MARKET

#### A) Overall OMT / Toll Market

As of 2014-15, around 20,800 km of road projects have been provided under the OMT and tolling modes (around 5,600 km under OMT and 15,200 km under tolling) by NHAI and State Authorities. While NHAI accounts for around 45% of the total current market awarded on OMT and tolling basis, state authorities/ road development corporations constitute the rest 55%. There are limited instances of BOT operators reporting award of projects on OMT / tolling basis, for the NHAI projects in their purview.

#### **OMT / Toll Market from NHAI**

NHAI has contracted 2,400 km of its highway projects under OMT mode and 6,990 km under tolling mode as of December 2015. Going ahead, we expect NHAI to increase the OMT and tolling stretch by 1.75 times from the current 9,390 km to around 16,500 km by 2018-19. This will primarily emanate from a number of projects 'under implementation' and 'to be awarded' on cash and annuity basis, hence driving the demand for OMT and tolling. CRISIL Research expects an additional 3,700-3,750 km to be added on OMT basis over the next four years (i.e., during 2015-16 to 2018-19). This will result in the total stretch under OMT model increasing from 2,400 km currently to around 6,100 km by 2018-19. The national highways stretch under tolling to private contractors increased to around 6,990 km in 2014-15 from being negligible in the latter half of 2009-10. It is expected to increase at about 1.5 times over the next four years to touch 10,400 km by 2018-19.

#### For details, please refer Chapter 8.

#### OMT / Toll Market from State Highways/ RDCs for Key States

State highways of the key 10-11 states under purview of the study have invited bids for 11,400 km as of 2014-15 for OMT and tolling. While Rajasthan, Haryana, and Maharashtra have been proactive in terms of contracting state highway projects for tolling, states such as Karnataka, Bihar, and Madhya Pradesh have taken the OMT route for bidding out projects. Going ahead, we expect state road authorities to increase the OMT stretch by 1.7 times from the current 3,200 km to around 5,500 km by 2018-19. State highway sections expected to be bid for tolling projects will increase by 1.4 times to around 11,800 km by 2018-19 with Karnataka, Rajasthan and Madhya Pradesh expected to exhibit a higher growth.

#### For details, please refer Chapter 9.

#### **OMT / Toll Market from BOT operators for national highways (indirect)**

As of 2014-15, very few BOT players report contracting projects significantly to private players for toll and OMT. Instead, many of them chose to contract with small private players for conducting only operation and maintenance (O&M). However, going ahead, a number of BOT players are expected to exit from their projects given the difficult financial situation being faced by them. This would represent a high opportunity as the new project owners (typically, financial investors) can potentially opt for significantly contracting the operations to a private player,

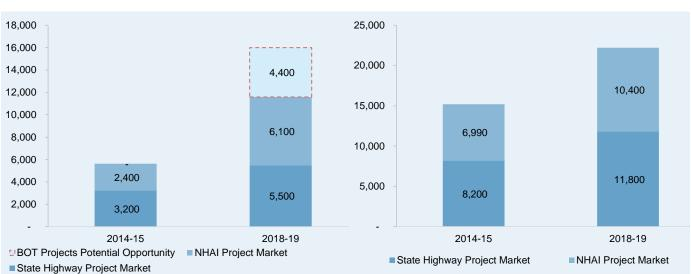
# ×.

primarily on OMT basis. Thereby we expect around 4,400 km of potential opportunity that can be contracted by BOT players on OMT basis until 2018-19.

**Outlook of Toll Market Size** 

#### For details, please refer Chapter 10.

**Outlook of OMT Market Size** 



Note: NHAI projects market and State highway projects market indicates the length (in km) which is expected to be bid till 2018-19. BOT projects potential opportunity indicates the market that can be available to OMT players if the announced and expected plans of BOT players to financially exit from their BOT project gets through.

#### Source: CRISIL Research Estimates

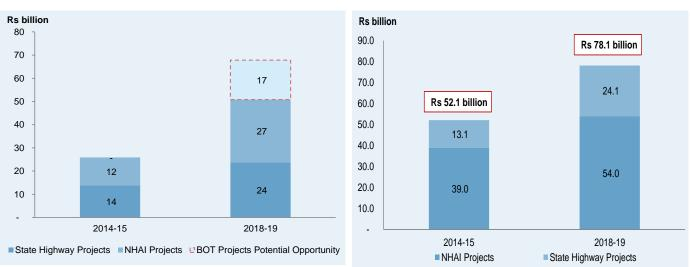
OMT market from NHAI and state highways is expected to double from the current 5,631 km to around 11,600 km by 2018-19. Also, a significant potential opportunity of about 4,400 km can emanate from BOT projects. Hence the OMT market will primarily be driven by:

- A number of BOT players exiting their current projects resulting in the new buyer to contract the projects on OMT basis.
- Rising penetration of OMT stretches in state highways, especially in the states of Karnataka, Bihar, and Madhya Pradesh.

Tolling market is expected to increase by 1.5 times from the current 15,200 km to around 22,200 km by 2018-19. The market will primarily be driven by:

- Rising penetration of tolling stretches in state highways, especially for the states of Karnataka, Rajasthan, Maharshtra and Madhya Pradesh.
- A number of stretches being awarded by NHAI on tolling basis (for new projects under implementation or to be awarded under cash basis).





**Toll Market Size** 

#### **OMT Market Size**

Note: Market in value terms has been presented in terms of estimated project cost. We have assumed the project cost to decline in 2015-16, then almost flattish growth in 2016-17 and thereafter a 5 per cent increase in project cost per year.

#### Source: CRISIL Research Estimates

In value terms, we expect value of project cost for OMT tenders bid out from NHAI and state highways to almost double from the current Rs 26 billion to Rs 51 billion by 2018-19. This is primarily driven by rising penetration of OMT in state highway stretches. Also, an additional potential opportunity of around Rs 11 billion exists for OMT players, with an increasing number of BOT projects expected to be operated and maintained on OMT basis, following the financial exit of existing players. In this scenario, the new buyers are expected to significantly outsource the operation, maintenance, and tolling operations.

Value of projects bid out for tolling is expected to increase by 1.5 times from the current Rs 52.1 billion to Rs 78.1 billion by 2018-19, primarily driven by increasing penetration levels for state highways to be contracted / bid on tolling basis. This is apart from a rising number of under implementation and yet to be awarded stretches being built on cash basis that necessitate tolling.

The aforementioned outlook is based on the following assumptions and risk factors that can impact the volume and value of projects under OMT and tolling:

- NHAI and MORTH are expected to award around 27,000-27,500 km in the forecast period (until 2018-19), with a significant portion of these stretches (50-55%) expected to be awarded on cash basis, given the current financial crunch being faced by BOT players.
- Exit policy for BOT players has been approved by the Ministry and hence, we assume around 30-40% of BOT road length to be exited by their current operators (based on interactions with leading BOT players).
- All NHAI projects to be implemented and awarded on cash / annuity basis represents a market for OMT and tolling.
- A significant revision in the policy environment/ financial situation of road players may significantly impact the mix of projects to be bid out between BOT model and cash contracts, impacting OMT and toll markets.



- A time lag of 3 years is assumed between awarding date for NHAI projects to project completion (accounting for construction time and project delays).
- Any change in future plans of individual states concerning OMT and / or tolling may result in significant shift from past trends observed in the states and may impact the outlook.
- For tolling projects awarded by state highways, we have assumed an average tolling length of 50 km per project based on a sample of road sections covered in past tenders.
- For forecasting OMT and tolling market size in value terms, we have assumed average project cost per km for OMT projects and annual potential collection for tolling projects that have further been increased at 5% annually to account for inflation.
- The outlook does not account for any sudden/ unforeseen economic/ socio-political developments that can significantly impact investment levels for the road sector.



# 8. OUTLOOK ON OMT / TOLL MARKET FROM NHAI

#### A) Review and outlook of NHDP phases relevant for toll and OMT projects

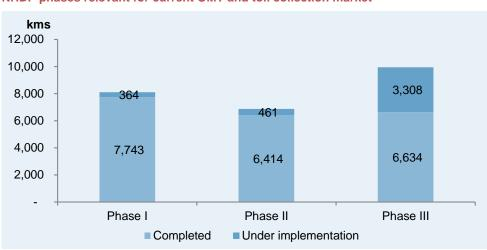
#### **Completed projects**

In the past, a large percentage of projects awarded under NHDP Phase I and Phase II have been implemented on cash contract, or EPC, basis.

- Nearly 85% of the total kms completed under Phase I (as on July 31, 2015) were implemented on cash contract basis.
- More than 78% of the total kms completed under Phase II (as on July 31, 2015) were implemented on cash contract basis.

The projects completed under cash contract (EPC) entail operation, maintenance and tolling to be awarded to private agencies either as a singular package of OMT (operation, maintenance, and tolling) or as separate packages (with tolling being awarded separately). Also, the projects built under BOT (annuity) of Phase I and Phase II require National Highways Authority of India (NHAI) to hire a private agency / contractor to handle tolling operations.

However, a significant stretch of kilometres under the Golden Quadrilateral or NHDP I are being upgraded as part of NHDP Phase V. The government aims to implement all projects under Phase V via the BOT-toll model as traffic volumes on these stretches may look attractive for private players. Moreover, the concessionaire will be allowed to collect toll on the existing four-lane highways from the date of financial closure of the project, which will result in cash inflows even before construction of the additional two-lane commences. About 26% of road length under this phase is under implementation and around 32% has been constructed (the balance 42% is yet to be awarded).

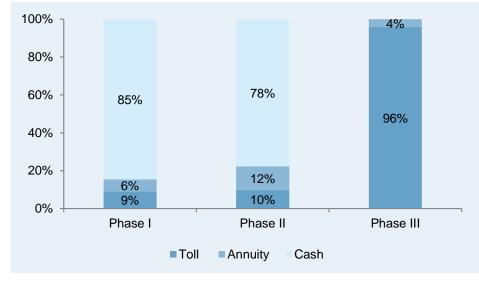


#### NHDP phases relevant for current OMT and toll collection market

Note: (i) Data as on September 30, 2015

(ii) Phase V and Phase VI are not considered as all projects in this phase are on BOT toll basis





#### Segmentation of Completed Road Projects by Type of Funding

Source: CRISIL Research Estimates

Nearly 90% of the length completed under NHDP Phase I and II (for cash and annuity projects) and around 4-5% of length completed under NHDP Phase III (for annuity projects) constitutes the current market potential for OMT and tolling projects estimated at about 12,400-12,500 km. Of this, as of 2014-15, 2,400 km have been awarded on OMT basis and around 6,990 km on toll basis (i.e., 9,390 km for OMT and toll) as per the website of NHAI (December 2015).

#### **Under implementation projects**

In 2014-15 and the first half of fiscal 2015-16, most of the projects have been increasingly awarded on cash contracts. However, of the projects currently under implementation, most of the projects are on BOT-toll, given that prior to last two years, a majority of projects were on BOT-toll basis. Hence, of the roads under implementation, a signifcant portion is estimated to be constructed under BOT-toll basis and remaining on cash contracts and BOT-annuity basis. We expect a part of the under-implementation cash contracts and BOT annuity to be the market potential for OMT and tolling projects.

#### Balance projects to be awarded

CRISIL Research expects around 27,000-27,500 km of national highway projects\* to be awarded during 2015-16 to 2018-19:

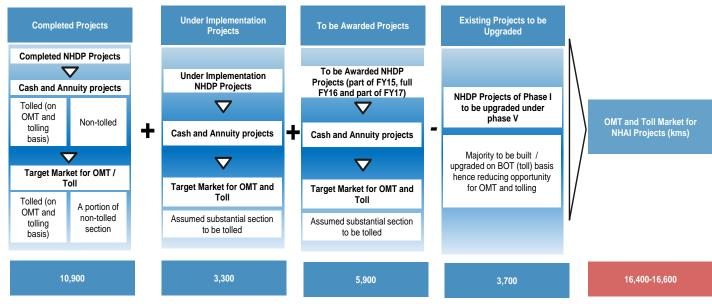
- The length to be awarded is expected to be split up equally between the former half and latter half of the forecast period (i.e. post 2015-16 to 2018-19).
- About 55% of projects will continue to be awarded on cash contracts in the near term, given the relatively low interest in BOT projects amongst developers in the current market scenario. Player interest is expected to remain high in EPC projects on account of limited upfront capital requirement and lower risk compared to BOT projects.



\*National highway projects are under the purview of both NHAI and MORTH. Of 27,000-27,500 km, we expect around 17,000-17,500 km to be awarded by NHAI.

#### B) Outlook of toll and OMT market

- Of the completed NHDP projects, we expect 10,900 km to be on OMT and toll basis. This includes 9,390 km of completed projects that have been awarded on OMT and toll to private contractors and the implementation for tolling from as yet non-tolled roads.
- Of the projects under implementation, we expect 3,300 km to be on OMT and toll basis.
- Of the projects to be awarded, we expect a portion of cash and annuity basis projects awarded in part of 2014-15, 2015-16 and part of 2016-17 to get implemented during our forecast period (i.e., until 2018-19), given the construction period and potential delays associated with the project. Accordingly, only 5,900 km of this is expected to be implemented over 2015-16 to 2018-19.
- However, stretches forming a significant part of NHDP Phase I is expected to be upgraded in NHDP Phase
  V with all these projects expected to be completed and / or implemented on BOT-toll basis given that these
  stretches have high traffic potential. Therefore, we expect around 3,700 km from Phase I to be upgraded
  under BOT-toll basis as part of Phase V.
- For projects awarded on cash and annuity basis, as additional stretches that are to be awarded or are under implementation and a portion of the non-tolled section of completed projects get tolled out, there is expected to be growth in the market for OMT and tolling players. Accordingly, this will result in a net additional stretch of 7,100 km for OMT and toll market apart from the existing market. Accordingly, the OMT and toll market is expected to increase from the current 9,390 km to around 16,400-16,600 km by 2018-19.



#### Note:

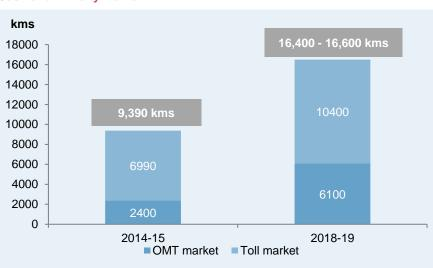
(i) Hybrid annuity projects have been included under BOT Annuity

(iii) Once the final terms and key parameters of TOT model such as scope of work, duration of the project, upfront payment conditions, etc. get finalised, the emerging market of TOT model is expected to gain some share from the forecasted market



# for OMT and/ Tolling Source: CRISIL Research

The outlook for market growth is subject to the current regulatory and PPP scenario in the background of road development targets and financial situation of private players. Any law and order related / politcal interventions as well as changes to regulatory scenario are key monitorables for the market.



#### Cash and Annuity Market

#### Note:

(i) The market size indicates the highway length to be bid.

(ii) Once the final terms and key parameters of TOT model such as scope of work, duration of the project, upfront payment conditions, etc. get finalised, the emerging market of TOT model is expected to gain share from the forecasted market for OMT and Tolling.

(iii) Tolling market includes roads of NHAI and MORTH

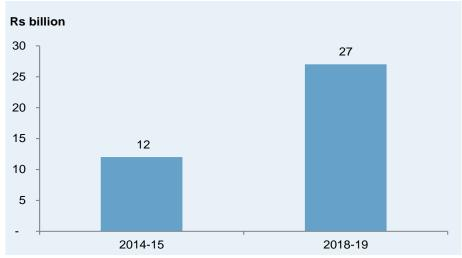
#### Source: CRISIL Research Estimates

NHAI initiated the process of awarding projects under OMT module towards the end of 2009-10 and has awarded around 2,400 km under this module till 2014-15. CRISIL Research expects an additional 3,700-3,750 km to be added on OMT basis over the next four years (i.e., during 2015-16 to 2018-19). This will result in the total stretch under OMT model increasing from 2,400 km currently to around 6,100 km by 2018-19.

In value terms, we expect the OMT market to increase 2.3 times from the current Rs 12 billion to Rs 27 billion by 2018-19. Market in value terms indicates the estimated project cost.



#### **OMT** market

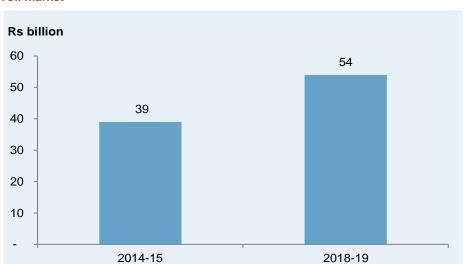


Note: Market in value terms has been presented in terms of estimated project cost. We have assumed the project cost to decline in 2015-16, then almost flattish growth in 2016-17 and thereafter a 5 per cent increase in project cost per year.

#### Source: CRISIL Research Estimates

The national highways stretch under tolling to private contractors increased to around 6,990 km in 2014-15 from being negligible in the latter half of 2009-10. It is expected to increase at about 1.5 times over the next four years to touch 10,400 km by 2018-19.

In value terms, the tolling market is expected to increase by 1.4 times to touch Rs 54 billion by 2018-19.

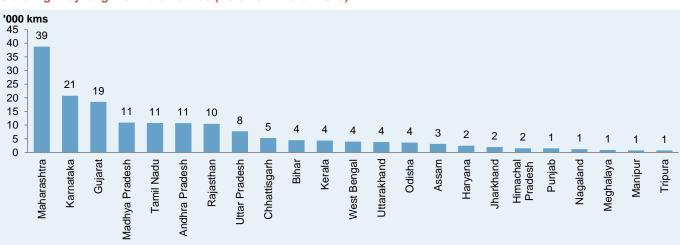


**Toll market** 

Note: Market in value terms indicates the estimated potential collection as stated in the bidding document. We have assumed the potential collection to decline in 2015-16, then almost flattish growth in 2016-17 and thereafter a 5 per cent increase in potential collection per year.

# 9. OUTLOOK ON OMT / TOLL MARKET FROM STATE HIGHWAYS

The total length of state highways in India was around 1.69 lakh km in FY13, as per Ministry of Road Transport and Highways (MORTH).



State highway length of Indian states (As on 31<sup>st</sup> March 2013)

Note: Indian states with state highways length of less than 1,000 km have not been included above. These states are – Manipur, Mizoram, Tripura, Goa, A. & N. Islands, Sikkim, D. & N. Haveli, Puducherry and Jammu & Kashmir. Source: MORTH

A majority of the Indian states with smaller state highway length (5,000 km or less) have not adopted the toll and OMT model as of date, however, some state road authorities of key Indian states have awarded or invited bids for toll / OMT projects. These states are Maharashtra, Karnataka, Rajasthan, Madhya Pradesh, Bihar, Odisha, Gujarat, Tamil Nadu and Haryana. Together these states account for around 129,000 km i.e., more than 75% of the total state highway length in India. The list of respective state authority, which have awarded / invited bids for toll and / or OMT projects in the past is provided below.



State Authority	State	OMT / Toll
MPRDC	Madhya Pradesh	OMT
BSRDC	Bihar	OMT
KRDC	Karnataka	OMT
RSRDC	Rajasthan	Toll
RIDCOR	Rajasthan	Toll
HSRDC	Haryana	Toll
OBCC	Odisha	Toll
GSRICL	Gujarat	Toll
TNRDC	Tamil Nadu	Toll
MSRDC	Maharashtra	OMT / Toll

#### List of State authorities active in undertaking OMT / Toll projects

MPRDC: Madhya Pradesh State Road Development Corporation, KRDC: Karnataka Road Development Corporation Limited. BSRDC: Bihar State Road & Bridges Development Corporation, MSRDC: Maharashtra State Road Development Corporation, RSRDC: Rajasthan State Road Development and Construction Corporation, HSRDC: Haryana State Road & Bridges Development Corporation, OBCC: Odisha Bridge & Construction Corporation Limited, GSRICL: Gujarat Road and Infrastructure Company Limited, TNRDC: Tamil nadu Road Development Company Limited and RIDCOR: Road Infrastructure Development Company of Rajasthan

#### Source: CRISIL Research

CRISIL Research assessed 10-11 key states that have witnessed relatively higher investments in state highway projects i.e. Gujarat, Tamil Nadu, Uttar Pradesh, Delhi, Madhya Pradesh, Bihar, Karnataka, Rajasthan, Haryana, Odisha, and Maharashtra.

Of these 11 states, the two states, namely Uttar Pradesh, and Delhi have not reported any focus on bidding for OMT and tolling projects for their state highways based on their current plans. Any change in their plans for considering OMT and / or tolling have not been accounted for in our outlook. Gujarat and Tamil Nadu have just initiated invitation of bids for tolling projects. Consequently we have provided below our assessment of OMT and toll collection opportunities from the aforementioned states. The assessment is based on detailed interactions with relevant state authority officials as well as analysis of the publically available information.

#### A) Outlook of OMT market opportunity from key states

In 2012-13, only Madhya Pradesh invited bids for a total length of 940 km (under 11 projects) of state highways to be operated and maintained on OMT basis. The estimated cost for these OMT projects is around Rs 3.8 billion. Further in 2013-14, Madhya Pradesh invited bids for a total length of 550 km (under 11 projects) of state highways to be operated and maintained on OMT basis. The estimated cost for these OMT projects is not available.

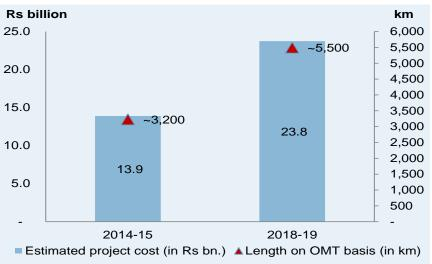
In 2013-14, Bihar and Karnataka also invited bids for around 1,300 km (under 12 projects) of state highways. The cumulative estimated cost for these projects is Rs 9 billion. Also, Maharashtra had invited bids for 1 project – Rajiv Gandhi Sea link (around 5 km) - to be operated and maintained on OMT basis. In 2014-15, MPRDC has invited bids for 434 km (9 projects). MSRDC, KRDC and BSRDC did not invite any bids during this period. In 2015-16 (till



30th November 2015), MPRDC has invited bids for 865 km (16 projects). MSRDC, KRDC and BSRDC did not invite any bids during this period.

Post discussion with the key state road development authorities, CRISIL Research estimates that bids will be invited for awarding an additional around 2,300 km of road network on OMT basis over the next four years (i.e. during 2014-15 to 2018-19). Karnataka is expected to account for around 73% of this additional length whereas Madhya Pradesh and Bihar are expected to account for around 23% and around 4%, respectively. Assuming an average length of a state authority OMT project to be 90-100 km, we expect bids for a total of 25-30 projects will be invited over the next four years (i.e. during 2014-15 to 2018-19).

This would result in the total stretch under OMT model (for which bids will be invited) to increase by 1.72 times from the current around 3,200 km to around 5,500 km by 2018-19. In terms of the market opportunity in value terms, we expect the OMT market to increase around 1.7 times from Rs 13.9 billion in 2014-15 to Rs 23.8 billion by 2018-19. Market opportunity in value terms indicates the estimated project cost. The total number of OMT projects (on bids invited basis) are expected to increase from 35 projects (in 2014-15) to 55-60 projects in 2018-19.





1. Length & market potential of OMT for 2014-15 and 2018-19 is based on the projects for which bids were / are expected to be invited by the key state authorities.

2. For calculating the estimated project cost (EPC) for a state authority project, past average EPC per km for that authority has been used.

3. Market opportunity in value terms has been presented in terms of estimated project cost as provided by the authority at the bidding stage. We have assumed a 5% increase in estimated project cost per year

4. OMT opportunity for 2018-19 includes opportunity from states of Karnataka, Madhya Pradesh and Bihar.



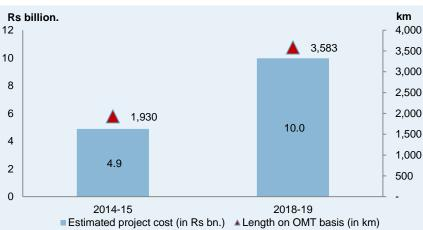
#### **Outlook for Madhya Pradesh (MPRDC)**

MPRDC (Madhya Pradesh State Road Development Agency), till April 2013, invited bids for 1,175 km of state highway stretches to be operated and maintained on OMT basis. However, around 240 km of state highway stretches were reinvited for bidding in February 2014. The estimated project cost of the 940 km, which were not reinvited for bidding was around Rs 3.8 billion as per the tender documents. The state authority, till March 2014, had successfully awarded state highway length of around 200 km (out of the total 940 km for which bids were invited) on OMT basis. Further, the state government had invited 11 projects amounting to 550 km of state highway stretches for bidding in February 2014.

In 2014-15, MPRDC invited prequalification bids for around 434 km (9 OMT projects) of state highways to be operated and maintained on OMT basis for a concession period of 9 years. Of the 9 projects invited for bidding in 2014-15, all projects, except Budhni-Rehti-Nasrullaganj-Khategaon, were repeats from the previously invited bids. In 2015-16, till 30<sup>th</sup> November 2015, MPRDC invited prequalification bids for around 865 km (16 OMT projects) of state highways to be operated and maintained on OMT basis for a concession period of 9 years. Out of the 865 km invited for bidding so far, 486 km were repeats from the previously invited bids.

CRISIL Research expects the total stretch under OMT model (for which bids will be invited) to increase from around 1,900 km currently to around 3,600 km by 2018-19.

In terms of the market opportunity in value terms, we expect the OMT market to more than double from the current Rs 4.8 billion to Rs 9.9 billion by 2018-19. Market opportunity in value terms indicates the estimated project cost.





1. Length & market potential of OMT for 2014-15 and 2018-19 is based on the projects for which bids were / are expected to be invited by the state authority.

2. For calculating the estimated project cost (EPC) for a state authority project, past average EPC per km for that authority has been used.

3. Market opportunity in value terms has been presented in terms of estimated project cost as provided by the authority at the bidding stage. We have assumed a 5% increase in estimated project cost per year



#### **Outlook for Bihar (BSRDC)**

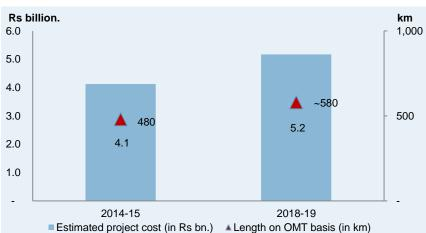
While no bids on OMT were invited by the Bihar State Road & Bridges Development Corporation (BSRDC) till 2012-13, in August 2013, it invited bids for around 480 km (under 4 OMT projects) of state highway stretches to be awarded on OMT basis. The estimated cost of these projects, as mentioned in the tender documents was around Rs 4.1 billion. These stretches were completed under BSHP-I (Bihar state highway program Phase I) in which around 820 km of state highways were planned to be developed on cash contracts basis, with the help of financial aid from ADB.

In 2014-15, however, there have been no publicly announced tenders for OMT projects and as per interactions with the state authority, private interest has also been low.

Further, the second phase of Bihar State Highway Programme (BSHP-II) is under implementation where around 350 km of state highways is expected to be developed with the help of financial aid from ADB. The expected completion date for BSHP-II is 2015-16, whereas remaining stretches under BSHP-I (around 340 km) is expected to get completed in the next 1-2 years.

CRISIL Research estimates that the total stretch under OMT model (for which bids will be invited) to increase from 480 km in 2014-15 to around 580 km by 2018-19.

In terms of the market opportunity in value terms, we expect the OMT market to be around Rs 5.2 billion by 2018-19. Market opportunity in value terms indicates the project cost.



#### **OMT Market Opportunity for Bihar**

1. Length & market potential of OMT for 2014-15 and 2018-19 is based on the projects for which bids were / are expected to be invited by the state authority.

2. For calculating the estimated project cost (EPC) for a state authority project, past average EPC per km for that authority has been used.

3. Market opportunity in value terms has been presented in terms of estimated project cost as provided by the authority at the bidding stage. We have assumed a 5% increase in estimated project cost per year

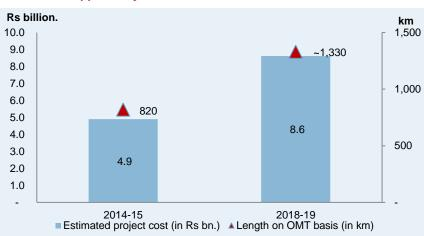


#### **Outlook for Karnataka (KRDC)**

While no bids were invited by KRDC till 2012-13, in April 2013, KRDC invited bids for around 820 km of state highway stretches to be awarded on OMT basis. The estimated cost of these projects was around Rs 4.9 billion. All of these stretches were built by the state government using its own funds and loan assistance from various funding agencies. For sustaining the service levels of all these developed corridors, it was imperative to look at tolling and operation and maintenance options on PPP basis. In 2014-15, however, there have been no publicly announced tenders for OMT projects.

CRISIL Research estimates that the total stretch under OMT model (for which bids will be invited) will increase to around 1,330 km by 2018-19 from 820 in 2014-15.

In terms of the market opportunity in value terms, we expect the OMT market to be around Rs 8.6 billion by 2018-19. Market opportunity in value terms indicates the estimated project cost.



#### **OMT Market Opportunity for Karnataka**

1. Length & market potential of OMT for 2014-15 and 2018-19 is based on the projects for which bids were / are expected to be invited by the state authority.

2. For calculating the estimated project cost (EPC) for a state authority project, past average EPC per km for that authority has been used.

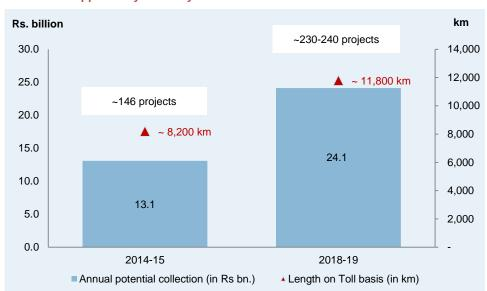
3. Market opportunity in value terms has been presented in terms of estimated project cost as provided by the authority at the bidding stage. We have assumed a 5% increase in estimated project cost per year

#### B) Outlook of Toll Market Opportunity from key states

As of 2012-13, tolling model has found acceptance in the states of Maharashtra, Haryana, Rajasthan and Odisha. Further, Karnataka invited bids for one tolling project in 2013-14. Similarly Gujarat and Tamil Nadu both invited bids for two tolling projects each in 2013-14. In 2014-15, 2 projects were invited for bids by Maharashtra. Haryana invited bids for 8 projects while Rajasthan invited bids for a total of 27 projects in 2014-15. Gujarat, Tamil Nadu and Karnataka did not invite any bids during this period.

CRISIL Research estimates that bids will be invited for an additional ~3,500 km of road network on tolling, over the next four years (i.e. during 2014-15 to 2018-19). This would result in the total stretch under tolling (for which bids will be invited) to increase 1.4 times from the current 8,200 km to around 11,800 km by 2018-19. The number of tolling projects (on bids invited basis) are expected to increase from around 146 projects in 2014-15 to 230-240 projects in 2018-19.

In terms of market opportunity in value terms, we expect the toll market to increase 1.8 times from the current Rs 13.1 billion to Rs 24.1 billion by 2018-19. Market opportunity in value terms indicates the annual potential collection.



#### Toll Market Opportunity from key states

1. Tolled length for a single toll project has been taken as 50 km wherever length could not be sourced from primary / secondary sources.

2. For calculating the annual potential collection (APC) for a state authority, past average APC per km for that authority was used.

3. For KRDC, since annual potential collection for past was not available, past average annual potential collection per km of Maharashtra and Rajasthan state authorities have been used for extrapolation of future APC.

4. We have assumed a 5% increase in annual potential collection per year

5. Total estimated toll length and APC in 2018-19 is based on the projects for which bids are expected to be invited by key state authorities.

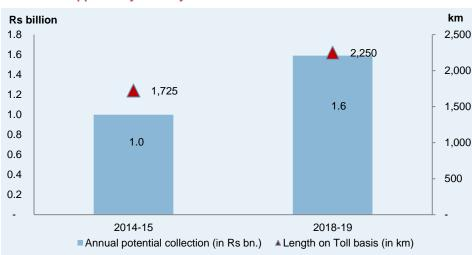


#### **Outlook for Haryana (HSRDC)**

In 2014-15, HSRDC had around 8 tolling projects for which bids are invited by the authority, for a typical duration of 1 year. This takes the total number of tolling projects invited by HSRDC during the period between 2012-13 and 2014-15, to 32 with a total length of 1,725 km.

CRISIL Research estimates (assuming an average length of 50 km per tolling project) that the total stretch under tolling (for which bids will be invited) to increase 1.3 times from the current 1,725 km to around 2,250 km by 2018-19.

In terms of the market opportunity in value terms, we expect the toll market in Haryana to increase 1.6 times from the current Rs 1 billion to Rs 1.6 billion by 2018-19. Market opportunity in value terms indicates the annual potential collection of toll.



#### Toll Market Opportunity for Haryana

1. Tolled length for a single project has been taken as 50 km as total length on tolling could not be sourced from primary / secondary sources.

2. For calculating the annual potential collection (APC) for a state authority, past average APC per km for that authority was used.

3. We have assumed a 5% increase in annual potential collection per year

4. Total estimated toll length and APC in 2018-19 is based on the projects for which bids are expected to be invited by the state authority.

Source: CRISIL Research Estimates

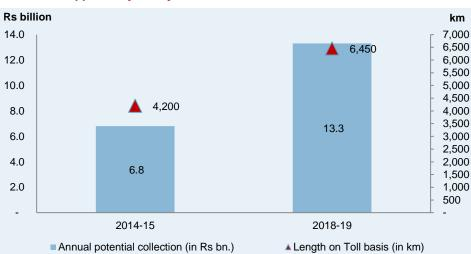
#### **Outlook for Rajasthan (RIDCOR and RSRDC)**

As of 2014-15, RIDCOR and RSRDC have around 4,200 km of state highway stretches for which bids are invited for tolling (typically for a duration of 1 or 2 years). The estimated annual potential collection, as available from RFP documents and as per discussion with authorities, is around Rs 6.8 billion.



Further RSRDC and RIDCOR are expected to invite bids for tolling of around 1700 km and around 550 km, respectively, over the next four years (i.e. during 2015-16 to 2018-19). This would result in the total stretch under tolling (for which bids will be invited) to increase 1.5 times from the current 4,200 km to around 6,450 km by 2018-19.

In terms of the market opportunity in value terms, we expect the toll market of Rajasthan (RIDCOR and RSRDC combined) to almost double from the current Rs 6.8 billion to Rs 13.3 billion by 2018-19. Market opportunity in value terms indicates the annual potential collection of toll.



#### **Toll Market Opportunity of Rajasthan**

1. For calculating the annual potential collection (APC) for a state authority, past average APC per km for that authority was used.

2. We have assumed a 5% increase in annual potential collection per year

3. Total estimated toll length and APC in 2018-19 is based on the projects for which bids are expected to be invited by the state authorities.

Source: CRISIL Research Estimates

#### RIDCOR

RIDCOR is a 50:50 joint venture between IL&FS and the Government of Rajasthan. The authority is undertaking development of around 1,600 km of state highway stretches in Rajasthan under three phases.

#### Phases wise lengths under RIDCOR

Phases	Length (in km)
Phase I	1,050
Phase II	260
Phase III	300
Total	~1,600

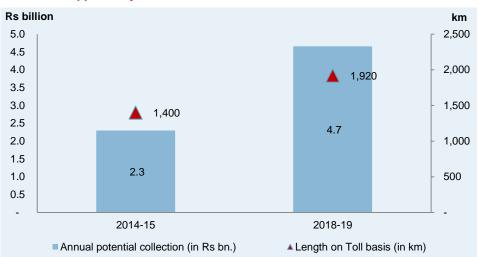
Source: Company sources, CRISIL Research Estimates



As of 2012-13, Phase I and some of the projects under Phase II were completed, amounting to around 1,140 km of state highway length. As of 2012-13, the authority has invited bids for all completed projects under these two phases for toll collection by a third party. The estimated annual potential toll collection for these projects, as shared by the authority, was Rs 1.6-1.8 billion.

CRISIL Research expects the total stretch under tolling (for which bids will be invited) to increase 1.4 times from the current 1,400 km to around 1,920 km by 2018-19.

In terms of the market opportunity in value terms, we expect the toll market by RIDCOR to double from the current Rs 2.3 billion to Rs 4.7 billion by 2018-19. Market opportunity in value terms indicates the annual potential collection of toll.



#### **Toll Market Opportunity of RIDCOR**

1. For calculating the annual potential collection (APC) for a state authority, past average APC per km for that authority was used.

2. We have assumed a 5% increase in annual potential collection per year

3. Total estimated toll length and APC in 2018-19 is based on the projects for which bids are expected to be invited by the state authority.

### Source: CRISIL Research Estimates

## RSRDC

As of March 2015, RSRDC has 2,840 km of state highway stretches (around 42 projects) for which bids were invited by the authority for tolling. The total estimated annual potential collection for these projects is around Rs 4.5 billion.

CRISIL Research estimates that the total stretch under tolling (for which bids will be invited) to increase 1.6 times from the current 2,840 km to around 4,520 km by 2018-19.



In terms of the market opportunity in value terms, we expect the toll market by RSRDC to almost double from the current Rs 4.5 billion to Rs 8.6 billion by 2018-19. Market opportunity in value terms indicates the annual potential collection of toll.





#### Toll Market Opportunity of RSRDC

1. For calculating the annual potential collection (APC) for a state authority, past average APC per km for that authority was used.

2. We have assumed a 5% increase in annual potential collection per year

3. Total estimated toll length and APC in 2018-19 is based on the projects for which bids are expected to be invited by the state authority.

#### Source: CRISIL Research Estimates

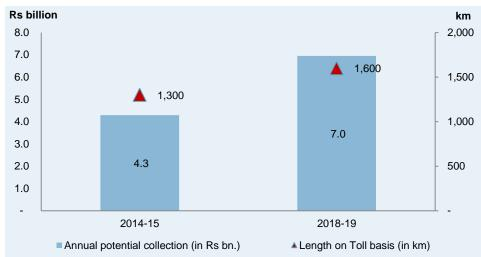
## **Outlook for Maharashtra (MSRDC)**

As of 2014-15, Maharashtra has around 24 toll projects for which bids are invited, typically for a tenure of 36 months, for tolling. Around 1,300 km of total length of state highways are being tolled in Maharashtra.

CRISIL Research expects around 6 more projects to come up in the next four years This would bring an additional length of 300 km for bidding in the next four years (assuming average length of 50 km per toll project). Consequently, the total stretch under tolling (for which bids will be invited) is expected to increase from around 1300 km currently to around 1600 km by 2018-19.

In terms of the market opportunity in value terms, we expect the toll market to increase 1.6 times from Rs 4.3 billion to around Rs 7.0 billion by 2018-19.

### **Toll Market Opportunity for Maharashtra**



1. Tolled length for a single project has been taken as 50 km as total length on tolling could not be sourced from primary / secondary sources.

2. For calculating the annual potential collection (APC) for a state authority, past average APC per km for that authority was used.

3. We have assumed a 5% increase in annual potential collection per year

4. Total estimated toll length and APC in 2018-19 is based on the projects for which bids are expected to be invited by the state authority.

Source: CRISIL Research Estimates

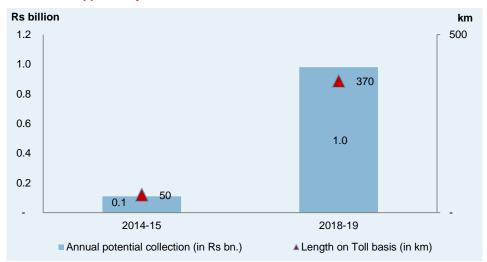
## **Outlook for Karnataka (KRDC)**

Karnataka Road Development Corporation (KRDC) has recently become active in the tolling market. The authority in May 2013, for the first time, invited bids for 1 tolling project in Bellary. The length of the project is estimated to be around around 50 km. No public tender announcment has been made, however, in 2014-15.

CRISIL Research expects the total stretch under tolling (for which bids will be invited) to increase from the current around 50 km to around 370 km by 2018-19. In terms of the market opportunity in value terms, we expect the toll market to increase to around Rs 1.0 billion by 2018-19 from around Rs 0.1 billion in 2014-15.



#### **Toll Market Opportunity for Karnataka**



1. Tolled length for a single project has been taken as 50 km as total length on tolling could not be sourced from primary / secondary sources.

2. For calculating the annual potential collection (APC) for a state authority, past average APC per km for that authority was used.

3. We have assumed a 5% increase in annual potential collection per year

4. Total estimated toll length and APC in 2018-9 is based on the projects for which bids are expected to be invited by the state authority.

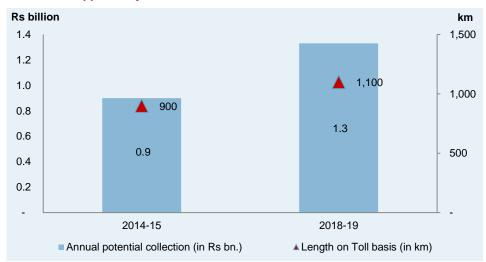
5. For KRDC, since annual potential collection for past was not available, past average annual potential collection per km of Maharashtra and Rajasthan state authorities have been used for extrapolation of future APC.

## **Outlook for Odisha (OBCC)**

As of 2012-13, Odisha Bridge and Construction Corporation invited bids for around 300 km of state highway stretches for tolling. Three toll gates of Sundargarh, Rourkela and Sambalpur accounted for a majority of the tolling length for which bids were invited. No publicly announced tender information was available for 2014-15.

CRISIL Research estimated that the total stretch under tolling (for which bids will be invited) to increase from the current around 900 km to around 1100 km by 2018-19. In terms of the market opportunity in value terms, we expect the toll market to increase from Rs 0.9 billion to around Rs 1.3 billion by 2018-19.

## Toll Market Opportunity for Odisha



1. Tolled length for a single project has been taken as 50 km as total length on tolling could not be sourced from primary / secondary sources.

2. For calculating the annual potential collection (APC) for a state authority, past average APC per km for that authority was used.

3. We have assumed a 5% increase in annual potential collection per year

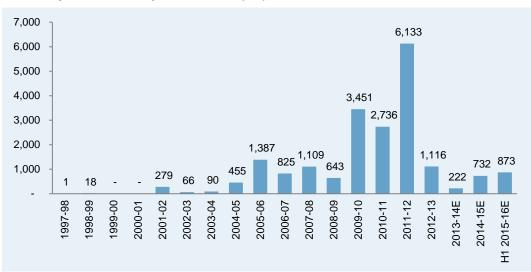
4. Total estimated toll length and APC in 2018-19 is based on the projects for which bids are expected to be invited by the state authority.



# 10. OUTLOOK ON OMT / TOLL MARKET FROM BOT OPERATORS FOR NATIONAL HIGHWAYS (INDIRECT)

# A) Drivers for indirect OMT/ Toll market from BOT (toll)

Developer interest in build-own-transfer, or BOT, road projects is dwindling, as indicated by the pace of awards under the National Highway Development Project. From 6,000 km at peak in 2011-12, project awarding by National Highways Authority of India is down to an estimated 732 km as of fiscal 2015.



NHDP Projects Awarded by NHAI on BOT (toll) basis

Note: The BOT (Toll) projects considered above are awarded by NHAI and does not include projects awarded by MORTH **Source: Industry, CRISIL Research** 

The reasons are not far to seek. Players in the segment are under severe financial stress, with pressure on profitability and gearing ratios. Gearing levels of many players are high because of sizeable BOT portfolios, company-specific investments in real estate, etc.

The following provides summary of financial situation of key publicly listed players in the BOT segment.

- HCC's financial level deteriorated as the fund requirement for BOT and real estate projects pushed up gearing to 19.7 in 2014-15 from 16.2 the previous year. This being the key factor for the company incurring losses at the net level in 2014-15.
- IVRCL's net loss margin widened to 42% in 2014-15 from 18% in 2013-14. A key factor is that gearing increased to 11.4 in 2014-15 from 4.2 in 2013-14.
- Gammon Infrastructure Projects Ltd's financial flexibility reduced substantially due to deterioration in gearing levels with increased funding requirement for BOT projects. The company raised Rs 2.6 billion through the qualified institutional placement route in 2014-15 and plans to use the funds to finance ongoing projects and repay debt partially. However, the equity raised is lesser than the company's outstanding debt.

Despite high funding requirement for BOT projects, IRB managed to marginally improve its gearing to 2.9 in 2014-15 from 3.2 in 2013-14. This was on the back of a debt repayment of its operational assets and a Rs 4.4 billion qualified institutional placement (QIP) in March 2015.

Companies	Gearing ratio			Net margin (%)		
	2012-13	2013-14	2014-15	2012-13	2013-14	2014-15
IVRCL	2.5	4.2	11.4	-6.4	-18.3	-42.0
НСС	14.0	16.2	19.7	-6.2	-3.7	-2.1
Gammon Infra Projects	4.7	5.5	7.6*	3.6	-12.3	-8.4*
IRB Infrastructure	2.7	3.2	2.9	15.0	12.3	13.6

Note: Toll rights have been considered as a part of tangible assets for the calculation of gearing ratio

\* Up to September 2014

## Source: CRISIL Research, Company Reports

High gearing limits player's financial flexibility to bag / execute more BOT projects. Therefore, many BOT players have been actively looking to sell assets to tide over the financial crunch and the impact of other external factors that have rendered toll revenue targets unattainable

## New exit policy allows for complete sale in a project

As per the new policy passed in May 2015, concessionaires for projects awarded pre and post 2009 can exit a project completely after two years of project completion. Also, developers of existing and coming projects can sell or transfer 100% stake in the special purpose vehicle (SPV) formed for the project, without having to create a new SPV. The developer's exit can, however, be effected only in consent with lenders and the NHAI.

This is in contrast to the earlier policy where developers were required to hold at least 51% equity during construction and 26% equity for up to two years after the commercial operations date. Additionally, pre-2009 concessionaires could sell only up to 74% stake in a project after two years of the commercial operations date.

## **B) Market for OMT/Toll players**

Operation & maintenance and toll collection are integral components of a BOT contract. Operation & maintenance of a road stretch is sometimes outsourced by a few BOT players. However, toll collection is typically done by the BOT player itself, with some components outsourced (technology, toll collection staff, etc). There have been very few instances where BOT players have outsourced projects to third party on operation-maintenance-transfer (OMT) or toll collection.

- In 2013, Reliance Infrastructure Limited invited tenders on minimum revenue guarantee model for its various toll plazas
- Lanco Infra has also in the past invited projects for tolling



Going ahead, we expect a number of BOT players to sell assets due to the financial crunch they are facing and the impact of external factors which have rendered toll revenue targets difficult to attain. Some contractors and developers are already exploring options for divesting stake in completed projects to release blocked capital and redeploy in new projects. Among others, IVRCL, Madhucon, Nagarjuna and Reliance Infrastructure, are either planning to or are in the process of divesting stake in operational road assets. On completion of the stake sale, this is expected to help improve their financial position over the next few years.

Companies	Comments			
IVRCL	The company has 4 ongoing BOT projects currently and 3 completed projects. The company sold 3 assets to Tata Realty and Infrastructure Ltd (TRIL) in 2013-14 and has put another 3 projects on sale in 2015-16			
Nagarjuna Construction Company	Nagarjuna Construction Company Ltd is close to raising about Rs.220 crore by selling its stake in two BOT road projects - the Western UP Tollw ay Ltd and the Bangalore Elevated Tollw ay Ltd			
Welspun Enterprises	Welspun Enterprises Ltd is said to be in advanced discussions to sell its BOT-toll 'Dew as-Bhopal Corridor 'project in Madhya Pradesh to investment manager IDFC Alternative			
Reliance Infrastructure	Reliance Infrastructure Ltd is in the process of divesting its roads business completely by selling all its 11 BOT toll road assets			
Madhucon Infra Ltd	Madhucon Infra Ltd has entered into an agreement to sell one of its BOT-toll road assets to Cube Highw ays and Infrastructure Pte Ltd of Singapore for Rs.248 crore			
	Lanco Infratech has put its divestment plans on hold by another 2 years			
Others	IL&FS Transportation Netw orks Ltd (ITNL) is looking to sell most or all of its operational annuity road projects in an effort to reduce debt before the end of this fiscal year			
	Gammon Infrastructure Projects Ltd has agreed to sell six road and three pow er projects to BIF India Holdings Pte. Ltd for about Rs.563 crore			

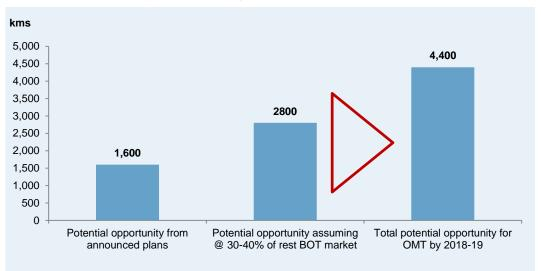
Here is an indicative list of BOT players and the projects they are planning to exit or dilute stake in:

### Source: Industry

Hence, based on the above announced plans and interactions with market participants, CRISIL Research expects around 4,400 km of BOT projects to be financially divested by their current operators over the next few years. This includes about 1,600 km to be divested, based the current announced plans of IVRCL, Nagarjuna Construction, Reliance Infrastructure, Madhucon, Welspun and Gammon Infrastructure. A further 2,800 km, amounting to 30-40% of BOT projects that are currently under operation, is expected to be divested by 2018-19, based on our interactions with key market participants.

It is understood that the new project owners would be primarily financial investors with limited project operation experience and hence higher propensity to outsource. Accordingly, CRISIL Research estimates the potential opportunity as indicated above once the announced and expected BOT projects sales / equity dilution get implemented, resulting in a potential opportunity for OMT players.

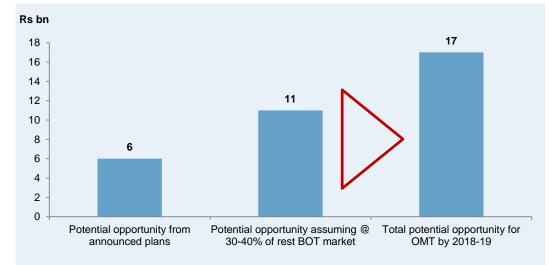




#### OMT potential opportunity in terms of length (km)



In terms of project cost, we expect a market of around **Rs 17 billion** by 2018-19.



### OMT market in value terms (Rs billion)

Note: (i)Market in value terms indicates the project cost

(ii) In the background of lower bitument prices, we have assumed the project cost to decline in 2015-16 followed by flattish growth in 2016-17 and thereafter a 5 per cent increase in project cost per year

## Source: CRISIL Research estimates

CRISIL Research expects the potential market for toll collection business from these financially divested BOT projects to be very low. This is primarily due to:

- Shorter duration of contracts (typically of around 12 months, which poses uncertainty to the owner)
- Operation & maintenance risk to be borne by the concessionaire



# **GLOSSARY OF AUTHORITY NAMES**

- NHAI : National Highways Authority of India
- HRBC: Hooghly River Bridge Commissioners
- MPRDC: Madhya Pradesh State Road Development Corporation
- KRDC: Karnataka Road Development Corporation Limited
- BSRDC: Bihar State Road & Bridges Development Corporation
- MSRDC: Maharashtra State Road Development Corporation
- RSRDC: Rajasthan State Road Development and Construction Corporation
- HSRDC: Haryana State Road & Bridges Development Corporation
- OBCC: Odisha Bridge & Construction Corporation limited
- RIDCOR: Road Infrastructure Development Company of Rajasthan



# Our Capabilities Making Markets Function Better

## **Economy and Industry Research**

- Largest team of economy and industry research analysts in India
- Coverage on 70 industries and 139 sub-sectors; provide growth forecasts, profitability analysis, emerging trends, expected investments, industry structure and regulatory frameworks
- 90% of India's commercial banks use our industry research for credit decisions
- Special coverage on key growth sectors including real estate, infrastructure, logistics, and financial services
- Inputs to India's leading corporates in market sizing, demand forecasting, and project feasibility
- Published the first India-focused report on Ultra High Net-worth Individuals
- All opinions and forecasts reviewed by a highly qualified panel with over 200 years of cumulative experience

## Funds and Fixed Income Research

- Largest and most comprehensive database on India's debt market, covering more than 15,000 securities
- Largest provider of fixed income valuations in India
- Value more than Rs.53 trillion (USD 960 billion) of Indian debt securities, comprising outstanding securities
- Sole provider of fixed income and hybrid indices to mutual funds and insurance companies; we maintain
- 12 standard indices and over 80 customised indices
- Ranking of Indian mutual fund schemes covering 70% of assets under management and Rs.4.7 trillion (USD 85 billion) by value
- Retained by India's Employees' Provident Fund Organisation, the world's largest retirement scheme covering over 60 million individuals, for selecting fund managers and monitoring their performance

# Equity and Company Research

- Largest independent equity research house in India, focusing on small and mid-cap companies; coverage exceeds 120 companies
- Released company reports on all 1,440 companies listed and traded on the National Stock Exchange; a global first for any stock exchange
- First research house to release exchange-commissioned equity research reports in India
- Assigned the first IPO grade in India

# **Our Offices**

#### Ahmedabad

706, Venus Atlantis Nr. Reliance Petrol Pump Prahladnagar, Ahmedabad, India Phone: +91 79 4024 4500 Fax: +91 79 2755 9863

#### Bengaluru

W-101, Sunrise Chambers 22, Ulsoor Road Bengaluru - 560 042, India. Phone: +91 80 2558 0899 +91 80 2559 4802 Fax: +91 80 2559 4801

#### Chennai

Thappar House 43 / 44, Montieth Road, Egmore Chennai - 600 008, India. Phone: +91 44 2854 6205/06 +91 44 2854 6093 Fax: +91 44 2854 7531

#### Hyderabad

3rd Floor, Uma Chambers Plot No. 9&10, Nagarjuna Hills (Near Punjagutta Cross Road) Hyderabad - 500 482, India Phone: +91 40 2335 8103/05 Fax: +91 40 2335 7507

#### Kolkata

'Horizon', Block 'B', 4th floor 57 Chowringhee Road Kolkata - 700 071, India. Phone: +91 33 2289 1949/50 Fax: +91 33 2283 0597

## Gurgaon

Plot No. 46 Sector 44 Opp. PF Office Gurgaon - 122 003, India Phone: +91 124 6722 000

#### Pune

1187/17, Ghole Road Shivaji Nagar Pune - 411 005, India Phone: +91 20 2553 9064/67 Fax: +91 20 4018 1930



### CRISIL Limited

CRISIL House, Central Avenue, Hiranandani Business Park, Powai, Mumbai – 400076. India Phone: +91 22 3342 3000 | Fax: +91 22 3342 8088 www.crisil.com