



Market Update Review of the European PPP Market in 2016

Headlines

- 69 PPP transactions reached financial close for an aggregate value of EUR 12 billion
- In number terms, the market increased by 41% compared to 2015
- In value terms, the market decreased by 22% compared to 2015
- The most active market was the UK (by value and number of projects)
- 10 countries closed at least one PPP project
- Transport was the largest sector in value terms, whilst the education sector recorded the highest number of projects
- Over 80% of the transactions closed were government-pay PPPs



Terms of Use of this Publication

The European PPP Expertise Centre (EPEC) is an initiative involving the European Investment Bank (EIB), the European Commission, Member States of the European Union, Candidate States and certain other States. For more information about EPEC and its membership, please visit www.eib.org/epec.

This publication has been prepared with the purpose of contributing to discussions on public-private partnerships (PPPs).

The findings, analyses, interpretations and conclusions contained in this publication do not necessarily reflect the views or policies of the EIB or any other EPEC member. No EPEC member, including the EIB, accepts any responsibility for the accuracy of the information contained in this publication or any liability for any consequences arising from its use. Reliance on the information provided in this publication is therefore at the sole risk of the user.

EPEC authorises the users of this publication to access, download, display, reproduce and print its content subject to the following conditions: (i) when using the content of this document, users should attribute the source of the material and (ii) under no circumstances should there be commercial exploitation of this document or its content.

Data Collection and Methodology

The data used in this publication are EPEC's own aggregation of information collected from a variety of sources, in particular Dealogic ProjectWare, InfraNews, Infrastructure Journal and Inspiratia, cross-checked, where appropriate, against the EIB's own project files. The list of PPP projects forming the dataset has been reviewed, where possible, by EPEC members. Project data contained in this publication may be subject to future revisions due to the late availability of information or corrections to previously reported values. The data and the findings of this publication should therefore be treated with appropriate caution.

This publication covers:

- transactions in EU-28 countries as well as Turkey and countries of the Western Balkans region (i.e. Albania, Bosnia-Herzegovina, FYROM, Kosovo, Montenegro and Serbia);
- transactions structured as design-build-finance-operate (DBFO) or design-build-finance-maintain (DBFM) or concession arrangements which feature a construction element, the provision of a public service and genuine risk sharing between the public and the private sector;
- transactions financed through 'project financing' and that reached financial close in the relevant period; and
- transactions of a value (see definition below) of at least EUR 10 million.

The project values quoted in this publication refer to the external financing requirements for projects at the time of financial close (i.e. the sum of debt and equity) and exclude public capital contributions. Readers should note that the external financing requirement of a project can be significantly different to its capital investment cost (the latter being difficult to obtain on a consistent basis).

1. OVERVIEW

 In 2016, the aggregate value of PPP transactions that reached financial close in the European market¹ totalled EUR 12 billion, a 22% decrease from 2015 (EUR 15.6 billion).

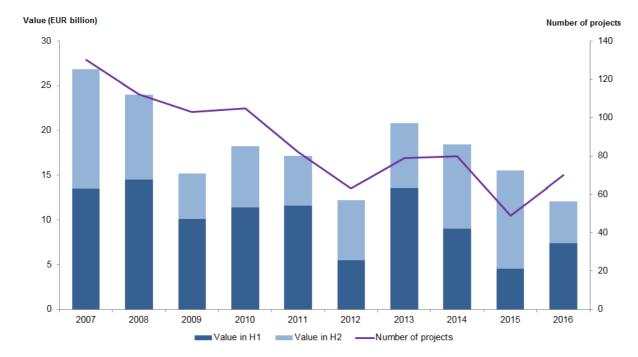


Figure 1: European PPP Market 2007-2016 by Value and Number of Projects

- 69 PPP transactions reached financial close, compared to 49 in 2015.
- The average transaction size decreased to EUR 174 million (EUR 319 million in 2015).
- Six large transactions² closed, compared to five in 2015. Their aggregate value amounted to EUR 4.7 billion, representing 42% of the total market value. The large transactions reaching financial close in 2016 were:³
 - The Military Flying Training Phase II Fixed Wing package (EUR 1.45 billion) in the UK;
 - The D4/R7 motorway (EUR 998 million) in Slovakia;
 - The Nord-Pas-de-Calais broadband network (EUR 606 million) in France;
 - The A6 Wiesloch-Rauenberg to Weinsberg motorway (EUR 600 million) in Germany;
 - The A355 motorway (EUR 560 million) in France; and

February 2017 page 1 / 8

_

Defined as EU-28, countries of the Western Balkans and Turkey.

Defined as deals of EUR 500 million or more in value.

More detail is available in Annex 1.

The A94 Pastetten-Heldenstein motorway (EUR 500 million) in Germany.

Over **80%** of the transactions closed were **government-pay PPPs** (mostly based on availability payments).⁴

2. COUNTRY BREAKDOWN

As Figure 2 shows, the United Kingdom was the largest PPP market in Europe, both in terms of value, with a total of EUR 3.8 billion (EUR 2.4 billion in 2015), and in terms of number of projects, with 28 deals closed (15 in 2015).

Total Value by Country (in EUR million)

Number of Deals by Country

United Kingdom

France
Turkey
Netherlands
Germany
Slovakia
Ireland
Italy
Austria
Lithuania

Figure 2: Country Breakdown by Value and Number of Transactions in 2016

- France was the second largest PPP market both in terms of value, with a total of EUR 2.4 billion, and in terms of number of projects, with 16 deals closed. Two large transactions (the Nord-Pas-de-Calais broadband network and the A355 motorway) accounted for almost half of the French PPP market.
- Seven countries closed at least two deals (compared to 10 countries in 2014) and 10 countries closed at least one PPP transaction (12 in 2015). Slovakia closed a PPP deal for the first time since 2009.
- Overall, as shown in Annex 2, the **United Kingdom** and **France** led the PPP market in Europe over the **past five years**.

February 2017 page 2 / 8

_

PPPs under which 'government' (whether central, regional or local) pays the private partner for the services provided.

3. SECTOR BREAKDOWN

- As shown in Figure 3, in 2016 the transport sector remained the largest in value terms with over EUR 3.7 billion worth of transactions. 11 transactions closed in the sector. 2016 represented its lowest value and number of projects in over 10 years.⁵
- Education was the most active sector in terms of number of deals with 27 projects closed and an aggregate value of EUR 1.6 billion, thus achieving its best performance since 2010.
- In the healthcare sector, whilst the number of projects that reached financial close increased to 15, the aggregate value contracted significantly to EUR 2.3 billion.
- Four projects closed in the **telecommunications** sector for an aggregate value of EUR
 1.2 billion. All four are for broadband networks in France.
- The **defence sector** recorded its first closing in three years (the UK's Military Flying Training Phase II – Fixed Wing package).
- The environment sector saw a steep increase in value terms (from EUR 374 million in 2015 to EUR 1.2 billion in 2016) as a result of a number of large waste treatment deals in the UK.

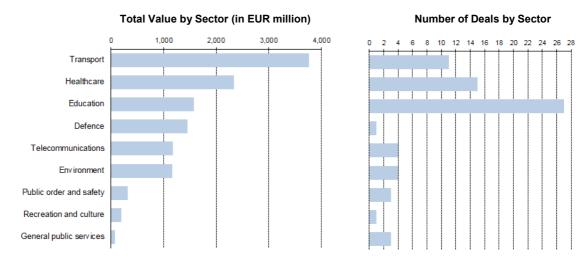


Figure 3: Sector Breakdown by Value and Number of Transactions in 2016

4. FINANCING 6

Out of the total of 69 transactions, 17 (compared to 20 in 2015) involved the provision of debt by institutional investors (e.g. insurance companies, pension funds) through a variety of financing models. Overall, institutional investors lent around EUR 1 billion (EUR 1.2 billion in 2015) to European PPPs at long maturities (on average 24 years, with a maximum of 27 years).

February 2017 page 3 / 8

-

More detail on the evolution of PPP market in the transport, healthcare and education sectors over the last five years can be found in Annex 3

As the availability and quality of data on financing terms is limited in places, the information provided in this section should be treated with caution.

- Six countries closed transactions involving institutional investors' debt: France,
 Germany, Ireland, the Netherlands, Turkey and the UK (compared to eight countries in 2015).
- The role of **the EU**, **national governments and public financial institutions** (domestic or supranational) remained significant in 2016, for example:
 - The **D4/R7** motorway was the first transaction in Slovakia benefitting from the support of the European Fund for Strategic Investments (EFSI);
 - The EIB financed eight PPPs for a lending volume of EUR 1.2 billion;⁷ and
 - A number of domestic and other international financial institutions (e.g. the European Bank for Reconstruction and Development) were involved in the financing of large PPPs (e.g. several health projects in Turkey).
- The average tenor of commercial bank senior debt⁸ increased to 24 years in 2016 (22 years in 2015). In EPEC's data sample, the longest commercial bank debt tenor was 33 years. Among these loans, 57% had a tenor exceeding 25 years (compared to 60% in 2015). Annex 4 shows that significant country differences in commercial bank loan tenors remain. The longest tenors were observed in the UK, Slovakia and the Netherlands.

5. NOTEWORTHY TRANSACTIONS

The following noteworthy PPP projects reached financial close in the second-half of 2016:9

- The Alsace, Moselle, Nord-Pas-de-Calais and Seine-et-Marne broadband network projects reached financial close in France as part of its PPP programme for high-speed internet. These schemes involve the design, building, financing, operation, maintenance and commercialisation of publicly-owned fibre broadband networks in low-density areas, not covered by commercial operators.
- The Elazig, Eskisehir, Izmir Bayrakli, Kocaeli and Konya Karatay integrated health campus projects reached financial close in Turkey as part of its health PPP programme. These schemes involve the design, building, financing and maintenance of integrated health campuses encompassing health facilities, R&D units, high technology centers, social living areas, institute of medical sciences, and broad recreation sites.
- The A6 motorway between the town of Wiesloch/Rauenberg and the Weinsberg junction (EUR 600 million) in Germany was co-financed by the EIB and qualified for EFSI support.

February 2017 page 4 / 8

Regular updates of the list of PPPs financed by the European Investment Bank are available at: www.eib.org/epec/library/index.htm

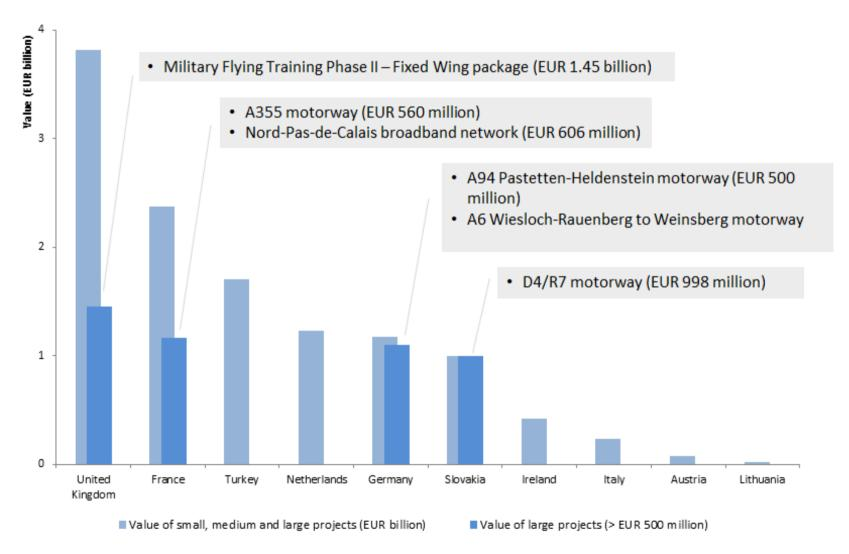
Non-weighted average calculated on projects for which the maturity data was available.

For the first half of 2016, see: www.eib.org/epec/resources/publications/epec_market_update_2016_h1_en

European PPP Expertise Centre Market Update 2016

Annex 1

Location of large projects in 2016 (EUR 500 million or more)



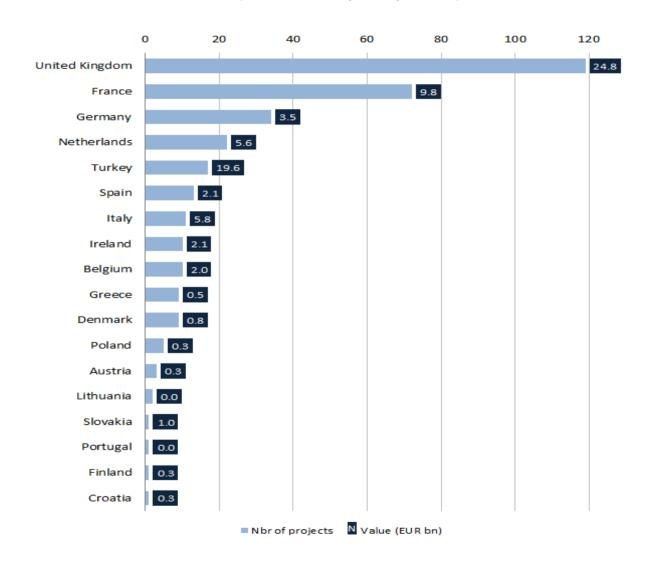
February 2017 page 5 / 8

European PPP Expertise Centre

Market Update 2016

Annex 2

The European PPP market by country over the period 2012-2016

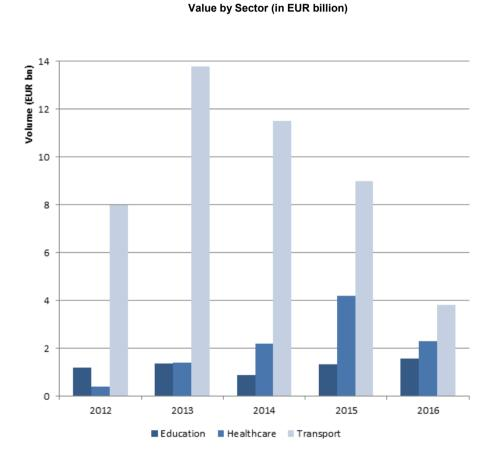


February 2017 page 6 / 8

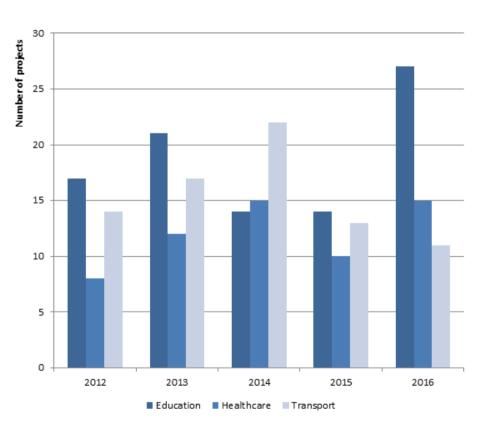
European PPP Expertise Centre Market Update 2016

Annex 3

Evolution of the main PPP sectors over the period 2012-2016



Number of Projects by Sector



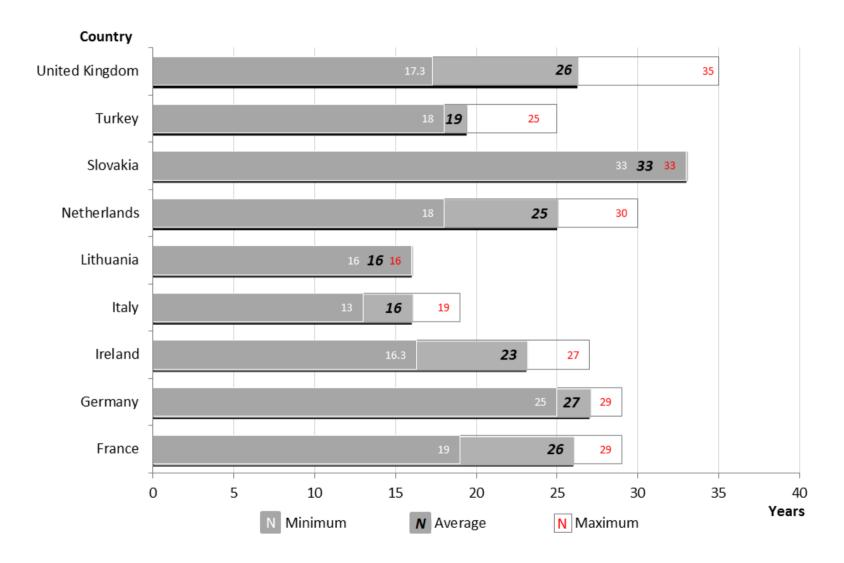
February 2017 page 7 / 8

European PPP Expertise Centre

Market Update 2016

Annex 4

Loan maturities of senior commercial bank debt by country in 2016



February 2017 page 8 / 8





EPEC Secretariat

♦ +352 4379-22022

+352 4379-65499

ø epec@eib.org

www.eib.org/epec

Information Desk

√ +352 4379-22000

+352 4379-62000

info@eib.org

European Investment Bank

98-100, boulevard Konrad Adenauer L-2950 Luxembourg

♦ +352 4379-1

+352 437704

www.eib.org